

TAXATION REVENUE Combined Fuel Tax Distribution Report






Combined Fuel Tax Distribution Report






Combined Fuel Tax Distribution Report






Combined Fuel Tax Distribution Report

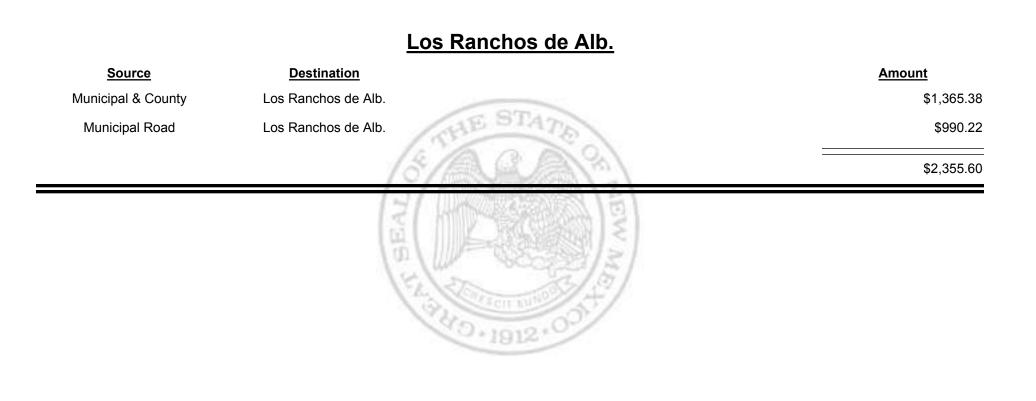


TAXATION & REVENUE Combined Fuel Tax Distribution Report






Combined Fuel Tax Distribution Report




TAXATION REVENUE Combined Fuel Tax Distribution Report



Combined Fuel Tax Distribution Report

Revenue Period: Dec-2016




NEW MEXICO

&


TAXATION

TAXATION &


Combined Fuel Tax Distribution Report



TAXATION REVENUE Combined Fuel Tax Distribution Report



Combined Fuel Tax Distribution Report






& C

TAXATION


UE

MEXICO

Combined Fuel Tax Distribution Report




TAXATION REVENUE **Combined Fuel Tax Distribution Report**



Combined Fuel Tax Distribution Report


Revenue Period: Dec-2016



TAXATION REVENUE




Combined Fuel Tax Distribution Report





Combined Fuel Tax Distribution Report



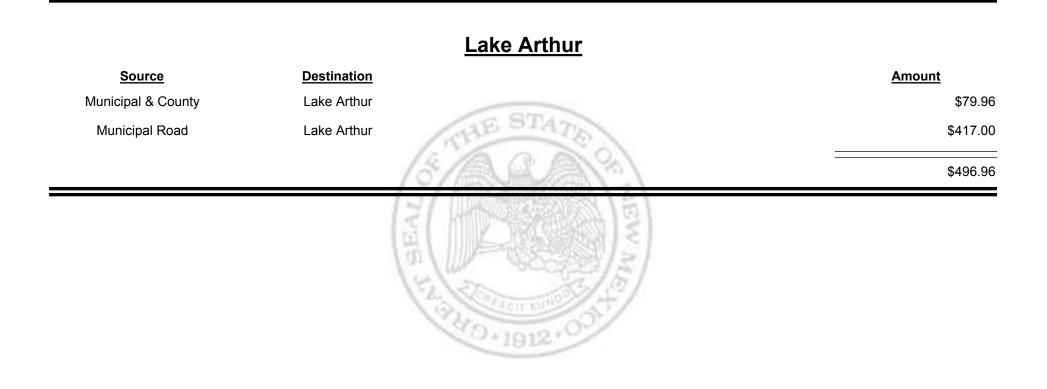
Combined Fuel Tax Distribution Report

TAXATION

&


UE

MEXICO






Combined Fuel Tax Distribution Report






Combined Fuel Tax Distribution Report



Combined Fuel Tax Distribution Report


Revenue Period: Dec-2016




TAXATION REVENUE NEW MEXICO



Combined Fuel Tax Distribution Report



TAXATION REVENUE Combined Fuel Tax Distribution Report



Combined Fuel Tax Distribution Report


TAXATION

M

&


EXICO

UE






Combined Fuel Tax Distribution Report



TAXATION REVENUE Combined Fuel Tax Distribution Report




Combined Fuel Tax Distribution Report

TAXATION


UE

MEXICO

&




TAXATION REVENUE Combined Fuel Tax Distribution Report




TAXATION &

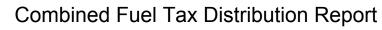
Combined Fuel Tax Distribution Report






Combined Fuel Tax Distribution Report









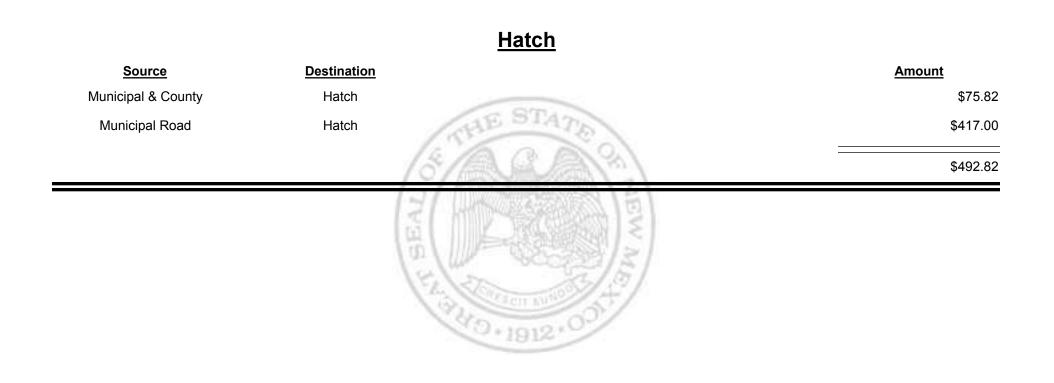
Combined Fuel Tax Distribution Report

TAXATION


&

UE

MEXICO




TAXATION REVENUE Combined Fuel Tax Distribution Report




TAXATION & UΕ EXICO

M


Combined Fuel Tax Distribution Report



TAXATION REVENUE Combined Fuel Tax Distribution Report




TAXATION REVENUE Combined Fuel Tax Distribution Report



Combined Fuel Tax Distribution Report

Revenue Period: Dec-2016



& UE EXICO M

TAXATION


Combined Fuel Tax Distribution Report

TAXATION


/ENUE

&

MEXICO



TAXATION REVENUE Combined Fuel Tax Distribution Report




Combined Fuel Tax Distribution Report

TAXATION

UE


MEXICO

&





Combined Fuel Tax Distribution Report




Combined Fuel Tax Distribution Report

TAXATION

&

UE

MEXICO




Combined Fuel Tax Distribution Report

TAXATION


&

UE

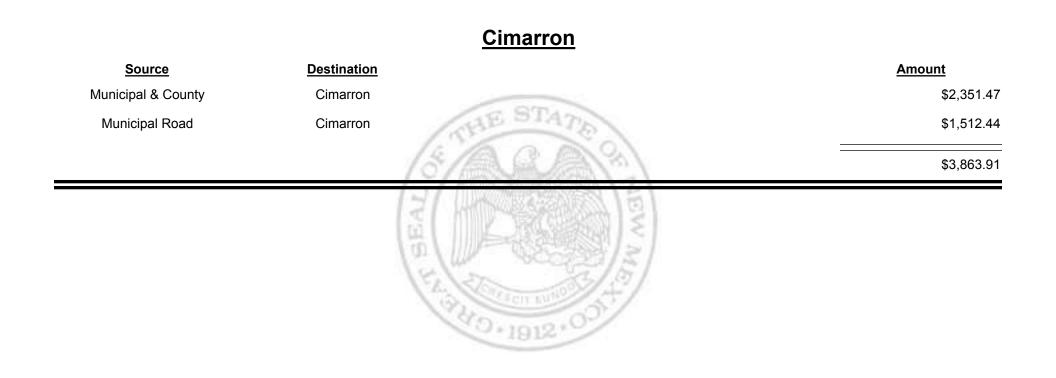
MEXICO



TAXATION REVENUE Combined Fuel Tax Distribution Report



TAXATION REVENUE Combined Fuel Tax Distribution Report



Combined Fuel Tax Distribution Report

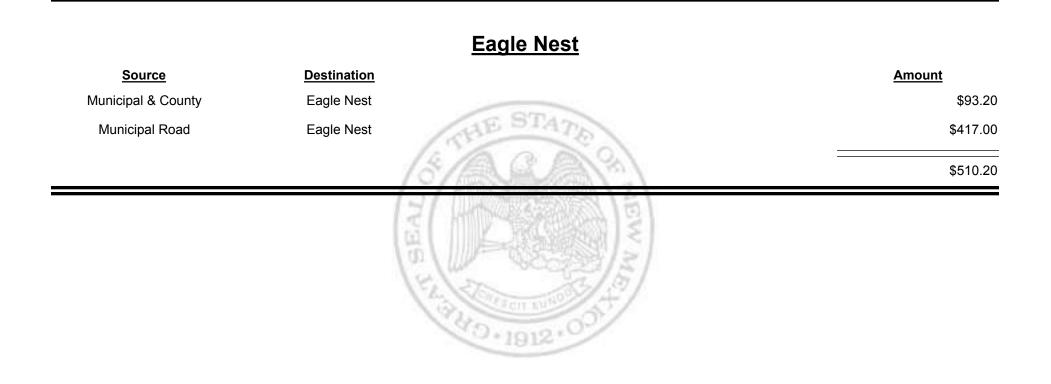
TAXATION

M

&

EXICO

UE




TAXATION REVENUE Combined Fuel Tax Distribution Report





Combined Fuel Tax Distribution Report




Combined Fuel Tax Distribution Report

TAXATION

&

UE

MEXICO



Combined Fuel Tax Distribution Report


TAXATION

M

&

EXICO

UE




Combined Fuel Tax Distribution Report

TAXATION

UE

MEXICO

&




Combined Fuel Tax Distribution Report

TAXATION

UE


MEXICO

&






Combined Fuel Tax Distribution Report




TAXATION &

Combined Fuel Tax Distribution Report



Combined Fuel Tax Distribution Report

Revenue Period: Dec-2016



TAXATION


&

UE


MEXICO



Combined Fuel Tax Distribution Report

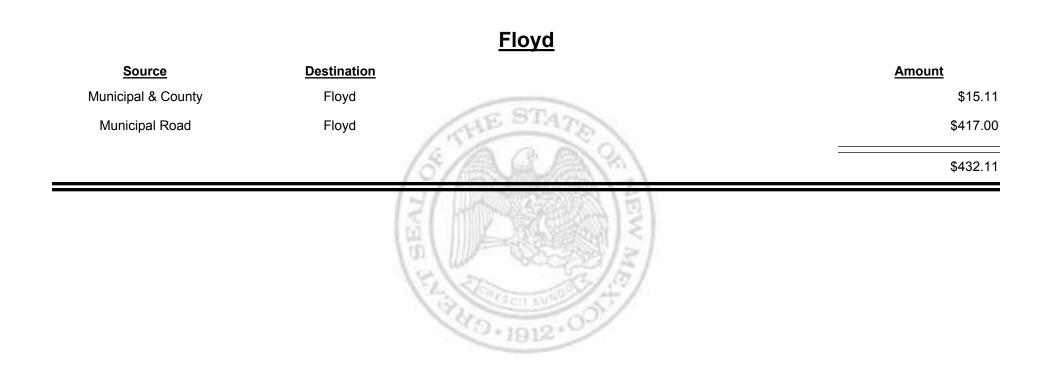


TAXATION REVENUE Combined Fuel Tax Distribution Report






Combined Fuel Tax Distribution Report





Combined Fuel Tax Distribution Report



Combined Fuel Tax Distribution Report


TAXATION

M

&


EXICO

UE






Combined Fuel Tax Distribution Report





Combined Fuel Tax Distribution Report




Combined Fuel Tax Distribution Report

TAXATION

&


UE

MEXICO






Combined Fuel Tax Distribution Report





Combined Fuel Tax Distribution Report




Combined Fuel Tax Distribution Report

TAXATION

&

UE

MEXICO






Combined Fuel Tax Distribution Report


Source	Destination	<u>Amount</u>
Municipal & County	Los Lunas	\$21,558
Municipal Road	Los Lunas	\$13,015
Los Lunas	Finance Authority	-\$3,484
	「「「「「「「「「「「「「」」」」	\$31,088
	15/5/5/	
	G. CIT MUND	

TAXATION REVENUE Combined Fuel Tax Distribution Report






Combined Fuel Tax Distribution Report





Combined Fuel Tax Distribution Report




&

TAXATION

UE


MEXICO

Combined Fuel Tax Distribution Report




TAXATION &

Combined Fuel Tax Distribution Report




TAXATION REVENUE Combined Fuel Tax Distribution Report

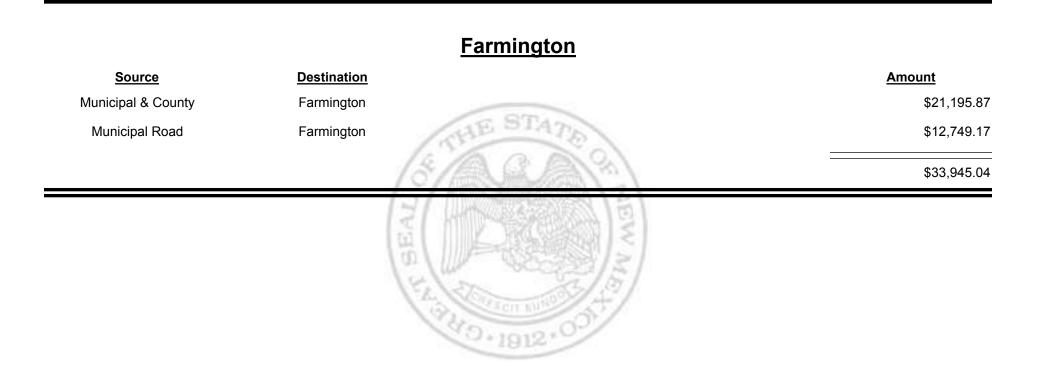




Combined Fuel Tax Distribution Report




Combined Fuel Tax Distribution Report







Combined Fuel Tax Distribution Report



Combined Fuel Tax Distribution Report


TAXATION

M

&


EXICO

UE




TAXATION &

Combined Fuel Tax Distribution Report






Combined Fuel Tax Distribution Report



TAXATION REVENUE Combined Fuel Tax Distribution Report





Combined Fuel Tax Distribution Report

Revenue Period: Dec-2016

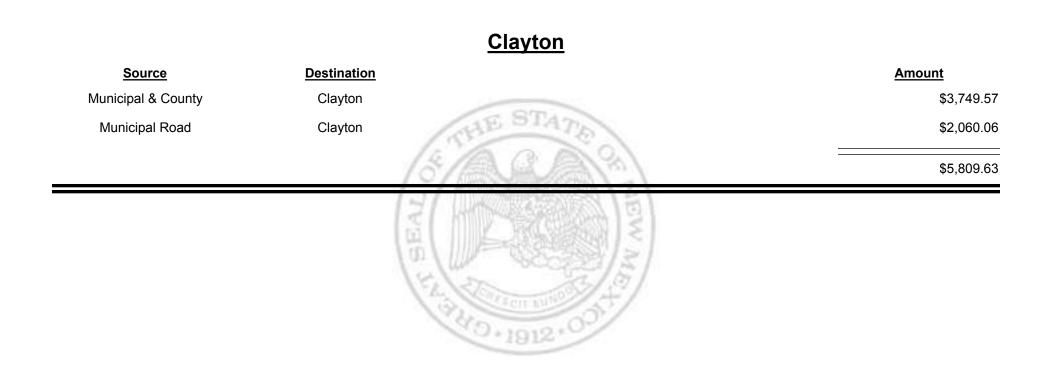
SourceDestinationMunicipal & CountyEspanola (Rio Arriba & Santa Fe)Municipal RoadEspanola (Rio Arriba & Santa Fe)Municipal RoadEspanola (Rio Arriba & Santa Fe)Support Santa Santa Fe)\$22,429.41



Combined Fuel Tax Distribution Report


<u>Source</u>	Destination	Amount
County Road	Union County	\$12,648.15
Municipal & County	Union County	\$71.64
Union County	Finance Authority	-\$6,711.00
	15/ Elizabeth and a	\$6,008.79
	HI AND I HILL OF	

TAXATION REVENUE Combined Fuel Tax Distribution Report







Combined Fuel Tax Distribution Report




TAXATION REVENUE Combined Fuel Tax Distribution Report



TAXATION REVENUE Combined Fuel Tax Distribution Report




TAXATION REVENUE Combined Fuel Tax Distribution Report




TAXATION &

Combined Fuel Tax Distribution Report



TAXATION REVENUE Combined Fuel Tax Distribution Report



&


TAXATION

M

UΕ

EXICO

Combined Fuel Tax Distribution Report




Combined Fuel Tax Distribution Report

TAXATION

&


UE

MEXICO




TAXATION &

Combined Fuel Tax Distribution Report






Combined Fuel Tax Distribution Report




TAXATION REVENUE **Combined Fuel Tax Distribution Report**





Combined Fuel Tax Distribution Report






Combined Fuel Tax Distribution Report

Revenue Period: Dec-2016

Source Destination Amount Municipal & County Truth or Consequences \$1,99,45 Municipal Road Truth or Consequences \$1,255,38 Source \$3,254,83



Combined Fuel Tax Distribution Report



Com

TAXATION

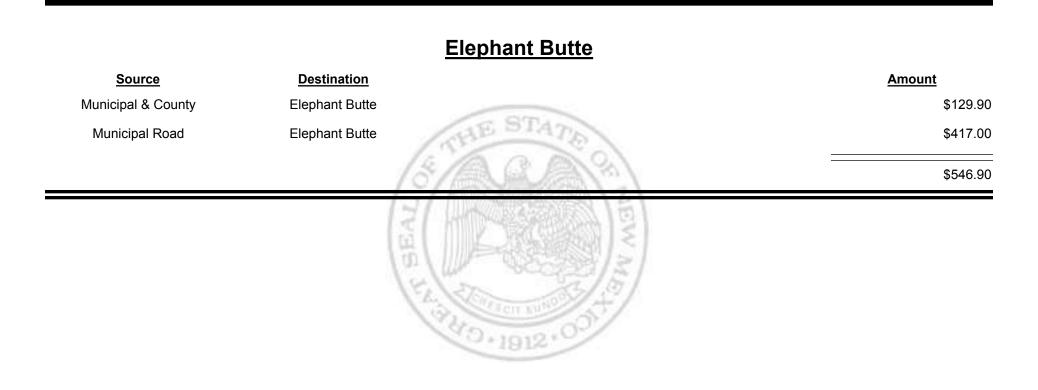
M

&

EXICO


UE

Combined Fuel Tax Distribution Report






Combined Fuel Tax Distribution Report



Combined Fuel Tax Distribution Report

Revenue Period: Dec-2016



& UΕ MEXICO

TAXATION

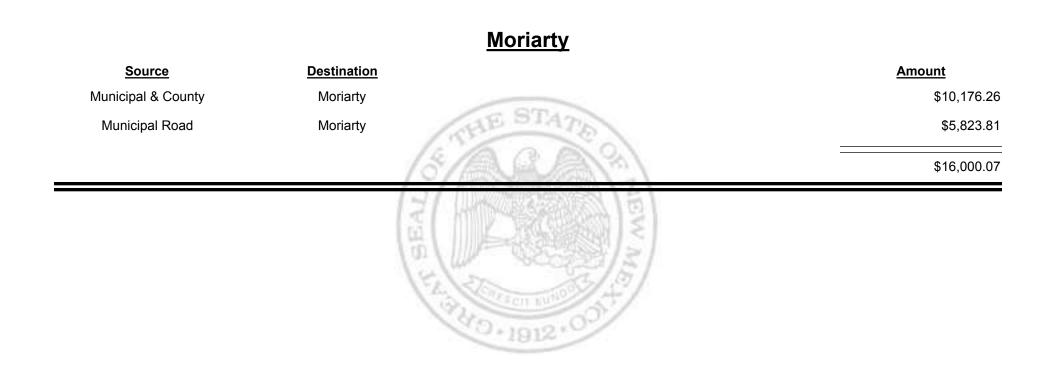
& C

TAXATION

UE

MEXICO

Combined Fuel Tax Distribution Report




Combined Fuel Tax Distribution Report

TAXATION

&


UE

MEXICO




TAXATION &


Combined Fuel Tax Distribution Report



TAXATION REVENUE Combined Fuel Tax Distribution Report



Combined Fuel Tax Distribution Report





Combined Fuel Tax Distribution Report


TAXATION

M


&

EXICO

UE




Combined Fuel Tax Distribution Report








Combined Fuel Tax Distribution Report





Combined Fuel Tax Distribution Report




Combined Fuel Tax Distribution Report

TAXATION

UE


MEXICO

&





Combined Fuel Tax Distribution Report



Combined Fuel Tax Distribution Report


TAXATION

M

&

EXICO

UΕ




&

TAXATION


VENUE

MEXICO


Combined Fuel Tax Distribution Report




TAXATION REVENUE **Combined Fuel Tax Distribution Report**



TAXATION REVENUE Combined Fuel Tax Distribution Report




TAXATION REVENUE Combined Fuel Tax Distribution Report






Combined Fuel Tax Distribution Report




TAXATION REVENUE Combined Fuel Tax Distribution Report





Combined Fuel Tax Distribution Report






Combined Fuel Tax Distribution Report

<u>Source</u>	Destination	Amount
County Road	De Baca County	\$8,257.69
Municipal & County	De Baca County	\$56.08
De Baca County	Finance Authority	-\$6,170.85
		\$2,142.92
	HI HILL HILL HILL HILL HILL HILL HILL H	




Combined Fuel Tax Distribution Report






Combined Fuel Tax Distribution Report




TAXATION REVENUE Combined Fuel Tax Distribution Report





Combined Fuel Tax Distribution Report



Combined Fuel Tax Distribution Report


TAXATION

M


&

EXICO


UΕ




TAXATION REVENUE Combined Fuel Tax Distribution Report



TAXATION REVENUE Combined Fuel Tax Distribution Report



Combined Fuel Tax Distribution Report







Combined Fuel Tax Distribution Report

Revenue Period: Dec-2016

Source Destination Amount Municipal & County Corrales (Sandoval & Bernalillo) \$448.44 Municipal Road Corrales (Sandoval & Bernalillo) \$417.00 Municipal Road Sandoval & Bernalillo) \$865.84



Combined Fuel Tax Distribution Report

Revenue Period: Dec-2016

Rio Rancho (Sandoval & Bernalillo)


<u>Source</u>	Destination	Amount	
Municipal & County	Rio Rancho (Sandoval & Bernalillo)	\$29,144.04	TE STATE
Municipal Road	Rio Rancho (Sandoval & Bernalillo)	\$20,407.16	SA Q AS
Rio Rancho (Sandoval & Bernalillo)	Finance Authority	-\$13,554.53	
	(日 (日)	\$35,996.67	
	15		FA 4924 D + 1912 + 00



Combined Fuel Tax Distribution Report


<u>Source</u>	Destination	Amount
County Road	Mora County	\$5,398.
Municipal & County	Mora County	\$1,414.
Mora County	Finance Authority	-\$4,840.
	「二個語語》で	\$1,972.

TAXATION REVENUE Combined Fuel Tax Distribution Report



Combined Fuel Tax Distribution Report

Revenue Period: Dec-2016



МЕХІСО

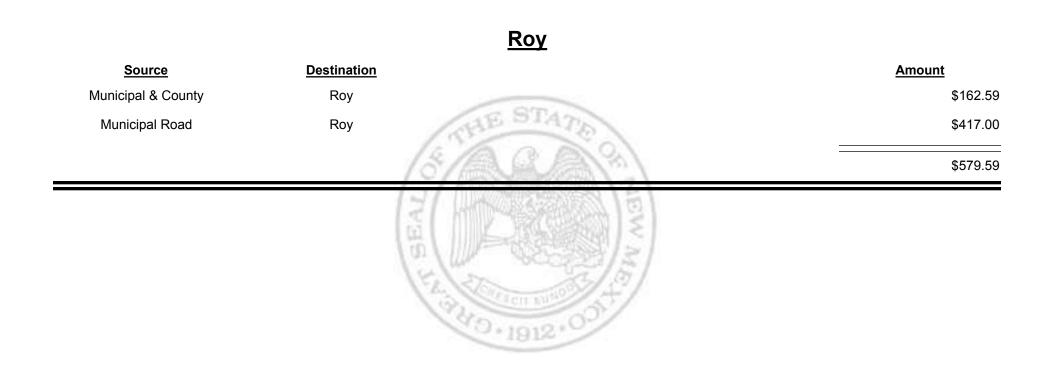
&

UΕ

TAXATION

Combined Fuel Tax Distribution Report

Revenue Period: Dec-2016



TAXATION

&

UE

MEXICO



Combined Fuel Tax Distribution Report

Revenue Period: Dec-2016

Source Destination Amount Municipal & County Mosquero (Harding & San Miguel) \$4.36 Municipal Road Mosquero (Harding & San Miguel) \$417.00 State \$421.36




Combined Fuel Tax Distribution Report

Revenue Period: Dec-2016

Los Alamos City/County


Source	Destination	Amount
County Road	Los Alamos City/County	\$4,200.39
Municipal & County	Los Alamos City/County	\$13,195.13
Municipal Road	Los Alamos City/County	\$4,296.84
	17/ H25 498	\$21,692.36
	HE LAND THE PARTY OF THE PARTY	N ME 4

TAXATION REVENUE **Combined Fuel Tax Distribution Report**



Combined Fuel Tax Distribution Report


Revenue Period: Dec-2016



TAXATION REVENUE



Combined Fuel Tax Distribution Report





Combined Fuel Tax Distribution Report

	Payments - FID	
Amount	ion	<u>Source</u>
-\$42,378.28		Payments - FID
\$429,288.97	- FID THE STATE	Cash
\$341,134.21	-FID / S A A A A A	General Fund - FID
\$0.00	- FID	Refunds - FID
-\$346,859.92	d - FID	Payments - FID
-\$377,444.61	FID BUILDER BUILDER	Payments - FID
\$3,740.37	Ez 20 33/5/	
	EZ - 1912.00	




Combined Fuel Tax Distribution Report

		eneral Fund - FID
<u>Source</u>	Destination	Amount
General Fund - FID	Payments - FID	-\$341,134.21
Payments - FID	General Fund - FID	\$346,859.92
General Fund - FID	Refunds - FID	-\$65,019.00
	(H	-\$59,293.29
	BE	A 10 - 1912 - 00



Combined Fuel Tax Distribution Report





Combined Fuel Tax Distribution Report

		Payments - FTA
Source	Destination	Amount
Payments - FTA	Cash	-\$27,870.75
Cash	Payments - FTA	\$62,323.62
General Fund - FTA	Payments - FTA	\$1,795.13
Local Government Road (SF) - FTA	Payments - FTA	\$65.09
Payments - FTA	Foreign Jurisdictions - FTA	-\$21,240.18
Payments - FTA	General Fund - FTA	-\$2,725.08
Payments - FTA	Local Government Road (SF) - FTA	-\$2,577.76
Payments - FTA	Refunds - FTA	-\$19.03
Payments - FTA	State Road (SF) - FTA	-\$32,769.75
		-\$23,018.71




Combined Fuel Tax Distribution Report

Revenue Period: Dec-2016

Source Destination Amount Payments - FTA Foreign Jurisdictions - FTA \$21,240.18 \$21,240.18 \$21,240.18



Combined Fuel Tax Distribution Report






Combined Fuel Tax Distribution Report

Revenue Period: Dec-2016


Source Destination Amount Local Government Road (SF) - FTA -\$65.09 Payments - FTA Local Government Road (SF) - FTA -\$2,577.76 Payments - FTA Local Government Road (SF) - FTA \$2,512.67

TAXATION REVENUE Combined Fuel Tax Distribution Report





Combined Fuel Tax Distribution Report





Combined Fuel Tax Distribution Report

Amount	Destination	<u>Source</u>
\$30,509.6	yments - FTJ	Cash
-\$38.8	/ernment Road (SF) - FTJ	ayments - FTJ
-\$369.1	Road (SF) - FTJ	Payments - FTJ
\$30,101.6	「ミート」の「「「「「「「「「「」」」」	
	A CONTRACT ENTROL	
	90.1912.00	




Combined Fuel Tax Distribution Report





Combined Fuel Tax Distribution Report





Combined Fuel Tax Distribution Report

