



Combined Fuel Tax Distribution Report






Combined Fuel Tax Distribution Report






Combined Fuel Tax Distribution Report






Combined Fuel Tax Distribution Report



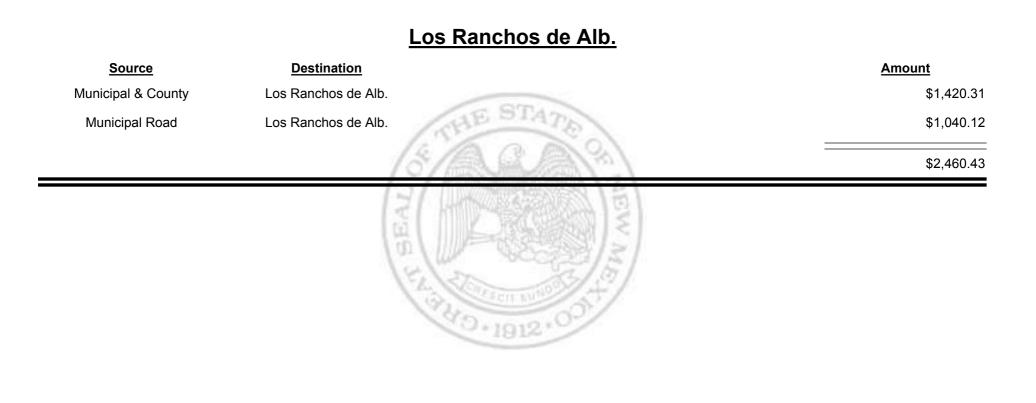


Combined Fuel Tax Distribution Report






Combined Fuel Tax Distribution Report






Combined Fuel Tax Distribution Report






Combined Fuel Tax Distribution Report






Combined Fuel Tax Distribution Report






Combined Fuel Tax Distribution Report






Combined Fuel Tax Distribution Report






Combined Fuel Tax Distribution Report






Combined Fuel Tax Distribution Report






Combined Fuel Tax Distribution Report






Combined Fuel Tax Distribution Report






Combined Fuel Tax Distribution Report






Combined Fuel Tax Distribution Report






Combined Fuel Tax Distribution Report






Combined Fuel Tax Distribution Report






Combined Fuel Tax Distribution Report






Combined Fuel Tax Distribution Report






Combined Fuel Tax Distribution Report






Combined Fuel Tax Distribution Report






Combined Fuel Tax Distribution Report






Combined Fuel Tax Distribution Report






Combined Fuel Tax Distribution Report






Combined Fuel Tax Distribution Report






Combined Fuel Tax Distribution Report






Combined Fuel Tax Distribution Report






Combined Fuel Tax Distribution Report






Combined Fuel Tax Distribution Report



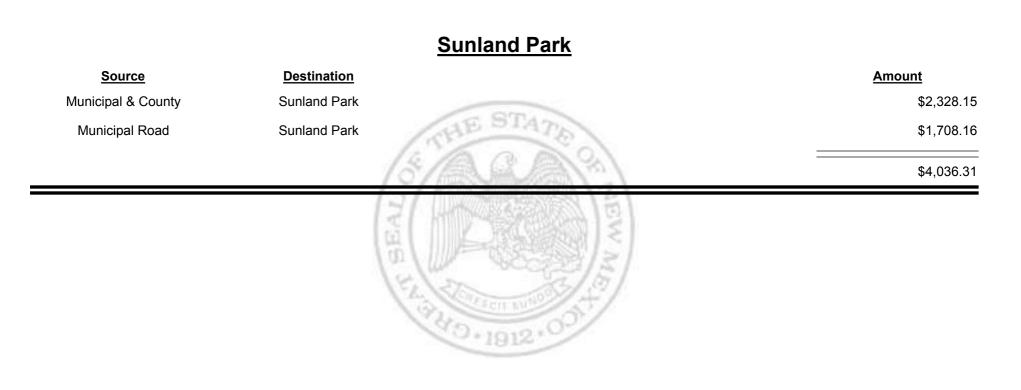


Combined Fuel Tax Distribution Report






Combined Fuel Tax Distribution Report






Combined Fuel Tax Distribution Report






Combined Fuel Tax Distribution Report






Combined Fuel Tax Distribution Report






Combined Fuel Tax Distribution Report






Combined Fuel Tax Distribution Report






Combined Fuel Tax Distribution Report






Combined Fuel Tax Distribution Report






Combined Fuel Tax Distribution Report






Combined Fuel Tax Distribution Report






Combined Fuel Tax Distribution Report






Combined Fuel Tax Distribution Report






Combined Fuel Tax Distribution Report






Combined Fuel Tax Distribution Report






Combined Fuel Tax Distribution Report






Combined Fuel Tax Distribution Report






Combined Fuel Tax Distribution Report






Combined Fuel Tax Distribution Report






Combined Fuel Tax Distribution Report






Combined Fuel Tax Distribution Report






Combined Fuel Tax Distribution Report






Combined Fuel Tax Distribution Report






Combined Fuel Tax Distribution Report



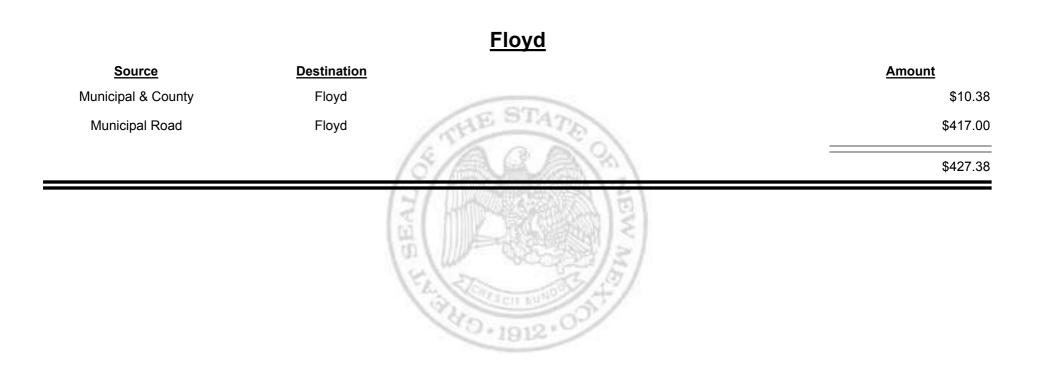


Combined Fuel Tax Distribution Report






Combined Fuel Tax Distribution Report






Combined Fuel Tax Distribution Report






Combined Fuel Tax Distribution Report






Combined Fuel Tax Distribution Report






Combined Fuel Tax Distribution Report






Combined Fuel Tax Distribution Report






Combined Fuel Tax Distribution Report






Combined Fuel Tax Distribution Report






Combined Fuel Tax Distribution Report



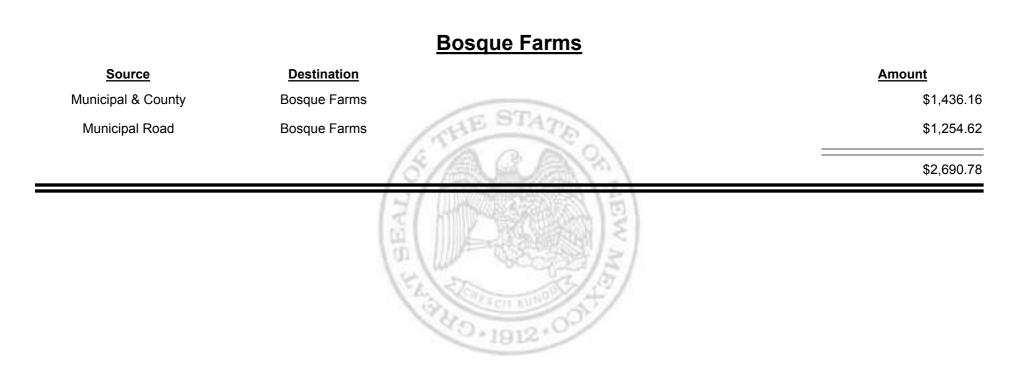


Combined Fuel Tax Distribution Report






Combined Fuel Tax Distribution Report






Combined Fuel Tax Distribution Report






Combined Fuel Tax Distribution Report






Combined Fuel Tax Distribution Report






Combined Fuel Tax Distribution Report






Combined Fuel Tax Distribution Report






Combined Fuel Tax Distribution Report






Combined Fuel Tax Distribution Report






Combined Fuel Tax Distribution Report






Combined Fuel Tax Distribution Report





Combined Fuel Tax Distribution Report






Combined Fuel Tax Distribution Report

Revenue Period: Dec-2014

SourceDestinationAmountMunicipal & CountyEspanola (Rio Arriba & Santa
Fe)\$17,013.42Municipal RoadEspanola (Rio Arriba & Santa
Fe)\$11,128.91\$28,142.33\$28,142.33

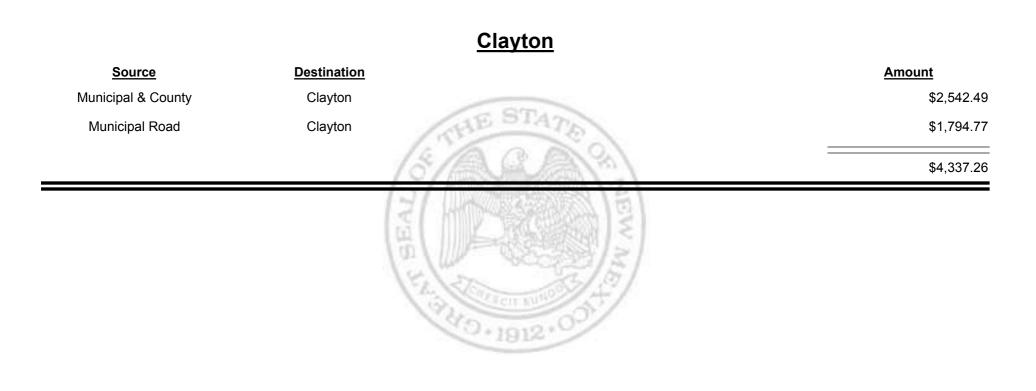


Combined Fuel Tax Distribution Report






Combined Fuel Tax Distribution Report






Combined Fuel Tax Distribution Report






Combined Fuel Tax Distribution Report






Combined Fuel Tax Distribution Report






Combined Fuel Tax Distribution Report






Combined Fuel Tax Distribution Report






Combined Fuel Tax Distribution Report






Combined Fuel Tax Distribution Report






Combined Fuel Tax Distribution Report



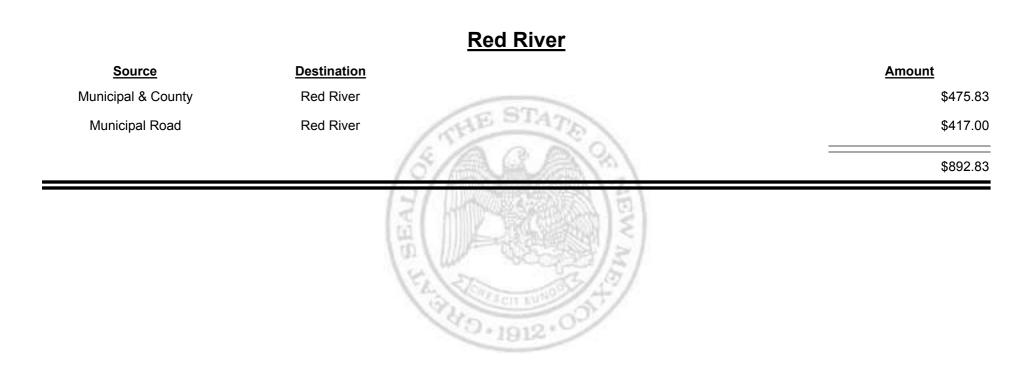


Combined Fuel Tax Distribution Report






Combined Fuel Tax Distribution Report






Combined Fuel Tax Distribution Report






Combined Fuel Tax Distribution Report






Combined Fuel Tax Distribution Report



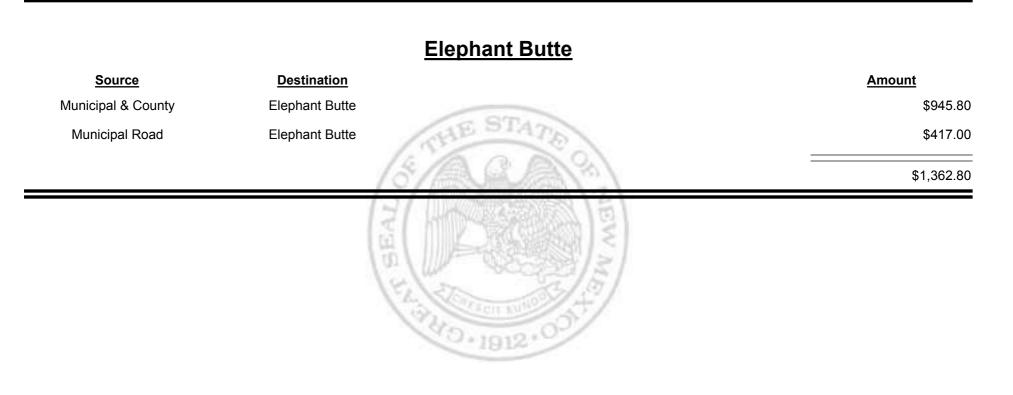


Combined Fuel Tax Distribution Report






Combined Fuel Tax Distribution Report






Combined Fuel Tax Distribution Report






Combined Fuel Tax Distribution Report






Combined Fuel Tax Distribution Report






Combined Fuel Tax Distribution Report






Combined Fuel Tax Distribution Report






Combined Fuel Tax Distribution Report






Combined Fuel Tax Distribution Report






Combined Fuel Tax Distribution Report






Combined Fuel Tax Distribution Report






Combined Fuel Tax Distribution Report






Combined Fuel Tax Distribution Report






Combined Fuel Tax Distribution Report






Combined Fuel Tax Distribution Report






Combined Fuel Tax Distribution Report






Combined Fuel Tax Distribution Report






Combined Fuel Tax Distribution Report






Combined Fuel Tax Distribution Report






Combined Fuel Tax Distribution Report






Combined Fuel Tax Distribution Report






Combined Fuel Tax Distribution Report






Combined Fuel Tax Distribution Report






Combined Fuel Tax Distribution Report






Combined Fuel Tax Distribution Report






Combined Fuel Tax Distribution Report






Combined Fuel Tax Distribution Report






Combined Fuel Tax Distribution Report






Combined Fuel Tax Distribution Report






Combined Fuel Tax Distribution Report






Combined Fuel Tax Distribution Report



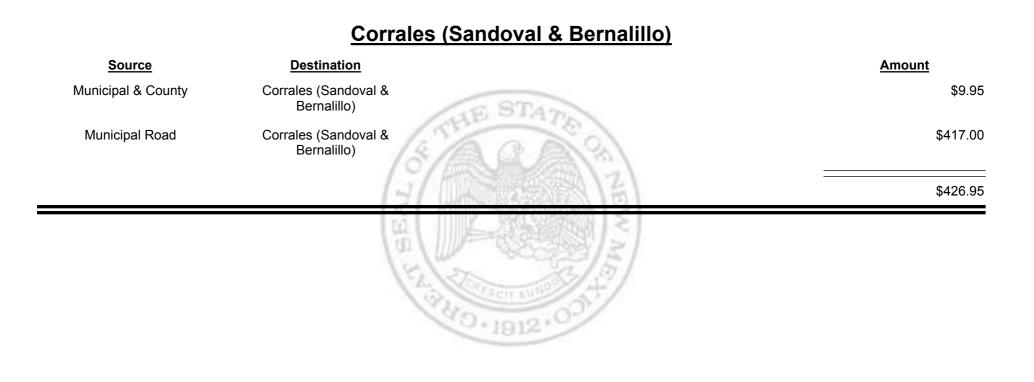


Combined Fuel Tax Distribution Report





Combined Fuel Tax Distribution Report





Combined Fuel Tax Distribution Report

Revenue Period: Dec-2014


<u> Rio Rancho (Sandoval & Bernalillo)</u>

Source	Destination	Amount
Municipal & County	Rio Rancho (Sandoval & Bernalillo)	\$27,620.04
Municipal Road	Rio Rancho (Sandoval & Bernalillo)	\$18,818.87
Rio Rancho (Sandoval & Bernalillo)	Finance Authority	-\$13,367.15
	10	\$33,071.76
	18	

2.1912·V




Combined Fuel Tax Distribution Report






Combined Fuel Tax Distribution Report






Combined Fuel Tax Distribution Report






Combined Fuel Tax Distribution Report





Combined Fuel Tax Distribution Report






Combined Fuel Tax Distribution Report

Revenue Period: Dec-2014

Los Alamos City/County Source Destination Amount County Road Los Alamos City/County \$4,936.32 HE ST **Municipal & County** Los Alamos City/County \$19,395.52 Los Alamos City/County Municipal Road \$6,558.25 \$30,890.09 0.1912·




Combined Fuel Tax Distribution Report






Combined Fuel Tax Distribution Report





Combined Fuel Tax Distribution Report





Combined Fuel Tax Distribution Report


Revenue Period: Dec-2014

Payments - FID					
<u>Source</u>	Destination	Amount			
Payments - FID	Cash	-\$4,053.00			
Cash	Payments - FID	\$724,619.02			
General Fund - FID	Payments - FID	\$186,380.63			
Refunds - FID	Payments - FID	\$1,205.00			
Payments - FID	General Fund - FID	-\$889,656.36			
Payments - FID	Refunds - FID	-\$242,724.05			
	18% 500	-\$224,228.76			
	100				

1912




Combined Fuel Tax Distribution Report





Combined Fuel Tax Distribution Report





Combined Fuel Tax Distribution Report


Revenue Period: Dec-2014

Payments - FTA					
Source	Destination	Amount			
Payments - FTA	Cash	-\$5,321.02			
Cash	Payments - FTA	\$51,370.94			
Foreign Jurisdictions - FTA	Payments - FTA	\$5,725.16			
General Fund - FTA	Payments - FTA	\$1,473.62			
Local Government Road (SF) - FTA	Payments - FTA	\$1,729.85			
State Road (SF) - FTA	Payments - FTA	\$16,533.55			
Payments - FTA	Foreign Jurisdictions - FTA	-\$22,460.22			
Payments - FTA	General Fund - FTA	-\$13,536.77			
Payments - FTA	Local Government Road (SF - FTA	-\$2,627.68			
Payments - FTA	State Road (SF) - FTA	-\$30,628.89			
		\$2,258.54			

Devenente




Combined Fuel Tax Distribution Report






Combined Fuel Tax Distribution Report






Combined Fuel Tax Distribution Report





Combined Fuel Tax Distribution Report





Combined Fuel Tax Distribution Report

Revenue Period: Dec-2014

Payments - FTJ					
Source	Destination	Amount			
Cash	Payments - FTJ	\$2,063.38			
Local Government Road (SF) - FTJ	Payments - FTJ	\$5.26			
State Road (SF) - FTJ	Payments - FTJ	\$49.94			
Payments - FTJ	Local Government Road (SF) - FTJ	-\$376.37			
Payments - FTJ	State Road (SF) - FTJ	-\$3,577.10			
	15	-\$1,834.89			

0.1912.0




Combined Fuel Tax Distribution Report





Combined Fuel Tax Distribution Report





Combined Fuel Tax Distribution Report

