

TAXATION REVENUE Combined Fuel Tax Distribution Report



**Combined Fuel Tax Distribution Report** 

Revenue Period: Nov-2016




& UE EXICO M

TAXATION




Combined Fuel Tax Distribution Report





**Combined Fuel Tax Distribution Report** 



&


TAXATION

M

UE

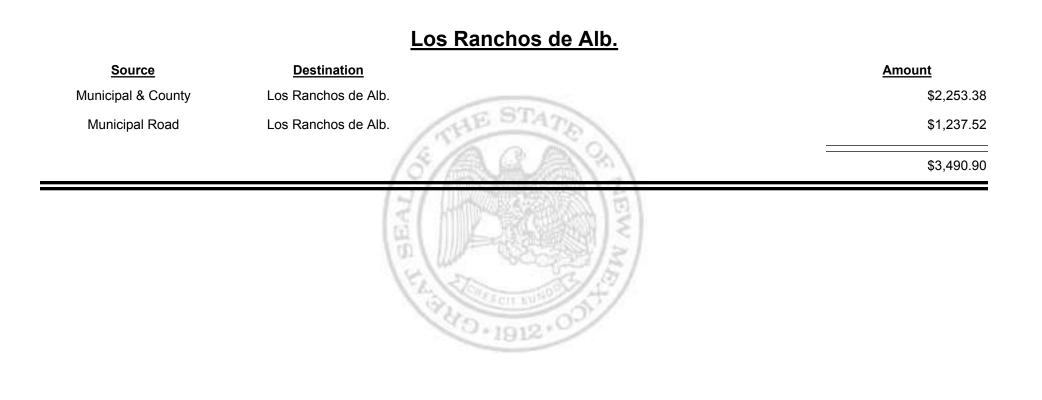
EXICO

Combined Fuel Tax Distribution Report






**Combined Fuel Tax Distribution Report** 



Combined Fuel Tax Distribution Report





Combined Fuel Tax Distribution Report


TAXATION

M

&


EXICO

UE




TAXATION &

Combined Fuel Tax Distribution Report




TAXATION &

Combined Fuel Tax Distribution Report



Combined Fuel Tax Distribution Report

Revenue Period: Nov-2016



**TAXATION** 

ENUE

&

MEXICO


Combined Fuel Tax Distribution Report

TAXATION


&

UE

MEXICO



TAXATION REVENUE **Combined Fuel Tax Distribution Report** 




Combined Fuel Tax Distribution Report

TAXATION


&

UE

MEXICO




TAXATION REVENUE Combined Fuel Tax Distribution Report





Combined Fuel Tax Distribution Report



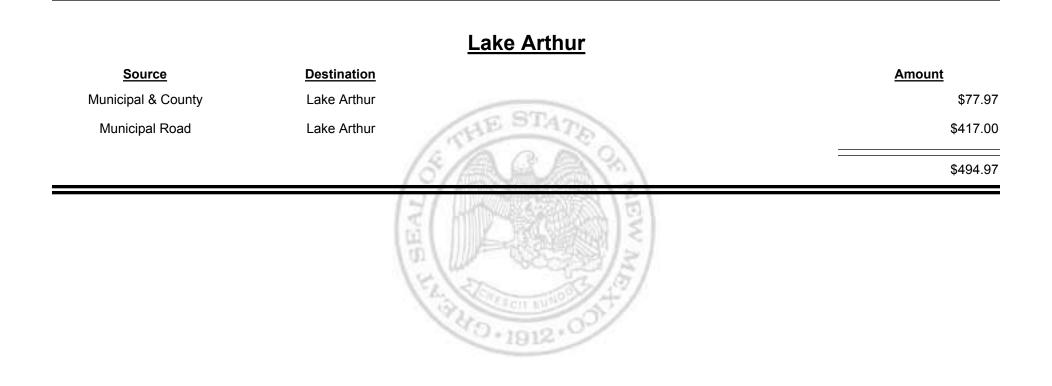
Combined Fuel Tax Distribution Report

TAXATION

&


UE

MEXICO






Combined Fuel Tax Distribution Report






Combined Fuel Tax Distribution Report



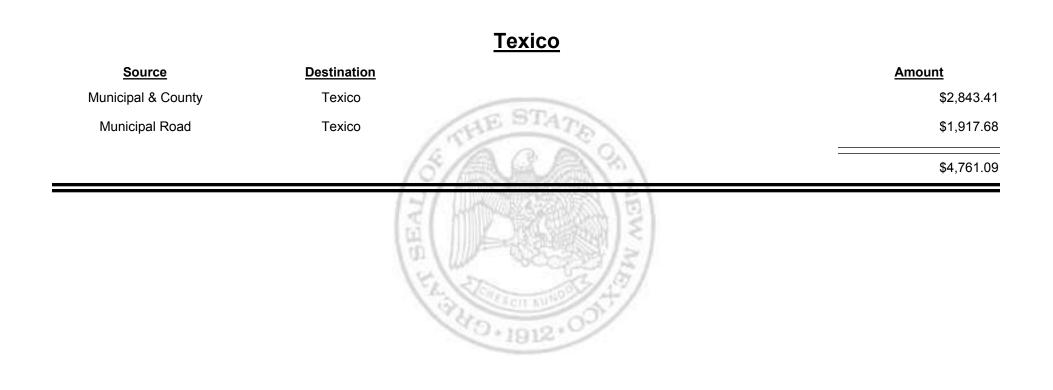
Combined Fuel Tax Distribution Report

Revenue Period: Nov-2016




TAXATION REVENUE

TAXATION REVENUE Combined Fuel Tax Distribution Report



TAXATION &

Combined Fuel Tax Distribution Report



Combined Fuel Tax Distribution Report


TAXATION

M

&


EXICO

UE






Combined Fuel Tax Distribution Report



TAXATION REVENUE Combined Fuel Tax Distribution Report




Combined Fuel Tax Distribution Report

TAXATION

UE


MEXICO

&




TAXATION &

Combined Fuel Tax Distribution Report




TAXATION &

Combined Fuel Tax Distribution Report






**Combined Fuel Tax Distribution Report** 



Combined Fuel Tax Distribution Report





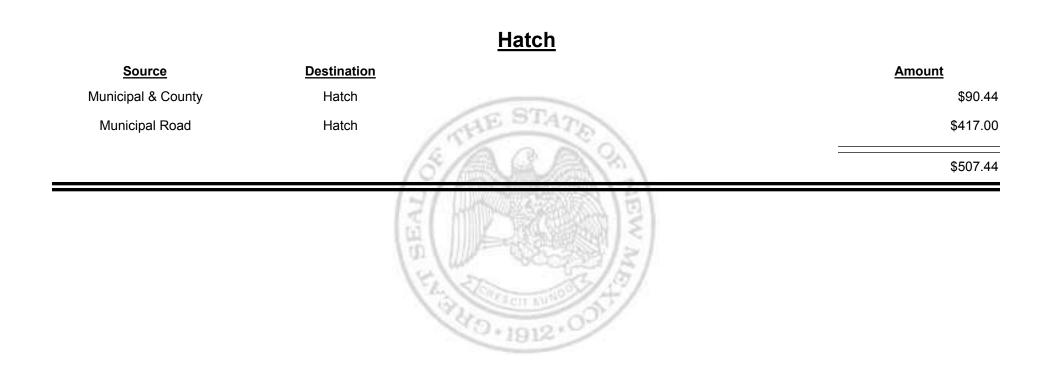
Combined Fuel Tax Distribution Report

TAXATION


&

UE

MEXICO



TAXATION REVENUE Combined Fuel Tax Distribution Report




TAXATION & REVENUE


EXICO

M


Combined Fuel Tax Distribution Report



TAXATION REVENUE Combined Fuel Tax Distribution Report



TAXATION REVENUE Combined Fuel Tax Distribution Report



Combined Fuel Tax Distribution Report


TAXATION

M

&

EXICO

UΕ




Combined Fuel Tax Distribution Report

**TAXATION** 

ENUE


&

MEXICO



TAXATION &

Combined Fuel Tax Distribution Report




Combined Fuel Tax Distribution Report

**TAXATION** 

UE


MEXICO

&





**Combined Fuel Tax Distribution Report** 




Combined Fuel Tax Distribution Report

TAXATION

&

UE

MEXICO




Combined Fuel Tax Distribution Report

TAXATION


&

UE

MEXICO



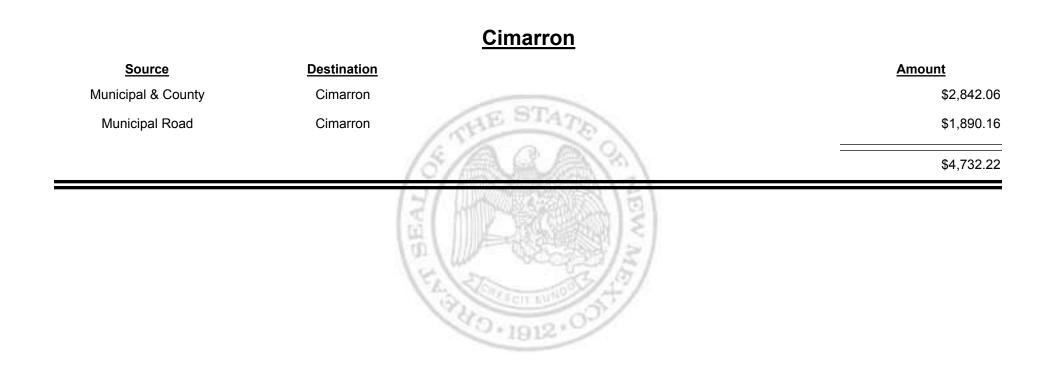
TAXATION REVENUE Combined Fuel Tax Distribution Report



TAXATION & REVENUE

MEXICO

Combined Fuel Tax Distribution Report



Combined Fuel Tax Distribution Report

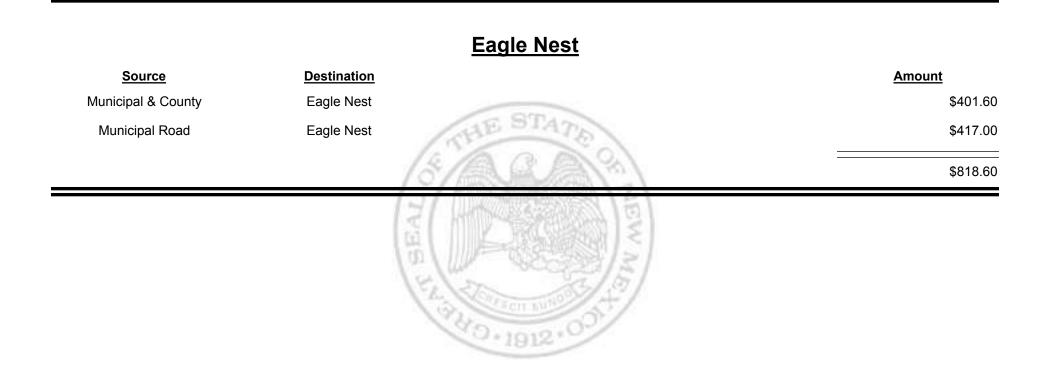
TAXATION

M


&

EXICO


UE



TAXATION REVENUE Combined Fuel Tax Distribution Report



TAXATION REVENUE Combined Fuel Tax Distribution Report




Combined Fuel Tax Distribution Report

TAXATION

&


UE

MEXICO



Combined Fuel Tax Distribution Report

Revenue Period: Nov-2016




**TAXATION** 

&

UE

MEXICO

Combined Fuel Tax Distribution Report






Combined Fuel Tax Distribution Report

TAXATION

UE


MEXICO

&






Combined Fuel Tax Distribution Report




TAXATION &

Combined Fuel Tax Distribution Report




Combined Fuel Tax Distribution Report






Combined Fuel Tax Distribution Report



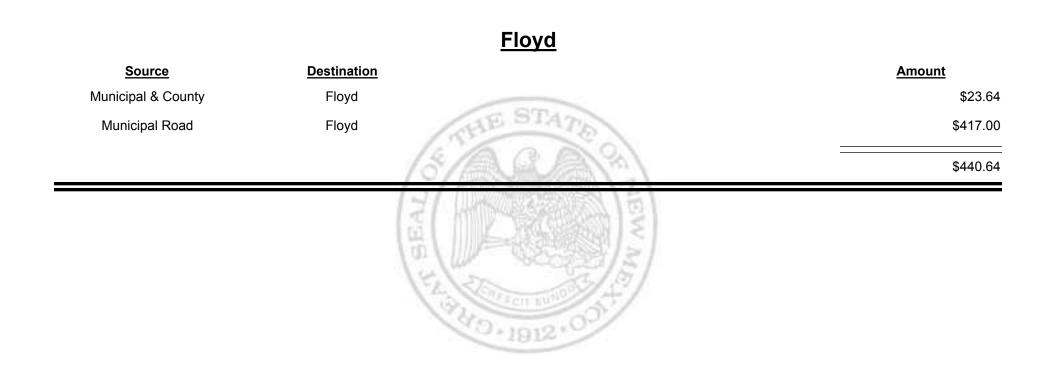




Combined Fuel Tax Distribution Report




TAXATION REVENUE Combined Fuel Tax Distribution Report





**Combined Fuel Tax Distribution Report** 



Combined Fuel Tax Distribution Report


TAXATION

M

&


EXICO

UE






Combined Fuel Tax Distribution Report





**Combined Fuel Tax Distribution Report** 




Combined Fuel Tax Distribution Report

TAXATION


UE

MEXICO

&




TAXATION REVENUE **Combined Fuel Tax Distribution Report** 






Combined Fuel Tax Distribution Report



TAXATION REVENUE Combined Fuel Tax Distribution Report






Combined Fuel Tax Distribution Report

<u>Source</u>	Destination	<u>Amount</u>
Municipal & County	Los Lunas	\$22,106
Municipal Road	Los Lunas	\$16,265
Los Lunas	Finance Authority	-\$3,484
	(5/位) (3)	\$34,886
	12 3/5/	
	Contract auto	


TAXATION &

Combined Fuel Tax Distribution Report






Combined Fuel Tax Distribution Report





Combined Fuel Tax Distribution Report




Combined Fuel Tax Distribution Report

TAXATION

UE

MEXICO

&



Combined Fuel Tax Distribution Report


TAXATION

M


&

EXICO

UE




TAXATION REVENUE Combined Fuel Tax Distribution Report





**Combined Fuel Tax Distribution Report** 




Combined Fuel Tax Distribution Report

TAXATION


&

UE

MEXICO




Combined Fuel Tax Distribution Report






TAXATION &

Combined Fuel Tax Distribution Report



Combined Fuel Tax Distribution Report


Revenue Period: Nov-2016



TAXATION REVENUE




**Combined Fuel Tax Distribution Report** 



Combined Fuel Tax Distribution Report

Revenue Period: Nov-2016



& UE MEXICO

TAXATION



**Combined Fuel Tax Distribution Report** 

Revenue Period: Nov-2016

# SourceDestinationAmountMunicipal & CountyEspanola (Rio Arriba & Santa<br/>Fe)\$12,072.08Municipal RoadEspanola (Rio Arriba & Santa<br/>Fe)\$10,557.55\$22,629.63\$22,629.63

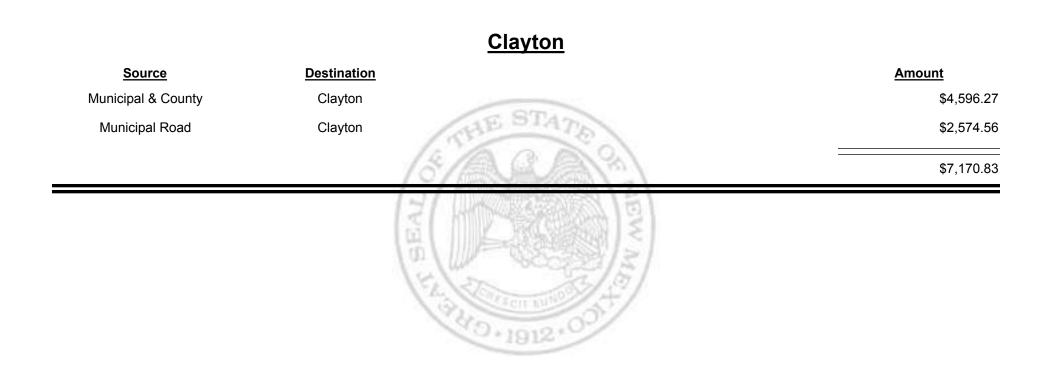


Combined Fuel Tax Distribution Report

<u>Source</u>	Destination	Amount
County Road	Union County	\$16,080.95
Municipal & County	Union County	\$311.43
Union County	Finance Authority	-\$6,711.00
	15/1221日第13	\$9,681.38
	EA COLUMN AND AT	
	D.1912.00	

TAXATION &

Combined Fuel Tax Distribution Report



&


TAXATION

M


UΕ

EXICO

Combined Fuel Tax Distribution Report




TAXATION REVENUE Combined Fuel Tax Distribution Report




TAXATION &

Combined Fuel Tax Distribution Report




TAXATION REVENUE Combined Fuel Tax Distribution Report




TAXATION &

Combined Fuel Tax Distribution Report



TAXATION REVENUE Combined Fuel Tax Distribution Report



Combined Fuel Tax Distribution Report


TAXATION

M

&


EXICO

UΕ



Combined Fuel Tax Distribution Report


Revenue Period: Nov-2016




TAXATION REVENUE

TAXATION &


Combined Fuel Tax Distribution Report



TAXATION REVENUE Combined Fuel Tax Distribution Report




TAXATION REVENUE **Combined Fuel Tax Distribution Report** 





**Combined Fuel Tax Distribution Report** 





Combined Fuel Tax Distribution Report


Revenue Period: Nov-2016

### Source Destination Amount Municipal & County Truth or Consequences \$3,181.93 HE Municipal Road Truth or Consequences \$1,568.90 \$4,750.83 D.1912

### **Truth or Consequences**



Combined Fuel Tax Distribution Report



Combined Fuel Tax Distribution Report

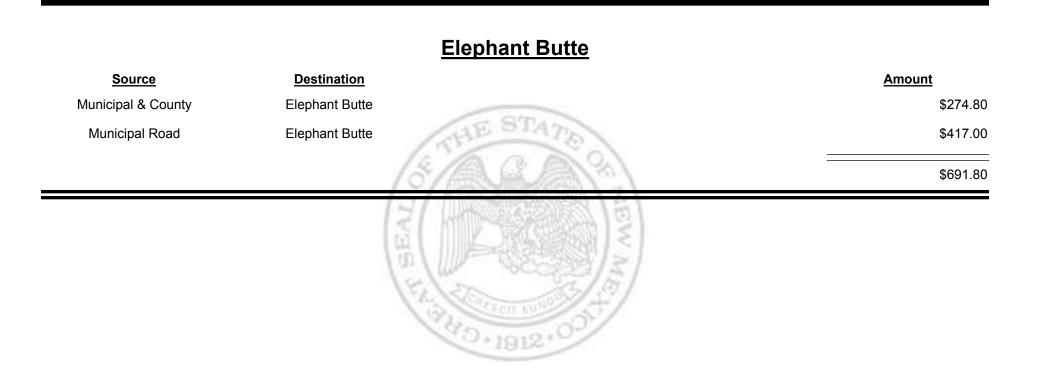
TAXATION

M

&


EXICO

UE





Combined Fuel Tax Distribution Report




Combined Fuel Tax Distribution Report

TAXATION

&

UΕ

MEXICO



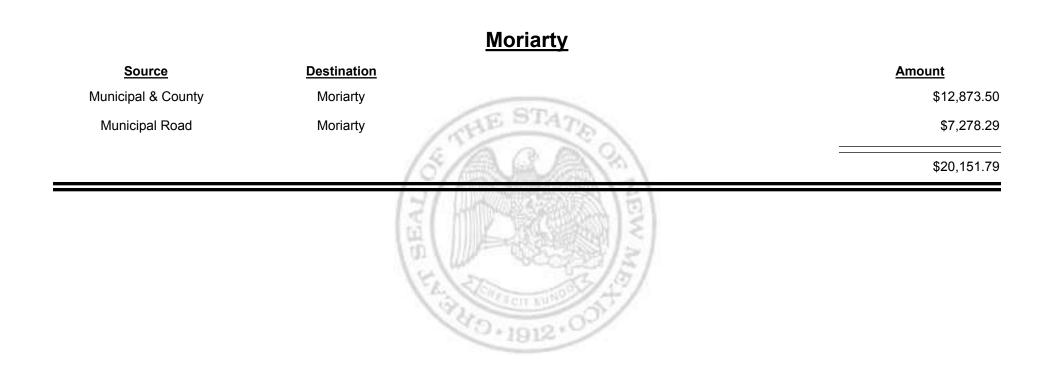
Combined Fuel Tax Distribution Report

TAXATION


&

UE

MEXICO




Combined Fuel Tax Distribution Report






TAXATION &

Combined Fuel Tax Distribution Report



TAXATION &

Combined Fuel Tax Distribution Report



Combined Fuel Tax Distribution Report


TAXATION

M

&

EXICO

UΕ



Combined Fuel Tax Distribution Report


TAXATION

M

&

EXICO

UE




Combined Fuel Tax Distribution Report

TAXATION

UE


MEXICO

&





**Combined Fuel Tax Distribution Report** 



Combined Fuel Tax Distribution Report


TAXATION

M

&

UΕ

EXICO




Combined Fuel Tax Distribution Report

TAXATION

UE

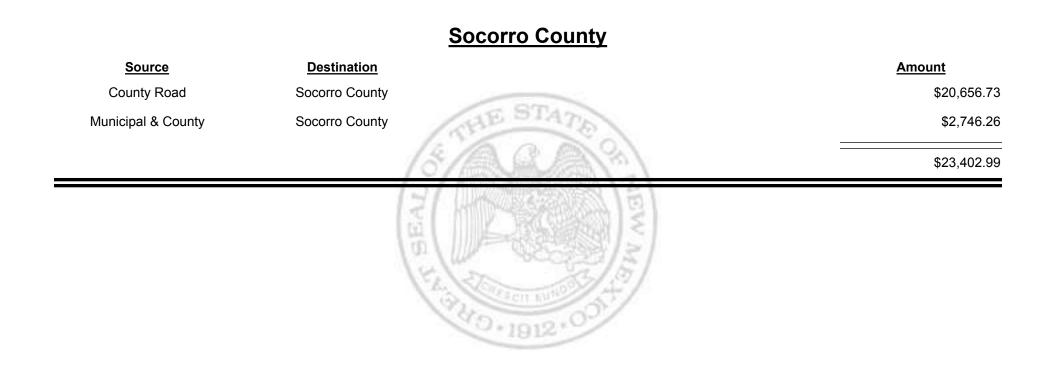
MEXICO

&





**Combined Fuel Tax Distribution Report** 



Combined Fuel Tax Distribution Report


TAXATION

M

&

EXICO

UΕ



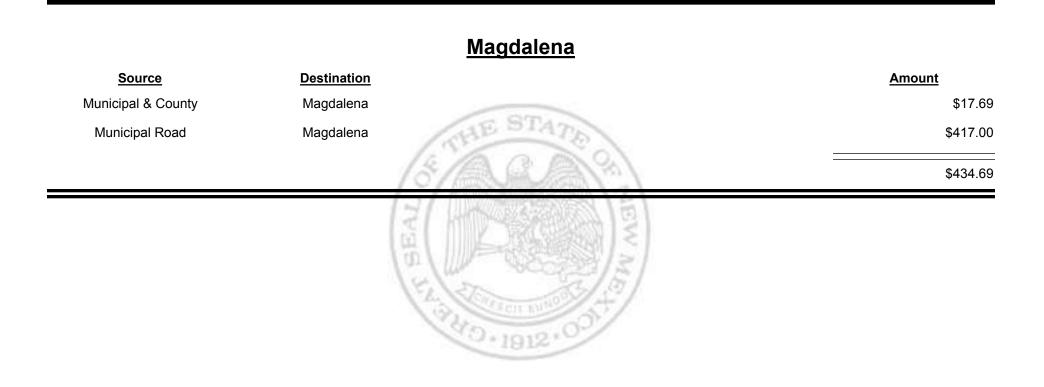
Combined Fuel Tax Distribution Report

TAXATION

UE


MEXICO

&




TAXATION &

**Combined Fuel Tax Distribution Report** 




TAXATION REVENUE Combined Fuel Tax Distribution Report




TAXATION &

Combined Fuel Tax Distribution Report




TAXATION REVENUE Combined Fuel Tax Distribution Report




TAXATION &

Combined Fuel Tax Distribution Report



TAXATION REVENUE Combined Fuel Tax Distribution Report






Combined Fuel Tax Distribution Report

<u>Source</u>	Destination	Amount
County Road	De Baca County	\$10,437.83
Municipal & County	De Baca County	\$4.76
De Baca County	Finance Authority	-\$6,170.85
	(J/ Company) Z)	\$4,271.74
	EI N N N N N N N N N N N N N N N N N N N	




Combined Fuel Tax Distribution Report






**Combined Fuel Tax Distribution Report** 




TAXATION REVENUE Combined Fuel Tax Distribution Report





**Combined Fuel Tax Distribution Report** 



Combined Fuel Tax Distribution Report


TAXATION

M


&

EXICO

UΕ




TAXATION REVENUE Combined Fuel Tax Distribution Report



TAXATION &

Combined Fuel Tax Distribution Report



Combined Fuel Tax Distribution Report


TAXATION

M

&

EXICO

UΕ





**Combined Fuel Tax Distribution Report** 

Revenue Period: Nov-2016

## Source Destination Amount Municipal & County Corrales (Sandoval & Bernalillo) \$623.01 Municipal Road Corrales (Sandoval & Bernalillo) \$417.00 Municipal Road Corrales (Sandoval & Bernalillo) \$1,040.01



Combined Fuel Tax Distribution Report

Revenue Period: Nov-2016

### Rio Rancho (Sandoval & Bernalillo)


<u>Source</u>	Destination	Amount
Municipal & County	Rio Rancho (Sandoval & Bernalillo)	\$41,936.23
Municipal Road	Rio Rancho (Sandoval & Bernalillo)	\$25,503.76
Rio Rancho (Sandoval & Bernalillo)	Finance Authority	-\$13,554.53
	(日 (日)	\$53,885.46
	15	




Combined Fuel Tax Distribution Report

Source	<b>Destination</b>	Amount
County Road	Mora County	\$6,764.5
Municipal & County	Mora County	\$2,054.7
Mora County	Finance Authority	-\$4,840.1
	15/ EXAMPLE 12	\$3,979.2

TAXATION REVENUE Combined Fuel Tax Distribution Report

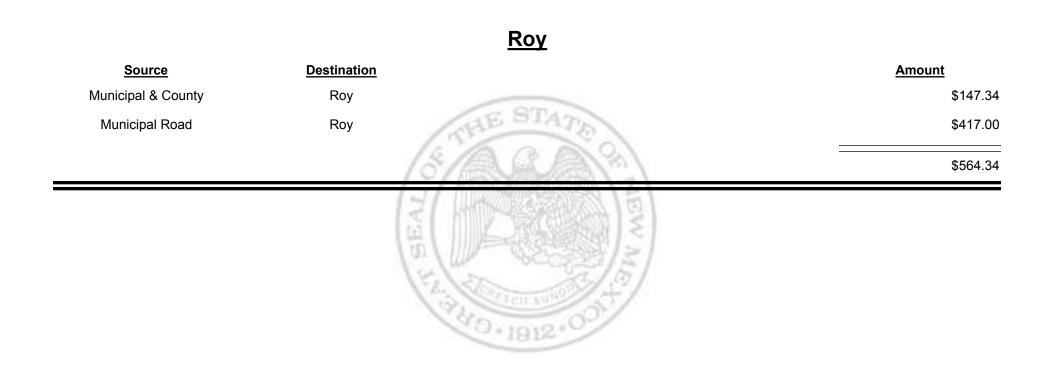


TAXATION REVENUE Combined Fuel Tax Distribution Report



Combined Fuel Tax Distribution Report

Revenue Period: Nov-2016



TAXATION


&

UE

MEXICO



Combined Fuel Tax Distribution Report






Combined Fuel Tax Distribution Report

Revenue Period: Nov-2016

### Los Alamos City/County

Source	Destination		<u>Amount</u>
County Road	Los Alamos City/County		\$4,506.80
Municipal & County	Los Alamos City/County	AE STATE	\$18,006.70
Municipal Road	Los Alamos City/County	A C ASA	\$5,369.95
	III A		\$27,883.45
	S. N. SE	D-1912.00	

TAXATION REVENUE **Combined Fuel Tax Distribution Report** 




Combined Fuel Tax Distribution Report

TAXATION

&


UE

MEXICO





Combined Fuel Tax Distribution Report





Combined Fuel Tax Distribution Report

<u>Source</u>	Destination	Amount
Payments - FID	Cash	-\$5,773.18
Cash	Payments - FID	\$51,364.78
General Fund - FID	Payments - FID	\$188,128.01
Payments - FID	General Fund - FID	-\$232,684.67
Payments - FID	Refunds - FID	-\$236,733.47
	15111月間の1511	-\$235,698.53




Combined Fuel Tax Distribution Report

		<u>General Fund - FID</u>
Source	Destination	Amount
General Fund - FID	Payments - FID	-\$188,128.01
Payments - FID	General Fund - FID	\$232,684.67
General Fund - FID	Refunds - FID	-\$17,393.00
	-	\$27,163.66
	Ba	1

Combined Fuel Tax Distribution Report

Revenue Period: Nov-2016



TAXATION

M

&

JE

EXICO



Combined Fuel Tax Distribution Report

Revenue Period: Nov-2016

Source	Destination	Amount
Payments - FTA	Cash	-\$127,873.20
Cash	Payments - FTA	\$146,882.50
Foreign Jurisdictions - FTA	Payments - FTA	\$1,133.14
General Fund - FTA	Payments - FTA	\$529.39
Local Government Road (SF) - FTA	Payments - FTA	\$161.24
State Road (SF) - FTA	Payments - FTA	\$1,457.79
Payments - FTA	Foreign Jurisdictions - FTA	-\$4,827.98
Payments - FTA	General Fund - FTA	-\$1,172.38
Payments - FTA	Local Government Road (SF) - FTA	-\$1,046.31
Payments - FTA	Refunds - FTA	-\$2,464.93
Payments - FTA	State Road (SF) - FTA	-\$14,821.47
		-\$2,042.21

### Devenente




Combined Fuel Tax Distribution Report

Revenue Period: Nov-2016

# Source Destination Foreign Jurisdictions - FTA Payments - FTA Payments - FTA Poreign Jurisdictions - FTA



Combined Fuel Tax Distribution Report






Combined Fuel Tax Distribution Report

Revenue Period: Nov-2016


## Source Destination Local Government Road (SF) - FTA -\$161.24 Payments - FTA Local Government Road (SF) - FTA - FTA -State - State - S

TAXATION REVENUE Combined Fuel Tax Distribution Report





Combined Fuel Tax Distribution Report






Combined Fuel Tax Distribution Report

<u>Source</u>	Destination	Amount
Cash	Payments - FTJ	\$491,51
Payments - FTJ	Local Government Road (SF) - FTJ	-\$46,79
Payments - FTJ	State Road (SF) - FTJ	-\$444,71
	「「「「「「「「「「「「「」」」」」」	\$
	(a) (m) (a) (a)	
	EA COLLEGE NUMBER 4	
	40.1012.00	




**Combined Fuel Tax Distribution Report** 





**Combined Fuel Tax Distribution Report** 





Combined Fuel Tax Distribution Report

