



Combined Fuel Tax Distribution Report






Combined Fuel Tax Distribution Report






Combined Fuel Tax Distribution Report






Combined Fuel Tax Distribution Report



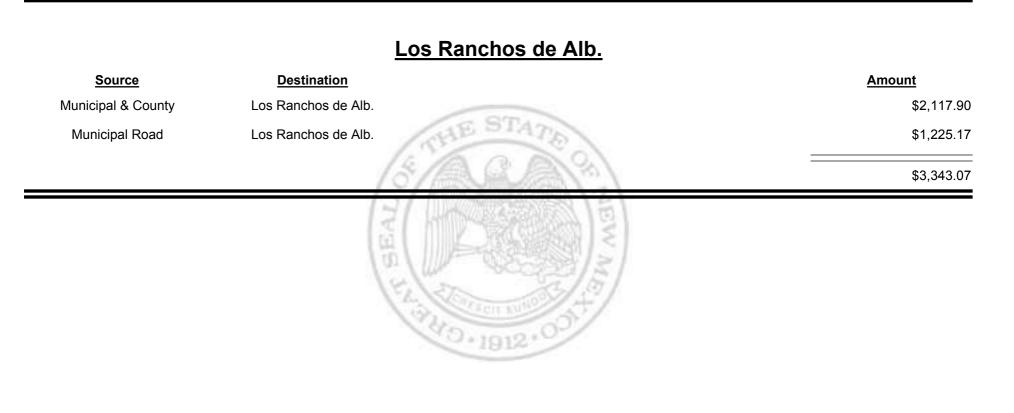


Combined Fuel Tax Distribution Report






Combined Fuel Tax Distribution Report






Combined Fuel Tax Distribution Report






Combined Fuel Tax Distribution Report






Combined Fuel Tax Distribution Report






Combined Fuel Tax Distribution Report






Combined Fuel Tax Distribution Report






Combined Fuel Tax Distribution Report






Combined Fuel Tax Distribution Report






Combined Fuel Tax Distribution Report






Combined Fuel Tax Distribution Report






Combined Fuel Tax Distribution Report






Combined Fuel Tax Distribution Report






Combined Fuel Tax Distribution Report






Combined Fuel Tax Distribution Report



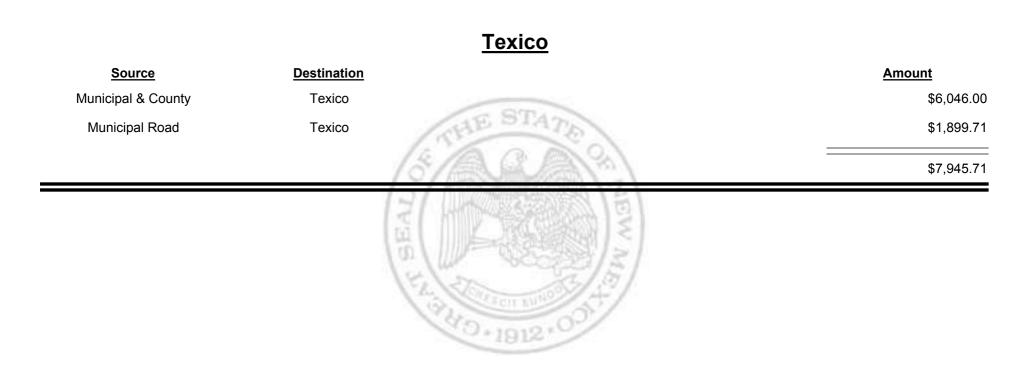


Combined Fuel Tax Distribution Report






Combined Fuel Tax Distribution Report






Combined Fuel Tax Distribution Report






Combined Fuel Tax Distribution Report






Combined Fuel Tax Distribution Report






Combined Fuel Tax Distribution Report






Combined Fuel Tax Distribution Report






Combined Fuel Tax Distribution Report






Combined Fuel Tax Distribution Report






Combined Fuel Tax Distribution Report






Combined Fuel Tax Distribution Report






Combined Fuel Tax Distribution Report






Combined Fuel Tax Distribution Report






Combined Fuel Tax Distribution Report






Combined Fuel Tax Distribution Report






Combined Fuel Tax Distribution Report






Combined Fuel Tax Distribution Report






Combined Fuel Tax Distribution Report






Combined Fuel Tax Distribution Report






Combined Fuel Tax Distribution Report






Combined Fuel Tax Distribution Report






Combined Fuel Tax Distribution Report






Combined Fuel Tax Distribution Report






Combined Fuel Tax Distribution Report



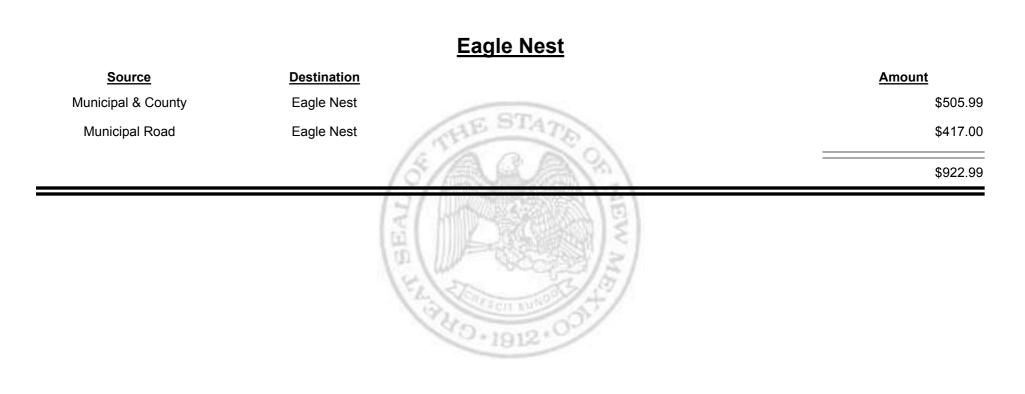


Combined Fuel Tax Distribution Report






Combined Fuel Tax Distribution Report






Combined Fuel Tax Distribution Report






Combined Fuel Tax Distribution Report






Combined Fuel Tax Distribution Report






Combined Fuel Tax Distribution Report






Combined Fuel Tax Distribution Report






Combined Fuel Tax Distribution Report






Combined Fuel Tax Distribution Report






Combined Fuel Tax Distribution Report






Combined Fuel Tax Distribution Report






Combined Fuel Tax Distribution Report



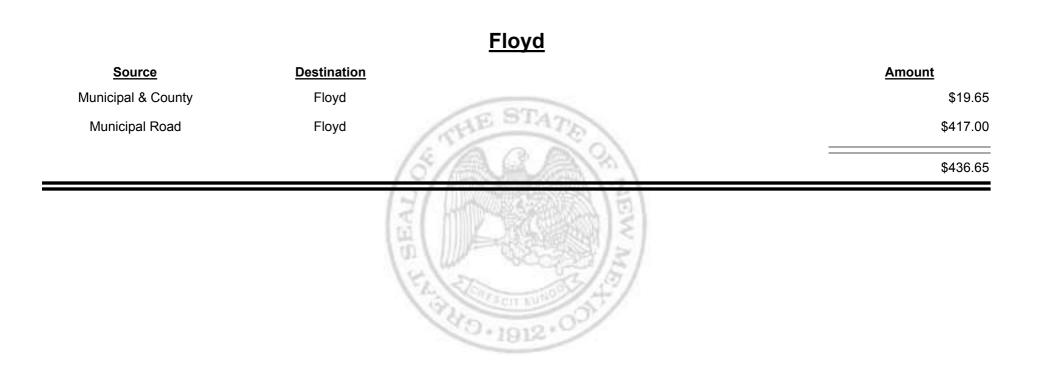


Combined Fuel Tax Distribution Report






Combined Fuel Tax Distribution Report






Combined Fuel Tax Distribution Report






Combined Fuel Tax Distribution Report






Combined Fuel Tax Distribution Report






Combined Fuel Tax Distribution Report






Combined Fuel Tax Distribution Report






Combined Fuel Tax Distribution Report






Combined Fuel Tax Distribution Report






Combined Fuel Tax Distribution Report






Combined Fuel Tax Distribution Report






Combined Fuel Tax Distribution Report






Combined Fuel Tax Distribution Report






Combined Fuel Tax Distribution Report






Combined Fuel Tax Distribution Report






Combined Fuel Tax Distribution Report






Combined Fuel Tax Distribution Report






Combined Fuel Tax Distribution Report






Combined Fuel Tax Distribution Report






Combined Fuel Tax Distribution Report






Combined Fuel Tax Distribution Report



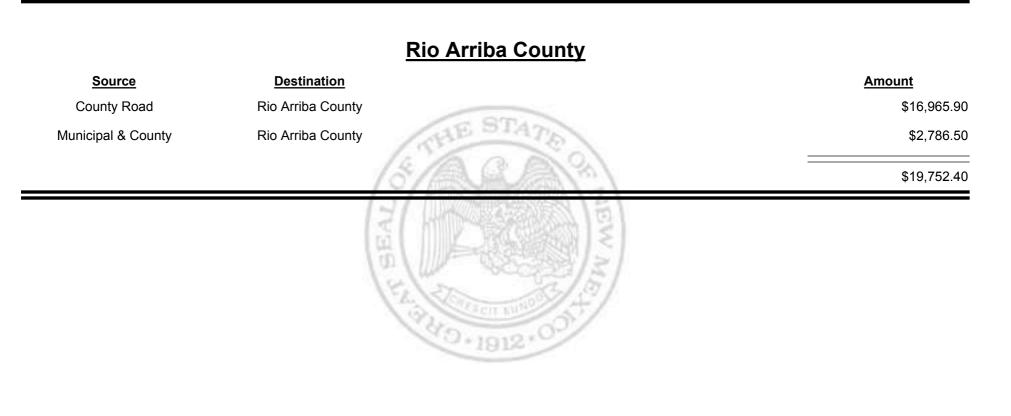


Combined Fuel Tax Distribution Report






Combined Fuel Tax Distribution Report





Combined Fuel Tax Distribution Report






Combined Fuel Tax Distribution Report

Revenue Period: Nov-2015

SourceDestinationMunicipal & CountyEspanola (Rio Arriba & Santa
Fe)\$17,894.84Municipal RoadEspanola (Rio Arriba & Santa
Fe)\$11,697.64S29,592.48\$29,592.48

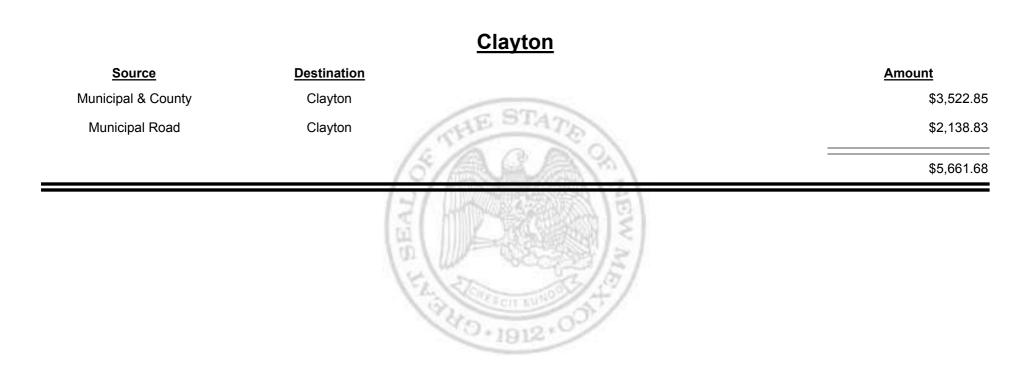


Combined Fuel Tax Distribution Report






Combined Fuel Tax Distribution Report






Combined Fuel Tax Distribution Report






Combined Fuel Tax Distribution Report






Combined Fuel Tax Distribution Report






Combined Fuel Tax Distribution Report






Combined Fuel Tax Distribution Report






Combined Fuel Tax Distribution Report






Combined Fuel Tax Distribution Report






Combined Fuel Tax Distribution Report



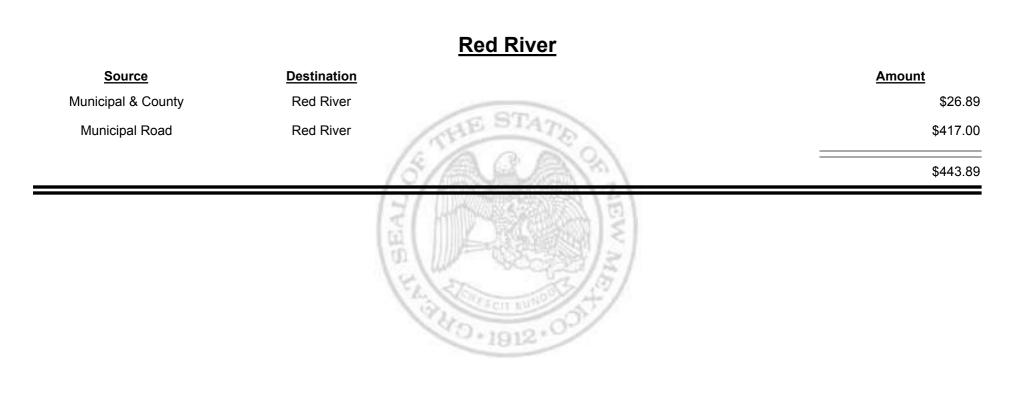


Combined Fuel Tax Distribution Report






Combined Fuel Tax Distribution Report






Combined Fuel Tax Distribution Report






Combined Fuel Tax Distribution Report






Combined Fuel Tax Distribution Report



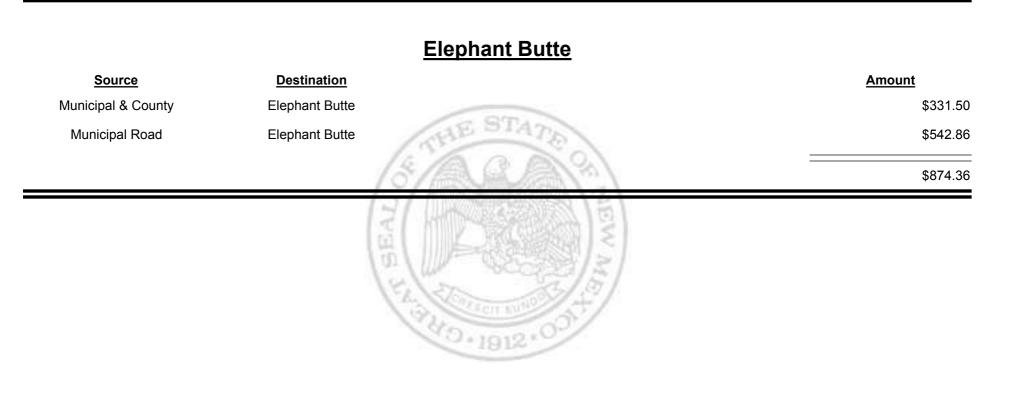


Combined Fuel Tax Distribution Report






Combined Fuel Tax Distribution Report






Combined Fuel Tax Distribution Report



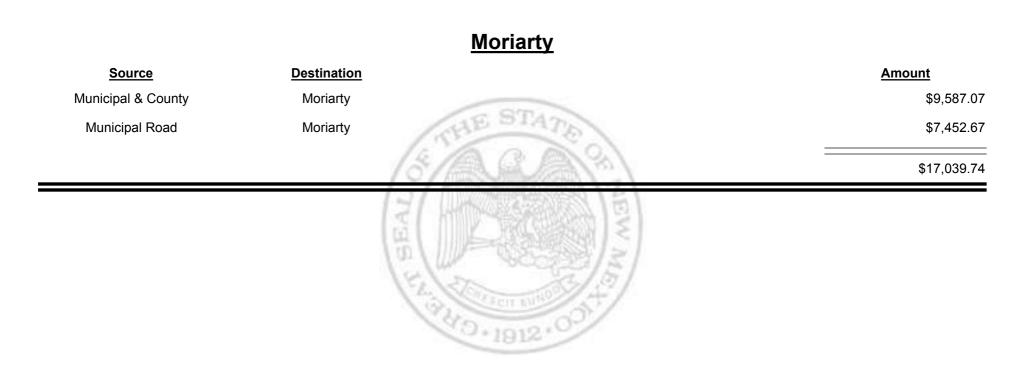


Combined Fuel Tax Distribution Report






Combined Fuel Tax Distribution Report






Combined Fuel Tax Distribution Report






Combined Fuel Tax Distribution Report






Combined Fuel Tax Distribution Report






Combined Fuel Tax Distribution Report






Combined Fuel Tax Distribution Report






Combined Fuel Tax Distribution Report






Combined Fuel Tax Distribution Report






Combined Fuel Tax Distribution Report






Combined Fuel Tax Distribution Report






Combined Fuel Tax Distribution Report






Combined Fuel Tax Distribution Report






Combined Fuel Tax Distribution Report






Combined Fuel Tax Distribution Report






Combined Fuel Tax Distribution Report






Combined Fuel Tax Distribution Report






Combined Fuel Tax Distribution Report



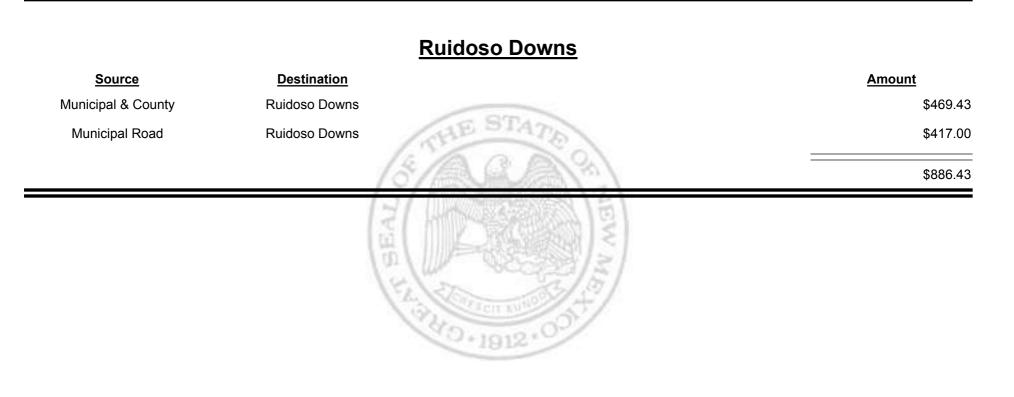


Combined Fuel Tax Distribution Report






Combined Fuel Tax Distribution Report






Combined Fuel Tax Distribution Report






Combined Fuel Tax Distribution Report






Combined Fuel Tax Distribution Report






Combined Fuel Tax Distribution Report






Combined Fuel Tax Distribution Report






Combined Fuel Tax Distribution Report






Combined Fuel Tax Distribution Report






Combined Fuel Tax Distribution Report



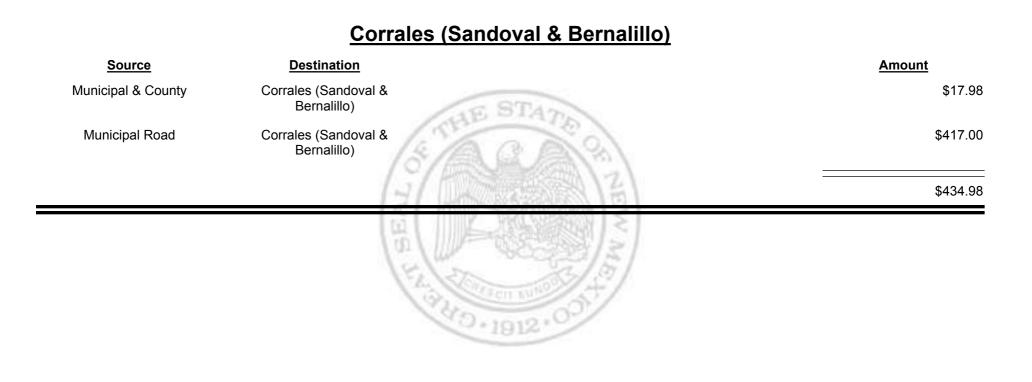


Combined Fuel Tax Distribution Report





Combined Fuel Tax Distribution Report





Combined Fuel Tax Distribution Report

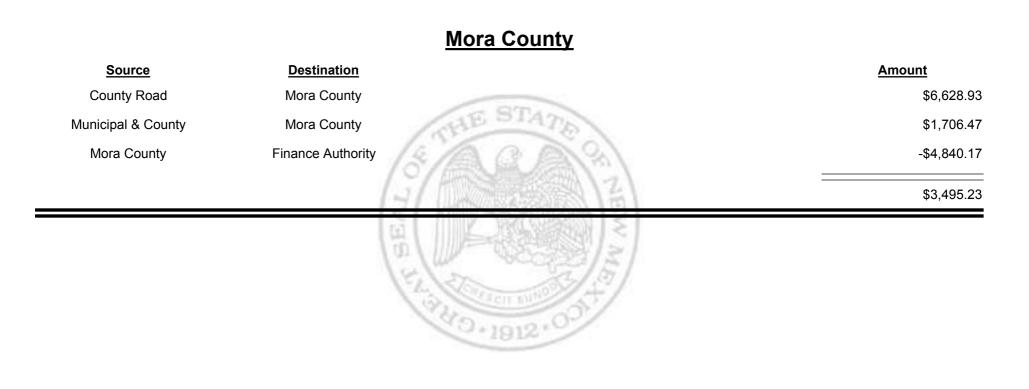
Revenue Period: Nov-2015

<u> Rio Rancho (Sandoval & Bernalillo)</u>

Source	Destination	Amount
Municipal & County	Rio Rancho (Sandoval & Bernalillo)	\$33,375.86
Municipal Road	Rio Rancho (Sandoval & Bernalillo)	\$19,737.05
Rio Rancho (Sandoval & Bernalillo)	Finance Authority	-\$13,307.74
	10 10	\$39,805.17
	12	12.001




Combined Fuel Tax Distribution Report






Combined Fuel Tax Distribution Report






Combined Fuel Tax Distribution Report






Combined Fuel Tax Distribution Report





Combined Fuel Tax Distribution Report






Combined Fuel Tax Distribution Report

<u>Source</u>	Destination	Amount
County Road	Los Alamos City/County	\$5,078.97
/lunicipal & County	Los Alamos City/County	\$16,341.22
Municipal Road	Los Alamos City/County	\$6,250.76
	(二)(二)(二)(二)	\$27,670.95
	HIGH AND	




Combined Fuel Tax Distribution Report






Combined Fuel Tax Distribution Report





Combined Fuel Tax Distribution Report





Combined Fuel Tax Distribution Report


Revenue Period: Nov-2015

<u>Source</u>	Destination	Amount
Payments - FID	Cash	-\$23,297
Cash	Payments - FID	\$161,796
General Fund - FID	Payments - FID	\$744,186
Payments - FID	General Fund - FID	-\$976,052
Payments - FID	Refunds - FID	-\$734,793.
	(3)())/////////////////////////////////	-\$828,160

1912




Combined Fuel Tax Distribution Report





Combined Fuel Tax Distribution Report





Combined Fuel Tax Distribution Report


Revenue Period: Nov-2015

Payments - FTA		
<u>Source</u>	Destination	Amount
Payments - FTA	Cash	-\$27,148.23
Cash	Payments - FTA	\$43,728.84
Foreign Jurisdictions - FTA	Payments - FTA	\$4.21
General Fund - FTA	Payments - FTA	\$7,226.82
Local Government Road (SF) - FTA	Payments - FTA	\$481.46
State Road (SF) - FTA	Payments - FTA	\$1,782.72
Payments - FTA	Foreign Jurisdictions - FTA	-\$17,074.87
Payments - FTA	General Fund - FTA	-\$859.66
Payments - FTA	Local Government Road (SF) - FTA	-\$472.53
Payments - FTA	Refunds - FTA	-\$11,388.99
Payments - FTA	State Road (SF) - FTA	-\$7,238.78
		-\$10,959.01

Dovmonto




Combined Fuel Tax Distribution Report






Combined Fuel Tax Distribution Report






Combined Fuel Tax Distribution Report






Combined Fuel Tax Distribution Report





Combined Fuel Tax Distribution Report





Combined Fuel Tax Distribution Report

Payments - FTJ				
Source	Destination	Amount		
Cash	Payments - FTJ	\$989,281.45		
Local Government Road (SF) - FTJ	Payments - FTJ	\$0.91		
State Road (SF) - FTJ	Payments - FTJ	\$8.68		
Payments - FTJ	Local Government Road (SF) - FTJ	-\$2,716.34		
Payments - FTJ	Refunds - FTJ	-\$9.59		
Payments - FTJ	State Road (SF) - FTJ	-\$25,816.64		
		\$960,748.47		
		113.10		




Combined Fuel Tax Distribution Report






Combined Fuel Tax Distribution Report





Combined Fuel Tax Distribution Report





Combined Fuel Tax Distribution Report

