

Combined Fuel Tax Distribution Report

Revenue Period:

Oct-2019

CFT - Alamogordo

 Source
 Destination
 Amount

 Municipal Road
 CFT - Alamogordo
 \$13,573.41

 Municipal & County
 CFT - Alamogordo
 \$23,667.00

 \$37,240.41
 \$37,240.41





Combined Fuel Tax Distribution Report

Revenue Period:

Oct-2019

CFT - Albuquerque

<u>Source</u>	<u>Destination</u>		<u>Amount</u>
Municipal Road	CFT - Albuquerque		\$176,611.68
Municipal & County	CFT - Albuquerque	WHE STATE	\$386,337.10

\$562,948.78





Combined Fuel Tax Distribution Report

Revenue Period:

Oct-2019

CFT - Angel Fire

<u>Source</u>	Destination		<u>Amount</u>
Municipal Road	CFT - Angel Fire		\$948.96
Municipal & County	CFT - Angel Fire	THE STATE	\$1,680.49





Combined Fuel Tax Distribution Report

Revenue Period:

Oct-2019

Amount

CFT - Anthony

<u>Source</u> <u>Destination</u>

Municipal Road CFT - Anthony

\$417.00

\$417.00





Combined Fuel Tax Distribution Report

Revenue Period:

Oct-2019

CFT - Artesia

<u>Source</u>	<u>Destination</u>		<u>Amount</u>
Municipal Road	CFT - Artesia		\$8,492.43
Municipal & County	CFT - Artesia	THE STATE	\$10,237.10

\$18,729.53





Combined Fuel Tax Distribution Report

Revenue Period:

Oct-2019

CFT - Aztec

<u>Source</u>	<u>Destination</u>		<u>Amount</u>
Municipal Road	CFT - Aztec		\$5,133.04
Municipal & County	CFT - Aztec	THE STATE	\$8,700.46

\$13,833.50





Combined Fuel Tax Distribution Report

Revenue Period:

Oct-2019

CFT - Bayard

<u>Source</u>	Destination		<u>Amount</u>
Municipal Road	CFT - Bayard		\$417.00
Municipal & County	CFT - Bayard	THE STATE	\$714.94

\$1,131.94





Combined Fuel Tax Distribution Report

Revenue Period:

Oct-2019

\$17,289.45

CFT - Belen

<u>Source</u>	<u>Destination</u>		<u>Amount</u>
Municipal Road	CFT - Belen		\$6,946.85
Municipal & County	CFT - Belen	THE STATE	\$12,584.04
CFT - Belen	Finance Authority	SARA SA	-\$2,241.44



Combined Fuel Tax Distribution Report

Revenue Period:

Oct-2019

\$30,362.55

CFT - Bernalillo City

<u>Source</u>	Destination	<u>Amount</u>	
Municipal Road	CFT - Bernalillo City	\$11,174	4.36
Municipal & County	CFT - Bernalillo City	\$19,188	8.19
		2 0	





Combined Fuel Tax Distribution Report

Revenue Period:

Oct-2019

CFT - Bernalillo County

SourceDestinationAmountMunicipal & CountyCFT - Bernalillo County\$4,154.24County RoadCFT - Bernalillo County\$108,661.30

\$112,815.54





Combined Fuel Tax Distribution Report

Revenue Period:

Oct-2019

CFT - Bloomfield

<u>Amount</u>		Destination	<u>Source</u>
\$6,550.01		CFT - Bloomfield	Municipal Road
\$14,249.52	THE STATE	CFT - Bloomfield	Municipal & County





Combined Fuel Tax Distribution Report

Revenue Period:

Oct-2019

\$4,017.95

CFT - Bosque Farms

<u>Source</u>	<u>Destination</u>		<u>Amount</u>
Municipal Road	CFT - Bosque Farms		\$1,425.90
Municipal & County	CFT - Bosque Farms	AE STATE	\$2,592.05
	/	6 6 0 000	



Combined Fuel Tax Distribution Report

Revenue Period:

Oct-2019

CFT - Capitan

<u>Source</u>	<u>Destination</u>		<u>Amount</u>
Municipal Road	CFT - Capitan		\$539.80
Municipal & County	CFT - Capitan	THE STATE	\$1,009.12

\$1,548.92





Combined Fuel Tax Distribution Report

Revenue Period:

Oct-2019

\$55,928.22

CFT - Carlsbad

<u>Source</u>	Destination		<u>Amount</u>
Municipal Road	CFT - Carlsbad		\$23,424.81
Municipal & County	CFT - Carlsbad	THE STATE	\$32,503.41
		(6 A A A A)	





Combined Fuel Tax Distribution Report

Revenue Period:

Oct-2019

CFT - Carrizozo

<u>Source</u> Municipal Road **Destination**

CFT - Carrizozo

Amount

\$1,039.61

\$1,039.61





Combined Fuel Tax Distribution Report

Revenue Period:

Oct-2019

\$12,634.86

CFT - Catron County

<u>Source</u>	<u>Destination</u>		<u>Amount</u>
Municipal & County	CFT - Catron County		\$1,454.66
County Road	CFT - Catron County	THE STATE	\$11,180.20





Combined Fuel Tax Distribution Report

Revenue Period:

Oct-2019

CFT - Causey

 Source
 Destination
 Amount

 Municipal Road
 CFT - Causey
 \$417.00

\$417.00





Combined Fuel Tax Distribution Report

Revenue Period:

Oct-2019

CFT - Chama

<u>Source</u>	Destination		<u>Amount</u>
Municipal Road	CFT - Chama		\$1,073.29
Municipal & County	CFT - Chama	THE STATE	\$1,093.81
		18 10 0 10 00	\$2 167 10





Combined Fuel Tax Distribution Report

Revenue Period:

Oct-2019

CFT - Chaves County

<u>Source</u> County Road **Destination**

CFT - Chaves County

Amount

\$25,493.30

\$25,493.30





Combined Fuel Tax Distribution Report

Revenue Period:

Oct-2019

CFT - Cibola County

<u>Source</u>	Destination		<u>Amount</u>
Municipal & County	CFT - Cibola County		\$3,584.04
County Road	CFT - Cibola County	THE STATE	\$10,161.99

\$13,746.03





Combined Fuel Tax Distribution Report

Revenue Period:

Oct-2019

CFT - Cimarron

<u>Source</u>	<u>Destination</u>		<u>Amount</u>
Municipal Road	CFT - Cimarron		\$417.00
Municipal & County	CFT - Cimarron	THE STATE	\$642.96

\$1,059.96





Combined Fuel Tax Distribution Report

Revenue Period:

Oct-2019

CFT - Clayton

<u>Source</u>	<u>Destination</u>	<u>Amount</u>
Municipal Road	CFT - Clayton	\$2,463.54
Municipal & County	CFT - Clayton	\$3,125.75
	16 10 0 000	





Combined Fuel Tax Distribution Report

Revenue Period:

Oct-2019

\$669.32

CFT - Cloudcroft

<u>Amount</u>		<u>Destination</u>	<u>Source</u>
\$666.05		CFT - Cloudcroft	Municipal Road
\$3.27	THE STATE	CFT - Cloudcroft	Municipal & County
	1. 10 0 00 0		





Combined Fuel Tax Distribution Report

Revenue Period:

Oct-2019

CFT - Clovis

<u>Source</u>	Destination		<u>Amount</u>
Municipal Road	CFT - Clovis		\$14,686.63
Municipal & County	CFT - Clovis	THE STATE	\$14,876.79

\$29,563.42





Combined Fuel Tax Distribution Report

Revenue Period:

Oct-2019

CFT - Colfax County

<u>Source</u>	<u>Destination</u>		<u>Amount</u>
Municipal & County	CFT - Colfax County		\$1,848.39
County Road	CFT - Colfax County	WHE STATE	\$9,792.78

\$11,641.17





Combined Fuel Tax Distribution Report

Revenue Period:

Oct-2019

CFT - Columbus

<u>Source</u> Municipal Road **Destination**

CFT - Columbus

Amount

\$523.53

\$523.53





Combined Fuel Tax Distribution Report

Revenue Period:

Oct-2019

CFT - Corona

<u>Source</u>	Destination		<u>Amount</u>
Municipal Road	CFT - Corona		\$417.00
Municipal & County	CFT - Corona	THE STATE	\$193.64
		(4 A Q A %)	\$610.64





Combined Fuel Tax Distribution Report

Revenue Period:

Oct-2019

CFT - Corrales (Sandoval&Bernalillo)

<u>Amount</u>		Destination	Source
\$417.00	STATE	CFT - Corrales (Sandoval&Bernalillo)	Municipal Road
\$567.95		CFT - Corrales (Sandoval&Bernalillo)	Municipal & County
\$084.05	/ ATT	1.71	



Combined Fuel Tax Distribution Report

Revenue Period:

Oct-2019

CFT - Cuba

<u>Source</u>	<u>Destination</u>		<u>Amount</u>
Municipal Road	CFT - Cuba		\$2,163.41
Municipal & County	CFT - Cuba	THE STATE	\$4,105.76








Combined Fuel Tax Distribution Report

Revenue Period:

Oct-2019

CFT - Curry

<u>Source</u>	Destination		<u>Amount</u>
Municipal & County	CFT - Curry		\$3,866.77
County Road	CFT - Curry	THE STATE	\$22,320.60
		1: 10 0 000	





Combined Fuel Tax Distribution Report

Revenue Period:

Oct-2019

CFT - De Baca County

<u>Source</u> County Road **Destination**

CFT - De Baca County

Amount

\$9,051.41

\$9,051.41





Combined Fuel Tax Distribution Report

Revenue Period:

Oct-2019

CFT - Deming

<u>Source</u>	Destination		<u>Amount</u>
Municipal Road	CFT - Deming		\$11,161.17
Municipal & County	CFT - Deming	THE STATE	\$18,431.60

\$29,592.77



Combined Fuel Tax Distribution Report

Revenue Period:

Oct-2019

CFT - Des Moines

<u>Source</u>	<u>Destination</u>		<u>Amount</u>
Municipal Road	CFT - Des Moines		\$417.00
Municipal & County	CFT - Des Moines	THE STATE	\$741.69

\$1,158.69





Combined Fuel Tax Distribution Report

Revenue Period:

Oct-2019

CFT - Dexter

<u>Source</u>	Destination		<u>Amount</u>
Municipal Road	CFT - Dexter		\$556.17
Municipal & County	CFT - Dexter	THE STATE	\$260.21
		18 0 0 00	





Combined Fuel Tax Distribution Report

Revenue Period:

Oct-2019

CFT - Dona Ana County

<u>Source</u>	<u>Destination</u>	<u>Amount</u>
Municipal & County	CFT - Dona Ana County	\$8,420.84
County Road	CFT - Dona Ana County	\$46,282.30
	(6 6 0 0) O)	





Combined Fuel Tax Distribution Report

Revenue Period:

Oct-2019

CFT - Dora

Source

Municipal Road

Destination

CFT - Dora

<u>Amount</u>

\$417.00

\$417.00





Combined Fuel Tax Distribution Report

Revenue Period:

Oct-2019

\$869.69

CFT - Eagle Nest

<u>Source</u>	Destination		<u>Amount</u>
Municipal Road	CFT - Eagle Nest		\$417.00
Municipal & County	CFT - Eagle Nest	THE STATE	\$452.69
		16 0 0 00	





Combined Fuel Tax Distribution Report

Revenue Period:

Oct-2019

CFT - Eddy County

SourceDestinationAmountMunicipal & CountyCFT - Eddy County\$357.17County RoadCFT - Eddy County\$25,165.25

\$25,522.42





Combined Fuel Tax Distribution Report

Revenue Period:

Oct-2019

CFT - Edgewood

SourceDestinationAmountMunicipal RoadCFT - Edgewood\$3,826.86Municipal & CountyCFT - Edgewood\$6,242.80

\$10,069.66





Combined Fuel Tax Distribution Report

Revenue Period:

Oct-2019

Amount

CFT - Edgewood (Bernalillo)

<u>Source</u>

Destination

\$417.00

Municipal Road

CFT - Edgewood (Bernalillo)

\$417.00





Combined Fuel Tax Distribution Report

Revenue Period:

Oct-2019

CFT - Edgewood (Sandoval)

<u>Source</u> Municipal Road Destination

CFT - Edgewood (Sandoval)

<u>Amount</u>

\$417.00

\$417.00





Combined Fuel Tax Distribution Report

Revenue Period:

Oct-2019

CFT - Elephant Butte

<u>Source</u>	Destination		<u>Amount</u>
Municipal Road	CFT - Elephant Butte		\$518.87
Municipal & County	CFT - Elephant Butte	THE STATE	\$1,035.08





Combined Fuel Tax Distribution Report

Revenue Period:

Oct-2019

CFT - Elida

 Source
 Destination
 Amount

 Municipal Road
 CFT - Elida
 \$417.00

\$417.00





Combined Fuel Tax Distribution Report

Revenue Period:

Oct-2019

CFT - Encino

<u>Source</u>	Destination		<u>Amount</u>
Municipal Road	CFT - Encino		\$769.88
Municipal & County	CFT - Encino	THE STATE	\$1,166.39

\$1,936.27





Combined Fuel Tax Distribution Report

Revenue Period:

Oct-2019

CFT - Espanola (Rio Arriba&Santa Fe)

<u>Source</u>	<u>Destination</u>		<u>Amount</u>
Municipal Road	CFT - Espanola (Rio Arriba&Santa Fe)	STAR	\$9,137.51
Municipal & County	CFT - Espanola (Rio Arriba&Santa Fe)	5 A C A S	\$15,355.48
	/.	5/ / (1) (1) (1) (1) (1) (1) (1) (1) (1) (1)	\$24,492.99



Combined Fuel Tax Distribution Report

Revenue Period:

Oct-2019

CFT - Estancia

<u>Source</u>	Destination		<u>Amount</u>
Municipal Road	CFT - Estancia		\$630.98
Municipal & County	CFT - Estancia	THE STATE	\$1,212.82

\$1,843.80





Combined Fuel Tax Distribution Report

Revenue Period:

Oct-2019

CFT - Eunice

<u>Source</u>	Destination		<u>Amount</u>
Municipal Road	CFT - Eunice		\$2,633.14
Municipal & County	CFT - Eunice	THE STATE	\$2,550.58
		(8/A Q A) %\	\$5,183.72





Combined Fuel Tax Distribution Report

Revenue Period:

Oct-2019

\$27,626.30

CFT - Farmington

<u>Source</u>	<u>Destination</u>		<u>Amount</u>
Municipal Road	CFT - Farmington		\$10,260.82
Municipal & County	CFT - Farmington	THE STATE	\$17,365.48
		6 6 0 000	





Combined Fuel Tax Distribution Report

Revenue Period:

Oct-2019

CFT - Floyd

SourceDestinationMunicipal RoadCFT - Floyd

Amount

\$417.00

\$417.00





Combined Fuel Tax Distribution Report

Revenue Period:

Oct-2019

\$438.44

CFT - Folsom

<u>Source</u>	<u>Destination</u>		<u>Amount</u>
Municipal Road	CFT - Folsom		\$417.00
Municipal & County	CFT - Folsom	THE STATE	\$21.44
		1: 6 0 000	





Combined Fuel Tax Distribution Report

Revenue Period:

Oct-2019

CFT - Fort Sumner

<u>Source</u>	<u>Destination</u>		<u>Amount</u>
Municipal Road	CFT - Fort Sumner		\$880.69
Municipal & County	CFT - Fort Sumner	THE STATE	\$398.24





Combined Fuel Tax Distribution Report

Revenue Period:

Oct-2019

CFT - Gallup

<u>Source</u>	<u>Destination</u>		<u>Amount</u>
Municipal Road	CFT - Gallup		\$31,975.47
Municipal & County	CFT - Gallup	THE STATE	\$48,465.49







Combined Fuel Tax Distribution Report

Revenue Period: Oct-2019

CFT - Grady

<u>Source</u>	<u>Destination</u>		<u>Amount</u>
Municipal Road	CFT - Grady		\$417.00
Municipal & County	CFT - Grady	THE STATE	\$49.15
		16 10 0 0 0 0 0 0 0 0 0 0 0 0 0 0 0 0 0	





Combined Fuel Tax Distribution Report

Revenue Period:

Oct-2019

CFT - Grant County

SourceDestinationAmountMunicipal & CountyCFT - Grant County\$852.56County RoadCFT - Grant County\$12,155.87

\$13,008.43





Combined Fuel Tax Distribution Report

Revenue Period:

Oct-2019

CFT - Grants

<u>Source</u>	Destination		<u>Amount</u>
Municipal Road	CFT - Grants		\$3,445.76
Municipal & County	CFT - Grants	THE STATE	\$4,453.55
		/4/A Q A\%\	\$7,899.31





Combined Fuel Tax Distribution Report

Revenue Period:

Oct-2019

CFT - Grenville

<u>Source</u> Municipal Road **Destination**

CFT - Grenville

<u>Amount</u>

\$417.00

\$417.00





County Road

Combined Fuel Tax Distribution Report

Revenue Period:

Oct-2019

CFT - Guadalupe County

SourceDestinationAmountMunicipal & CountyCFT - Guadalupe County\$105.21

CFT - Guadalupe County

\$10,879.59

\$10,774.38





Combined Fuel Tax Distribution Report

Revenue Period:

Oct-2019

\$597.17

CFT - Hagerman

<u>Source</u>	Destination		<u>Amount</u>
Municipal Road	CFT - Hagerman		\$582.87
Municipal & County	CFT - Hagerman	THE STATE	\$14.30
		16 10 0 000	



Combined Fuel Tax Distribution Report

Revenue Period:

Oct-2019

\$6,729.01

CFT - Harding County

<u>Amount</u>		<u>Destination</u>	<u>Source</u>
\$9.10		CFT - Harding County	Municipal & County
\$6,719.91	THE STATE	CFT - Harding County	County Road
	(A A A A A)	,	





Combined Fuel Tax Distribution Report

Revenue Period:

Oct-2019

\$548.86

CFT - Hatch

<u>Source</u>	Destination		<u>Amount</u>
Municipal Road	CFT - Hatch		\$417.00
Municipal & County	CFT - Hatch	CHE STATE	\$131.86
		1: 60 0 000	





Combined Fuel Tax Distribution Report

Revenue Period:

Oct-2019

CFT - Hidalgo County

<u>Amount</u>		<u>Destination</u>	<u>Source</u>
\$938.54		CFT - Hidalgo County	Municipal & County
\$7,503.37	HE STATE	CFT - Hidalgo County	County Road
	(2 (0 0 0)		





Combined Fuel Tax Distribution Report

Revenue Period:

Oct-2019

CFT - Hobbs

<u>Source</u>	Destination		<u>Amount</u>
Municipal Road	CFT - Hobbs		\$26,106.55
Municipal & County	CFT - Hobbs	THE STATE	\$24,901.92

\$51,008.47





Combined Fuel Tax Distribution Report

Revenue Period:

Oct-2019

Amount

CFT - Hope

Source Destination

Municipal Road CFT - Hope

\$417.00

\$417.00





Combined Fuel Tax Distribution Report

Revenue Period:

Oct-2019

\$454.73

CFT - House

<u>Source</u>	Destination		<u>Amount</u>
Municipal Road	CFT - House		\$417.00
Municipal & County	CFT - House	WHE STATE	\$37.73
		16 10 0 0 0	





Combined Fuel Tax Distribution Report

Revenue Period:

Oct-2019

\$482.41

CFT - Hurley

<u>Source</u>	<u>Destination</u>		<u>Amount</u>
Municipal Road	CFT - Hurley		\$417.00
Municipal & County	CFT - Hurley	THE STATE	\$65.41
		16 10 0 000	





Combined Fuel Tax Distribution Report

Revenue Period:

Oct-2019

CFT - Jal

<u>Source</u>	Destination		<u>Amount</u>
Municipal Road	CFT - Jal		\$3,152.29
Municipal & County	CFT - Jal	THE STATE	\$1,198.54
CFT - Jal	Finance Authority	(4) A Q A (%)	-\$2,713.48
	/.	J/H) = [\$1,637.35



Combined Fuel Tax Distribution Report

Revenue Period:

Oct-2019

CFT - Jemez Springs

<u>Amount</u>		<u>Destination</u>	<u>Source</u>
\$417.00		CFT - Jemez Springs	Municipal Road
\$4.18	THE STATE	CFT - Jemez Springs	Municipal & County





Combined Fuel Tax Distribution Report

Revenue Period:

Oct-2019

\$6,716.73

CFT - Kirtland

<u>Source</u>	<u>Destination</u>	<u>Amount</u>
Municipal Road	CFT - Kirtland	\$2,405.10
Municipal & County	CFT - Kirtland	\$4,311.63
	16 6 0 0	. O. \





Combined Fuel Tax Distribution Report

Revenue Period:

Oct-2019

\$493.75

CFT - Lake Arthur

<u>Source</u>	Destination		<u>Amount</u>
Municipal Road	CFT - Lake Arthur		\$417.00
Municipal & County	CFT - Lake Arthur	THE STATE	\$76.75
		1: 6 0 0 0)	



Combined Fuel Tax Distribution Report

Revenue Period:

Oct-2019

CFT - Las Cruces

<u>Source</u>	Destination		<u>Amount</u>
Municipal Road	CFT - Las Cruces		\$50,126.24
Municipal & County	CFT - Las Cruces	WHE STATE	\$90,826.07

\$140,952.31





Combined Fuel Tax Distribution Report

Revenue Period:

Oct-2019

CFT - Las Vegas

Source	<u>Destination</u>		<u>Amount</u>
Municipal Road	CFT - Las Vegas		\$12,315.49
Municipal & County	CFT - Las Vegas	THE STATE	\$15,863.23
		1. 16 0 0	





Combined Fuel Tax Distribution Report

Revenue Period:

Oct-2019

CFT - Lea County

SourceDestinationAmountMunicipal & CountyCFT - Lea County\$683.77County RoadCFT - Lea County\$25,734.62

\$26,418.39





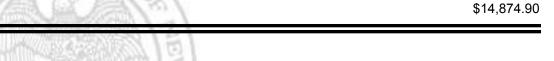
Combined Fuel Tax Distribution Report

Revenue Period:

Oct-2019

CFT - Lincoln County

<u>Source</u>	<u>Destination</u>		<u>Amount</u>
Municipal & County	CFT - Lincoln County		\$2,855.21
County Road	CFT - Lincoln County	THE STATE	\$12,019.69





Combined Fuel Tax Distribution Report

Revenue Period:

Oct-2019

CFT - Logan

<u>Source</u>	Destination		<u>Amount</u>
Municipal Road	CFT - Logan		\$948.89
Municipal & County	CFT - Logan	THE STATE	\$616.71

\$1,565.60





Combined Fuel Tax Distribution Report

Revenue Period:

Oct-2019

CFT - Lordsburg

<u>Source</u>	<u>Destination</u>		<u>Amount</u>
Municipal Road	CFT - Lordsburg		\$6,266.77
Municipal & County	CFT - Lordsburg	THE STATE	\$8,811.62

\$15,078.39





Combined Fuel Tax Distribution Report

Revenue Period:

Oct-2019

CFT - Los Alamos City/County

<u>Source</u>	Destination		<u>Amount</u>
Municipal Road	CFT - Los Alamos City/County	JE STATE	\$4,412.51
Municipal & County	CFT - Los Alamos City/County		\$14,627.74
County Road	CFT - Los Alamos City/County	7年最高	\$4,523.14
	(Li		\$23,563.39



Combined Fuel Tax Distribution Report

Revenue Period:

Oct-2019

CFT - Los Lunas

<u>Source</u>	<u>Destination</u>		<u>Amount</u>
Municipal Road	CFT - Los Lunas		\$14,158.64
Municipal & County	CFT - Los Lunas	WHE STATE	\$19,302.49

\$33,461.13



Combined Fuel Tax Distribution Report

Revenue Period:

Oct-2019

CFT - Los Ranchos de Alb.

<u>Source</u>	<u>Destination</u>	<u>Ar</u>	<u>mount</u>
Municipal Road	CFT - Los Ranchos de Alb.		\$763.92
Municipal & County	CFT - Los Ranchos de Alb.		\$226.24
	/4		¢000.46





Combined Fuel Tax Distribution Report

Revenue Period:

Oct-2019

\$6,280.18

CFT - Loving

<u>Source</u>	Destination		<u>Amount</u>
Municipal Road	CFT - Loving		\$2,921.90
Municipal & County	CFT - Loving	THE STATE	\$3,358.28
		16 10 0 0 0 O	





Combined Fuel Tax Distribution Report

Revenue Period:

Oct-2019

\$8,540.43

CFT - Lovington

<u>Source</u>	Destination		<u>Amount</u>
Municipal Road	CFT - Lovington		\$5,494.16
Municipal & County	CFT - Lovington	HE STATE	\$3,046.27
		16 6 0 DO	





Combined Fuel Tax Distribution Report

Revenue Period:

Oct-2019

CFT - Luna County

<u>Source</u> County Road **Destination**

CFT - Luna County

Amount

\$24,632.98

\$24,632.98





Combined Fuel Tax Distribution Report

Revenue Period:

Oct-2019

CFT - Magdalena

<u>Source</u>	Destination		<u>Amount</u>
Municipal Road	CFT - Magdalena		\$417.00
Municipal & County	CFT - Magdalena	THE STATE	\$537.70
		18 A O A SA	\$054.70



Combined Fuel Tax Distribution Report

Revenue Period:

Oct-2019

CFT - Maxwell

<u>Source</u>	Destination		<u>Amount</u>
Municipal Road	CFT - Maxwell		\$417.00
Municipal & County	CFT - Maxwell	THE STATE	\$216.71
		18/0 0 000	



Combined Fuel Tax Distribution Report

Revenue Period:

Oct-2019

\$30,221.79

CFT - McKinley County

<u>Source</u>	<u>Destination</u>	<u>Amount</u>
Municipal & County	CFT - McKinley County	\$12,360.95
County Road	CFT - McKinley County	\$17,860.84
	16 10 0 00 00	



Combined Fuel Tax Distribution Report

Revenue Period:

Oct-2019

CFT - Melrose

<u>Source</u>	<u>Destination</u>		<u>Amount</u>
Municipal Road	CFT - Melrose		\$610.36
Municipal & County	CFT - Melrose	THE STATE	\$400.45

\$1,010.81





Combined Fuel Tax Distribution Report

Revenue Period:

Oct-2019

CFT - Mesilla

SourceDestinationAmountMunicipal RoadCFT - Mesilla\$417.00

\$417.00





Combined Fuel Tax Distribution Report

Revenue Period:

Oct-2019

CFT - Milan

<u>Source</u>	<u>Destination</u>		<u>Amount</u>
Municipal Road	CFT - Milan		\$4,344.68
Municipal & County	CFT - Milan	THE STATE	\$6,054.77

\$10,399.45





Combined Fuel Tax Distribution Report

Revenue Period:

Oct-2019

CFT - Mora County

<u>Source</u>	<u>Destination</u>		<u>Amount</u>
Municipal & County	CFT - Mora County		\$590.47
County Road	CFT - Mora County	THE STATE	\$5,906.10
CFT - Mora County	Finance Authority	8 A G A S	-\$2,485.92
	/.	3/H3/4/4/2\	\$4,010.65



Combined Fuel Tax Distribution Report

Revenue Period:

Oct-2019

CFT - Moriarty

<u>Source</u>	<u>Destination</u>		<u>Amount</u>
Municipal Road	CFT - Moriarty		\$9,589.40
Municipal & County	CFT - Moriarty	THE STATE	\$11,480.76

\$21,070.16





Combined Fuel Tax Distribution Report

Revenue Period:

Oct-2019

<u>CFT - Mosquero (Harding&San Miguel)</u>

<u>Source</u> Municipal Road <u>Destination</u>

CFT - Mosquero (Harding&San Miguel)

<u>Amount</u>

\$417.00

\$417.00



Combined Fuel Tax Distribution Report

Revenue Period:

Oct-2019

CFT - Mountainair

<u>Source</u>	<u>Destination</u>		<u>Amount</u>
Municipal Road	CFT - Mountainair		\$802.31
Municipal & County	CFT - Mountainair	RHE STATE	\$908.76

\$1,711.07





Combined Fuel Tax Distribution Report

Revenue Period:

Oct-2019

CFT - Otero County

<u>Source</u>	<u>Destination</u>		<u>Amount</u>
Municipal & County	CFT - Otero County		\$3,010.98
County Road	CFT - Otero County	THE STATE	\$27,755.48





Combined Fuel Tax Distribution Report

Revenue Period:

Oct-2019

CFT - Pecos

<u>Source</u>	<u>Destination</u>		<u>Amount</u>
Municipal Road	CFT - Pecos		\$417.00
Municipal & County	CFT - Pecos	THE STATE	\$938.02

\$1,355.02





Combined Fuel Tax Distribution Report

Revenue Period:

Oct-2019

CFT - Peralta (City)

<u>Source</u>	Destination		<u>Amount</u>
Municipal Road	CFT - Peralta (City)		\$1,008.73
Municipal & County	CFT - Peralta (City)	THE STATE	\$2,078.14
	/:	4 A B A SA	\$3.086.87



Combined Fuel Tax Distribution Report

Revenue Period:

Oct-2019

\$6,885.57

CFT - Portales

<u>Source</u>	Destination		<u>Amount</u>
Municipal Road	CFT - Portales		\$4,696.67
Municipal & County	CFT - Portales	THE STATE	\$2,188.90



County Road

Combined Fuel Tax Distribution Report

Revenue Period:

Oct-2019

CFT - Quay County

Source Destination

Municipal & County CFT - Quay County

CFT - Quay County

\$16,886.91

\$1,567.39

\$15,319.52

Amount



Combined Fuel Tax Distribution Report

Revenue Period:

Oct-2019

\$2,431.21

CFT - Questa

<u>Source</u>	Destination		<u>Amount</u>
Municipal Road	CFT - Questa		\$850.09
Municipal & County	CFT - Questa	THE STATE	\$1,581.12
		12 10 0 000	





Combined Fuel Tax Distribution Report

Revenue Period:

Oct-2019

CFT - Raton

<u>Source</u>	<u>Destination</u>		<u>Amount</u>
Municipal Road	CFT - Raton		\$7,812.80
Municipal & County	CFT - Raton	WHE STATE	\$11,724.80

\$19,537.60





Combined Fuel Tax Distribution Report

Revenue Period:

Oct-2019

CFT - Red River

<u>Source</u>	<u>Destination</u>		<u>Amount</u>
Municipal Road	CFT - Red River		\$417.00
Municipal & County	CFT - Red River	THE STATE	\$661.64

\$1,078.64





Combined Fuel Tax Distribution Report

Revenue Period:

Oct-2019

CFT - Reserve

<u>Source</u>	Destination		<u>Amount</u>
Municipal Road	CFT - Reserve		\$417.00
Municipal & County	CFT - Reserve	THE STATE	\$749.14







Combined Fuel Tax Distribution Report

Revenue Period:

Oct-2019

CFT - Rio Arriba County

SourceDestinationAmountMunicipal & CountyCFT - Rio Arriba County\$2,843.97County RoadCFT - Rio Arriba County\$15,166.05

\$18,010.02





Combined Fuel Tax Distribution Report

Revenue Period:

Oct-2019

CFT - Rio Communities

<u>Amount</u>		<u>Destination</u>	<u>Source</u>
\$1,217.38		CFT - Rio Communities	Municipal Road
\$996.03	THE STATE	CFT - Rio Communities	Municipal & County

\$2,213.41





Combined Fuel Tax Distribution Report

Revenue Period:

Oct-2019

<u>CFT - Rio</u> <u>Rancho-Sandoval&Bernalillo</u>

<u>Source</u>	Destination		<u>Amount</u>
Municipal Road	CFT - Rio Rancho-Sandoval&Bernalillo	THE STATE	\$20,775.87
Municipal & County	CFT - Rio Rancho-Sandoval&Bernalillo		\$29,219.46
	121		



Combined Fuel Tax Distribution Report

Revenue Period:

Oct-2019

CFT - Roosevelt County

<u>Source</u> County Road **Destination**

CFT - Roosevelt County

<u>Amount</u>

\$16,612.64

\$16,612.64





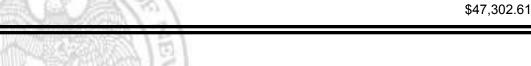
Combined Fuel Tax Distribution Report

Revenue Period:

Oct-2019

CFT - Roswell

Source	Destination		<u>Amount</u>
Municipal Road	CFT - Roswell		\$20,959.05
Municipal & County	CFT - Roswell	HE STATE	\$26,343.56
		16 10 0 0 0 O	





Combined Fuel Tax Distribution Report

Revenue Period:

Oct-2019

CFT - Roy

SourceDestinationAmountMunicipal RoadCFT - Roy\$417.00

\$417.00





Combined Fuel Tax Distribution Report

Revenue Period:

Oct-2019

CFT - Ruidoso

<u>Source</u>	<u>Destination</u>		<u>Amount</u>
Municipal Road	CFT - Ruidoso		\$3,814.67
Municipal & County	CFT - Ruidoso	THE STATE	\$3,026.98





Combined Fuel Tax Distribution Report

Revenue Period:

Oct-2019

CFT - Ruidoso Downs

:		<u>Destination</u>	<u>Destination</u>	<u>Source</u>
		T - Ruidoso Downs	oad CFT - Ruidoso Downs	Municipal Road
	HE STATE	T - Ruidoso Downs	ounty CFT - Ruidoso Downs	Municipal & County
	(A) (A) (A) (A)	I have a second		





Combined Fuel Tax Distribution Report

Revenue Period:

Oct-2019

CFT - San Jon

<u>Source</u>	Destination		<u>Amount</u>
Municipal Road	CFT - San Jon		\$550.28
Municipal & County	CFT - San Jon	THE STATE	\$1,180.68





Combined Fuel Tax Distribution Report

Revenue Period:

Oct-2019

CFT - San Juan County

<u>Source</u>	<u>Destination</u>	<u>Amount</u>
Municipal & County	CFT - San Juan County	\$40,782.28
County Road	CFT - San Juan County	\$27,976.25
	18/A Q	\$68,758.53





Combined Fuel Tax Distribution Report

Revenue Period:

Oct-2019

CFT - San Miguel County

<u>Source</u>	<u>Destination</u>	<u>Amount</u>
Municipal & County	CFT - San Miguel County	\$1,120.06
County Road	CFT - San Miguel County	\$10,150.16

\$11,270.22





Combined Fuel Tax Distribution Report

Revenue Period:

Oct-2019

CFT - San Ysidro

<u>Source</u>	<u>Destination</u>		<u>Amount</u>
Municipal Road	CFT - San Ysidro		\$556.34
Municipal & County	CFT - San Ysidro	RHE STATE	\$1,120.37





Combined Fuel Tax Distribution Report

Revenue Period:

Oct-2019

CFT - Sandoval County

<u>Amount</u>		<u>Destination</u>	<u>Source</u>
\$544.56		CFT - Sandoval County	Municipal & County
\$36,706.32	THE STATE	CFT - Sandoval County	County Road





Combined Fuel Tax Distribution Report

Revenue Period:

Oct-2019

CFT - Santa Clara

<u>Source</u> Municipal Road **Destination**

CFT - Santa Clara

<u>Amount</u>

\$417.00

\$417.00





Combined Fuel Tax Distribution Report

Revenue Period:

Oct-2019

\$96,554.85

CFT - Santa Fe (City)

<u>Source</u>	<u>Destination</u>		<u>Amount</u>
Municipal Road	CFT - Santa Fe (City)		\$37,732.91
Municipal & County	CFT - Santa Fe (City)	THE STATES	\$58,821.94
	/	6 6 6 6 6	



Combined Fuel Tax Distribution Report

Revenue Period:

Oct-2019

\$30,778.89

CFT - Santa Fe County

<u>Amount</u>		<u>Destination</u>	<u>Source</u>
\$2,488.58		CFT - Santa Fe County	Municipal & County
\$28,290.31	THE STATE	CFT - Santa Fe County	County Road
	- 10 0 0		



Combined Fuel Tax Distribution Report

Revenue Period:

Oct-2019

\$17,919.74

CFT - Santa Rosa

<u>Source</u>	<u>Destination</u>		<u>Amount</u>
Municipal Road	CFT - Santa Rosa		\$6,950.59
Municipal & County	CFT - Santa Rosa	HE STATE	\$10,969.15
		(2) (2)	



Combined Fuel Tax Distribution Report

Revenue Period:

Oct-2019

CFT - Sierra County

SourceDestinationAmountMunicipal & CountyCFT - Sierra County\$356.79County RoadCFT - Sierra County\$8,117.42

\$8,474.21





Combined Fuel Tax Distribution Report

Revenue Period:

Oct-2019

CFT - Silver City

<u>Source</u>	<u>Destination</u>		<u>Amount</u>
Municipal Road	CFT - Silver City		\$5,776.37
Municipal & County	CFT - Silver City	WHE STATE	\$8,969.42

\$14,745.79



Combined Fuel Tax Distribution Report

Revenue Period:

Oct-2019

CFT - Socorro (City)

<u>Source</u>	<u>Destination</u>	<u>Amount</u>	
Municipal Road	CFT - Socorro (City)	\$4,	,539.95
Municipal & County	CFT - Socorro (City)	\$5,	,011.81
	/		







Combined Fuel Tax Distribution Report

Revenue Period:

Oct-2019

CFT - Socorro County

<u>Source</u>	Destination	<u>Amount</u>	
Municipal & County	CFT - Socorro County	\$4,2	76.10
County Road	CFT - Socorro County	\$18,0	40.97





Combined Fuel Tax Distribution Report

Revenue Period:

Oct-2019

CFT - Springer

<u>Source</u>	<u>Destination</u>		<u>Amount</u>
Municipal Road	CFT - Springer		\$417.00
Municipal & County	CFT - Springer	THE STATE	\$863.45

\$1,280.45





Combined Fuel Tax Distribution Report

Revenue Period:

Oct-2019

CFT - Sunland Park

<u>Source</u>	Destination	<u>Amount</u>	
Municipal Road	CFT - Sunland Park	\$1,987.06	·k
Municipal & County	CFT - Sunland Park	\$3,394.21	K STATE
		\$5,381.27	(\$ A Q A %)



Combined Fuel Tax Distribution Report

Revenue Period:

Oct-2019

CFT - Taos (City)

<u>Source</u>	<u>Destination</u>		<u>Amount</u>
Municipal Road	CFT - Taos (City)		\$5,870.53
Municipal & County	CFT - Taos (City)	RHE STATE	\$7,204.03





Combined Fuel Tax Distribution Report

Revenue Period:

Oct-2019

CFT - Taos County

<u>Destination</u>		<u>Amount</u>
CFT - Taos County		\$8,108.32
CFT - Taos County	THE STATE	\$10,305.57
	CFT - Taos County	CFT - Taos County

\$18,413.89





Combined Fuel Tax Distribution Report

Revenue Period:

Oct-2019

\$481.80

CFT - Taos Ski Valley

<u>Amount</u>		<u>Destination</u>	<u>Source</u>
\$417.00		CFT - Taos Ski Valley	Municipal Road
\$64.80	WHE STATE	CFT - Taos Ski Valley	Municipal & County





Combined Fuel Tax Distribution Report

Revenue Period:

Oct-2019

CFT - Tatum

<u>Source</u>	<u>Destination</u>		<u>Amount</u>
Municipal Road	CFT - Tatum		\$1,240.22
Municipal & County	CFT - Tatum	THE STATE	\$1,544.40
		18 10 0 0 00	<u> </u>



Combined Fuel Tax Distribution Report

Revenue Period:

Oct-2019

CFT - Texico

<u>Source</u>	<u>Destination</u>		<u>Amount</u>
Municipal Road	CFT - Texico		\$886.55
Municipal & County	CFT - Texico	THE STATE	\$1,322.59
		12 6 0 0 0)	







Combined Fuel Tax Distribution Report

Revenue Period:

Oct-2019

CFT - Tijeras

<u>Source</u>	<u>Destination</u>		<u>Amount</u>
Municipal Road	CFT - Tijeras		\$530.10
Municipal & County	CFT - Tijeras	HE STATE	\$802.11
	18	A Q A %\	\$1,332.21





Combined Fuel Tax Distribution Report

Revenue Period:

Oct-2019

CFT - Torrance County

<u>Amount</u>		<u>Destination</u>	<u>Source</u>
\$2,571.92		CFT - Torrance County	Municipal & County
\$14,358.48	THE STATE	CFT - Torrance County	County Road
	2 2 2 2 2		





Combined Fuel Tax Distribution Report

Revenue Period:

Oct-2019

CFT - Truth or Consequences

<u>Source</u>	<u>Destination</u>	<u>Amount</u>
Municipal Road	CFT - Truth or Consequences	\$2,400.78
Municipal & County	CFT - Truth or Consequences	\$4,964.20
	18 A G A SA	



Combined Fuel Tax Distribution Report

Revenue Period:

Oct-2019

CFT - Tucumcari

<u>Source</u>	Destination		<u>Amount</u>
Municipal Road	CFT - Tucumcari		\$7,057.03
Municipal & County	CFT - Tucumcari	THE STATE	\$8,473.47

\$15,530.50



Combined Fuel Tax Distribution Report

Revenue Period:

Oct-2019

\$6,716.40

CFT - Tularosa

<u>Destination</u>		<u>Amount</u>
CFT - Tularosa		\$1,643.05
CFT - Tularosa	THE STATE	\$5,073.35
	CFT - Tularosa	CFT - Tularosa



Combined Fuel Tax Distribution Report

Revenue Period:

Oct-2019

CFT - Union County

Source

Municipal & County

County Road

Destination

CFT - Union County

CFT - Union County

<u>Amount</u>

\$262.52

\$14,133.77

\$14,396.29





Combined Fuel Tax Distribution Report

Revenue Period:

Oct-2019

CFT - Valencia County

SourceDestinationAmountMunicipal & CountyCFT - Valencia County\$243.83County RoadCFT - Valencia County\$16,676.51

\$16,920.34





Combined Fuel Tax Distribution Report

Revenue Period:

Oct-2019

CFT - Vaughn

<u>Source</u>	<u>Destination</u>		<u>Amount</u>
Municipal Road	CFT - Vaughn		\$1,520.70
Municipal & County	CFT - Vaughn	E STATE	\$1,219.75
	18	1000	\$2,740.45



Combined Fuel Tax Distribution Report

Revenue Period:

Oct-2019

CFT - Virden

SourceDestinationAmountMunicipal RoadCFT - Virden\$417.00

\$417.00





Combined Fuel Tax Distribution Report

Revenue Period:

Oct-2019

CFT - Wagon Mound

<u>Amount</u>		<u>Destination</u>	<u>Source</u>
\$765.62		CFT - Wagon Mound	Municipal Road
\$1,134.49	THE STATE	CFT - Wagon Mound	Municipal & County





Combined Fuel Tax Distribution Report

Revenue Period:

Oct-2019

CFT - Willard

SourceDestinationMunicipal RoadCFT - Willard

<u>Amount</u>

\$417.00

\$417.00





Combined Fuel Tax Distribution Report

Revenue Period:

Oct-2019

\$2,968.93

CFT - Williamsburg

<u>Amount</u>		Destination	<u>Source</u>
\$875.94		CFT - Williamsburg	Municipal Road
\$2,092.99	HE STATE	CFT - Williamsburg	Municipal & County
	1. A A A O		



Combined Fuel Tax Distribution Report

Revenue Period:

Oct-2019

Total: \$2,481,389.52

