

TAXATION REVENUE Combined Fuel Tax Distribution Report






Combined Fuel Tax Distribution Report






Combined Fuel Tax Distribution Report





Combined Fuel Tax Distribution Report



Combined Fuel Tax Distribution Report


TAXATION

M

&

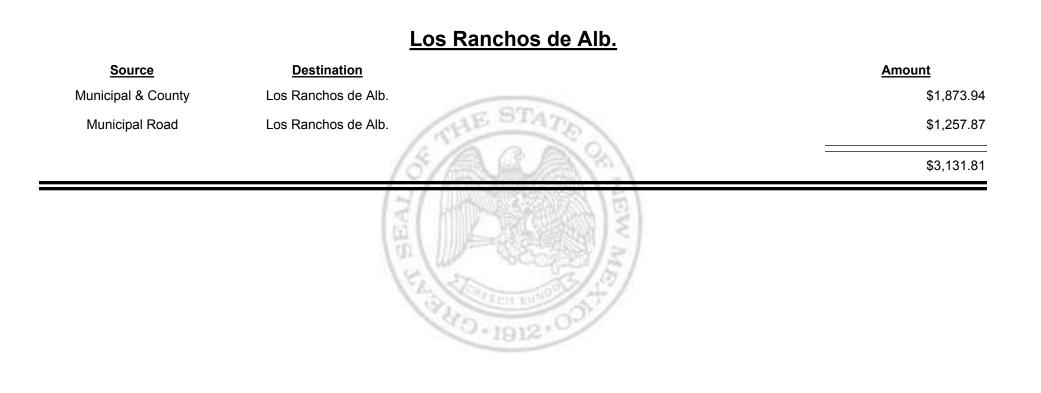
EXICO

UE






Combined Fuel Tax Distribution Report




TAXATION REVENUE Combined Fuel Tax Distribution Report






Combined Fuel Tax Distribution Report




TAXATION &

Combined Fuel Tax Distribution Report



TAXATION REVENUE Combined Fuel Tax Distribution Report




Combined Fuel Tax Distribution Report

TAXATION

ENUE

&

MEXICO




Combined Fuel Tax Distribution Report

TAXATION

&


UE

MEXICO





Combined Fuel Tax Distribution Report



Combined Fuel Tax Distribution Report


TAXATION

M


&

EXICO

UE




TAXATION REVENUE Combined Fuel Tax Distribution Report



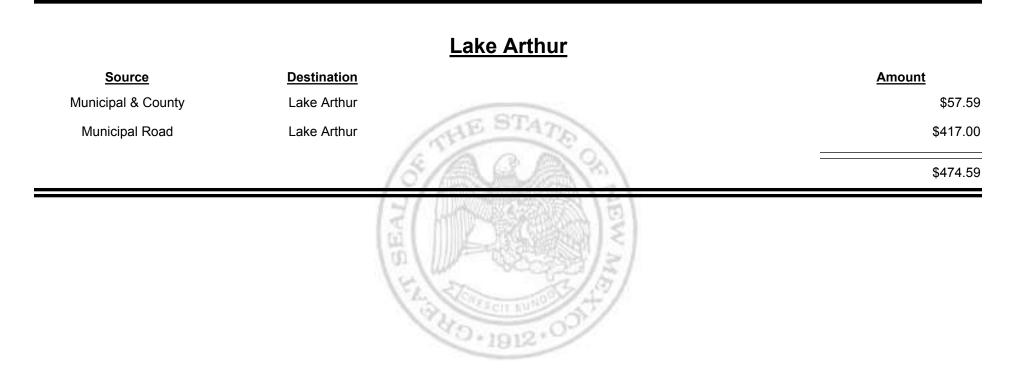


Combined Fuel Tax Distribution Report



Combined Fuel Tax Distribution Report


Revenue Period: Oct-2016



TAXATION REVENUE




Combined Fuel Tax Distribution Report






Combined Fuel Tax Distribution Report




Combined Fuel Tax Distribution Report

Revenue Period: Oct-2016




TAXATION REVENUE N E W M E X I C O

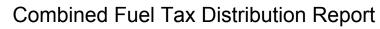
TAXATION REVENUE Combined Fuel Tax Distribution Report




TAXATION &

Combined Fuel Tax Distribution Report













Combined Fuel Tax Distribution Report



TAXATION REVENUE Combined Fuel Tax Distribution Report




Combined Fuel Tax Distribution Report

TAXATION


UE

MEXICO

&



TAXATION REVENUE Combined Fuel Tax Distribution Report




Combined Fuel Tax Distribution Report

TAXATION

&


UE

MEXICO





Combined Fuel Tax Distribution Report






TAXATION

M


&

EXICO


UΕ



TAXATION REVENUE Combined Fuel Tax Distribution Report




TAXATION REVENUE Combined Fuel Tax Distribution Report




TAXATION &

Combined Fuel Tax Distribution Report




TAXATION REVENUE Combined Fuel Tax Distribution Report






Combined Fuel Tax Distribution Report



Combined Fuel Tax Distribution Report

Revenue Period: Oct-2016




NEW MEXICO

TAXATION


&

Combined Fuel Tax Distribution Report





TAXATION REVENUE Combined Fuel Tax Distribution Report




Combined Fuel Tax Distribution Report

TAXATION

UE


MEXICO

&






Combined Fuel Tax Distribution Report



Combined Fuel Tax Distribution Report

Revenue Period: Oct-2016



TAXATION REVENUE NEW MEXICO


Combined Fuel Tax Distribution Report

TAXATION


&

UE

MEXICO

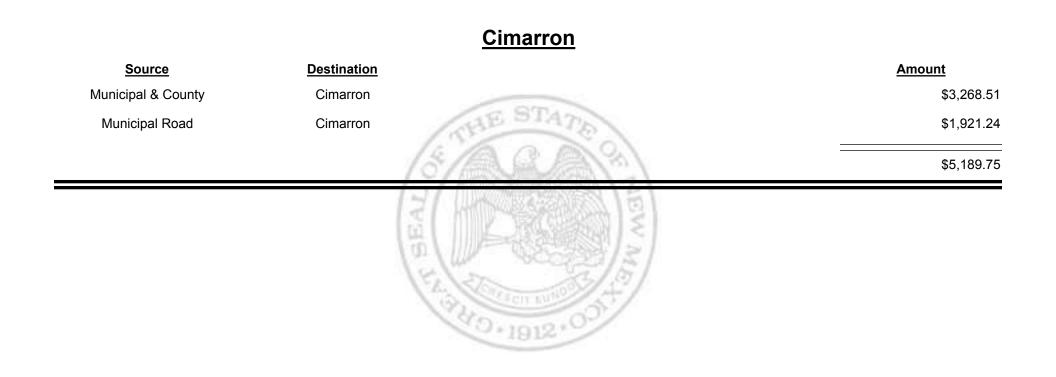


TAXATION REVENUE Combined Fuel Tax Distribution Report

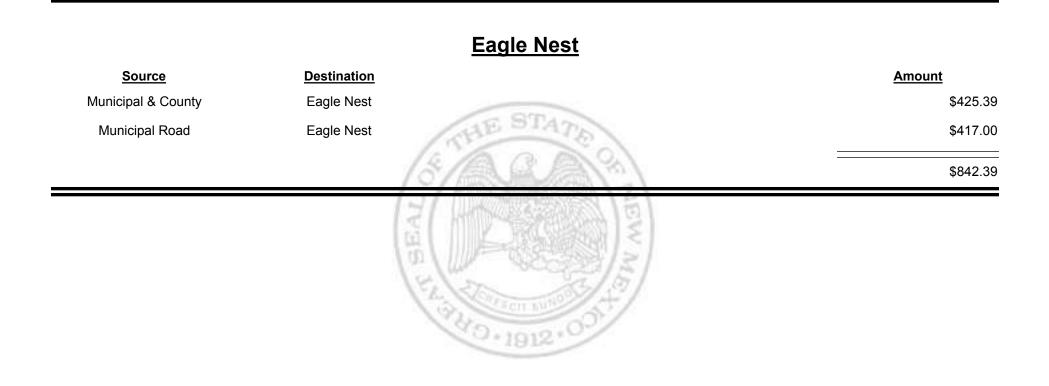


TAXATION &

Combined Fuel Tax Distribution Report




Combined Fuel Tax Distribution Report






TAXATION &

Combined Fuel Tax Distribution Report







Combined Fuel Tax Distribution Report



TAXATION & REVENUE Combined Fuel Tax Distribution Report




Combined Fuel Tax Distribution Report





Combined Fuel Tax Distribution Report

TAXATION REVENUE




Combined Fuel Tax Distribution Report

TAXATION

UE


MEXICO

&






Combined Fuel Tax Distribution Report




TAXATION &

Combined Fuel Tax Distribution Report




Combined Fuel Tax Distribution Report






Combined Fuel Tax Distribution Report





TAXATION REVENUE Combined Fuel Tax Distribution Report




Combined Fuel Tax Distribution Report

TAXATION

ENUE


&

MEXICO





Combined Fuel Tax Distribution Report



Combined Fuel Tax Distribution Report


TAXATION

M

&


EXICO

UE






Combined Fuel Tax Distribution Report





Combined Fuel Tax Distribution Report




Combined Fuel Tax Distribution Report

TAXATION

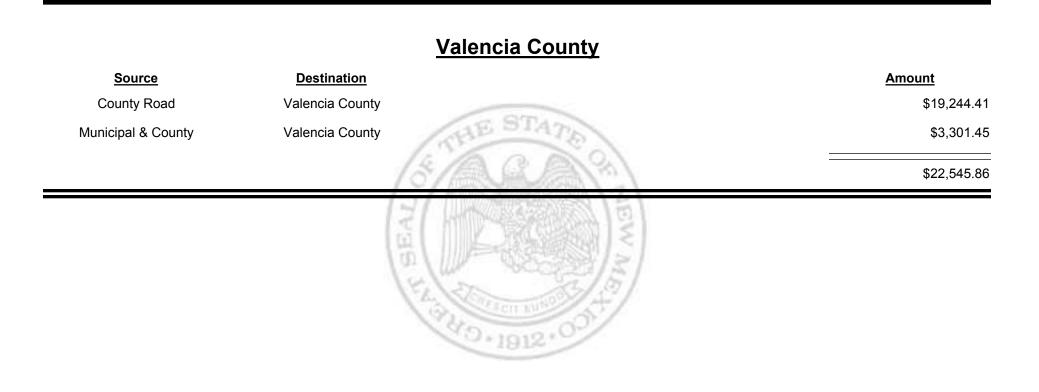
UE

MEXICO

&




TAXATION REVENUE **Combined Fuel Tax Distribution Report**





Combined Fuel Tax Distribution Report




Combined Fuel Tax Distribution Report

TAXATION

&


UE

MEXICO






Combined Fuel Tax Distribution Report




TAXATION REVENUE Combined Fuel Tax Distribution Report






Combined Fuel Tax Distribution Report






Combined Fuel Tax Distribution Report





Combined Fuel Tax Distribution Report



Combined Fuel Tax Distribution Report


TAXATION

M


&

EXICO

UE




TAXATION REVENUE Combined Fuel Tax Distribution Report






Combined Fuel Tax Distribution Report



TAXATION & REVENUE


MEXICO

Combined Fuel Tax Distribution Report





Combined Fuel Tax Distribution Report



Combined Fuel Tax Distribution Report


TAXATION

M


&

EXICO

UΕ




TAXATION REVENUE Combined Fuel Tax Distribution Report





Combined Fuel Tax Distribution Report




Combined Fuel Tax Distribution Report

TAXATION

&

UE

MEXICO






Combined Fuel Tax Distribution Report

Revenue Period: Oct-2016

Source Destination Amount Municipal & County Espanola (Rio Arriba & Santa Fe) \$21,138.00 Municipal Road Espanola (Rio Arriba & Santa Fe) \$10,731.13 Source \$31,869.13




Combined Fuel Tax Distribution Report




TAXATION &

Combined Fuel Tax Distribution Report







Combined Fuel Tax Distribution Report



TAXATION REVENUE Combined Fuel Tax Distribution Report




TAXATION REVENUE Combined Fuel Tax Distribution Report






Combined Fuel Tax Distribution Report




TAXATION REVENUE Combined Fuel Tax Distribution Report




TAXATION &

Combined Fuel Tax Distribution Report






Combined Fuel Tax Distribution Report






Combined Fuel Tax Distribution Report

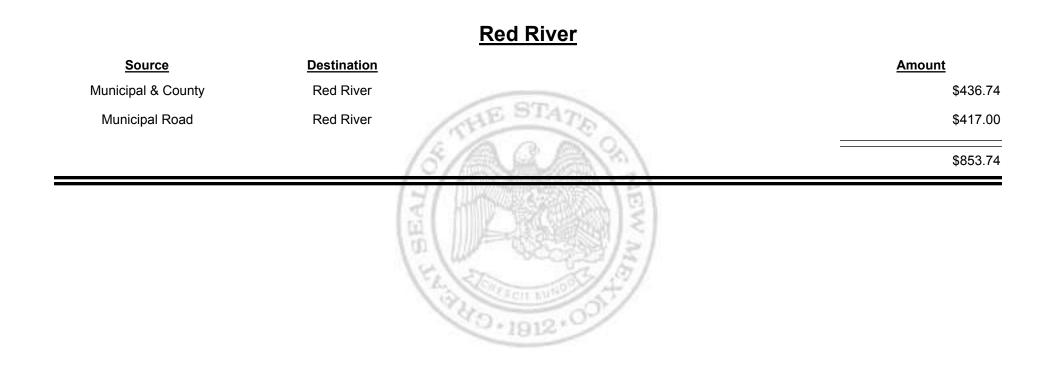


TAXATION REVENUE Combined Fuel Tax Distribution Report






Combined Fuel Tax Distribution Report




TAXATION REVENUE **Combined Fuel Tax Distribution Report**





Combined Fuel Tax Distribution Report






Combined Fuel Tax Distribution Report

Revenue Period: Oct-2016

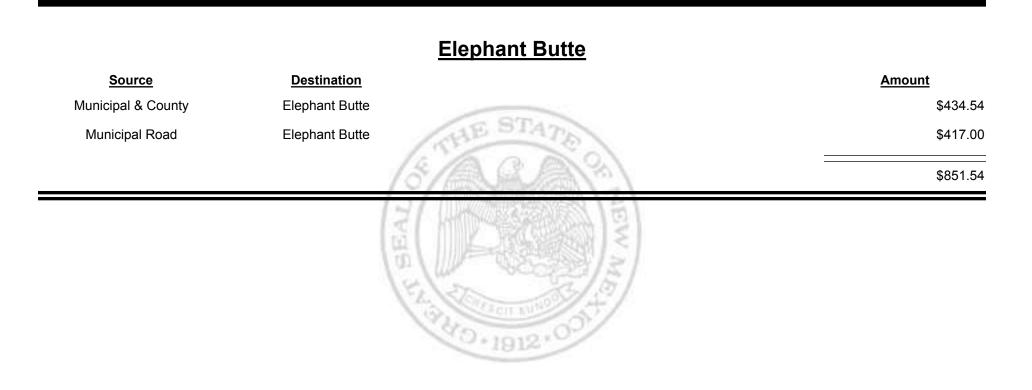
SourceDestinationAmountMunicipal & CountyTruth or Consequences\$2,476.09Municipal RoadTruth or Consequences\$1,594.70\$4,070.79\$4,070.79



Combined Fuel Tax Distribution Report




TAXATION REVENUE Combined Fuel Tax Distribution Report





Combined Fuel Tax Distribution Report




Combined Fuel Tax Distribution Report

TAXATION

&

UΕ

MEXICO



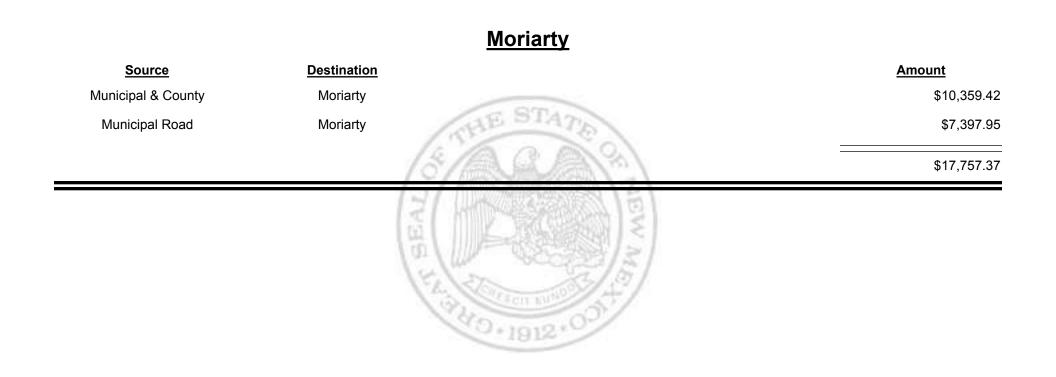
Combined Fuel Tax Distribution Report

TAXATION

&


UE

MEXICO




Combined Fuel Tax Distribution Report

Revenue Period: Oct-2016



TAXATION REVENUE

TAXATION REVENUE Combined Fuel Tax Distribution Report



TAXATION REVENUE Combined Fuel Tax Distribution Report



Combined Fuel Tax Distribution Report


TAXATION

M

&

EXICO

UE



Combined Fuel Tax Distribution Report


TAXATION

M

&

EXICO

UE




Combined Fuel Tax Distribution Report

TAXATION

UE


MEXICO

&






Combined Fuel Tax Distribution Report





Combined Fuel Tax Distribution Report




Combined Fuel Tax Distribution Report

TAXATION

UE

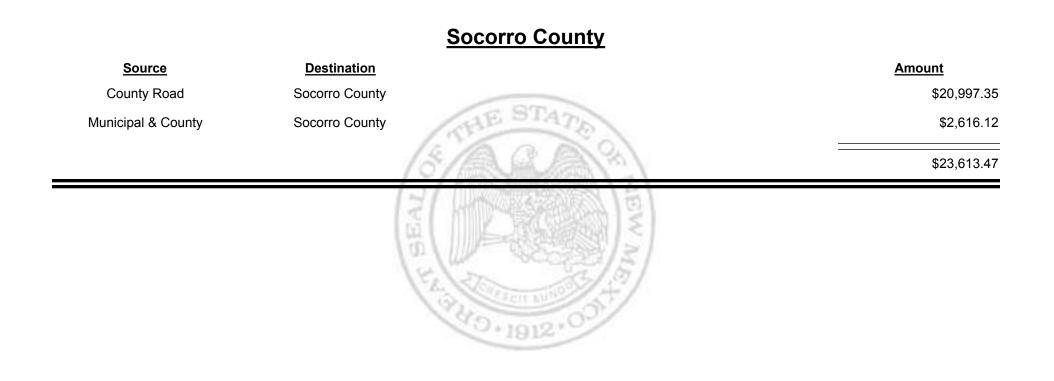
MEXICO

&





Combined Fuel Tax Distribution Report



Com

TAXATION


M

&


EXICO

UE


Combined Fuel Tax Distribution Report




TAXATION & REVENUE Combined Fuel Tax Distribution Report



TAXATION REVENUE **Combined Fuel Tax Distribution Report**




TAXATION REVENUE Combined Fuel Tax Distribution Report




TAXATION &


Combined Fuel Tax Distribution Report



TAXATION REVENUE Combined Fuel Tax Distribution Report




TAXATION REVENUE Combined Fuel Tax Distribution Report






Combined Fuel Tax Distribution Report






Combined Fuel Tax Distribution Report






Combined Fuel Tax Distribution Report






Combined Fuel Tax Distribution Report




TAXATION REVENUE Combined Fuel Tax Distribution Report





Combined Fuel Tax Distribution Report



Combined Fuel Tax Distribution Report


TAXATION

M


&

EXICO


UΕ




TAXATION REVENUE Combined Fuel Tax Distribution Report



TAXATION REVENUE Combined Fuel Tax Distribution Report



Combined Fuel Tax Distribution Report







Combined Fuel Tax Distribution Report

Revenue Period: Oct-2016

Source Destination Amount Municipal & County Corrales (Sandoval & Bernalillo) \$969.86 Municipal Road Corrales (Sandoval & Bernalillo) \$417.00 Municipal Road Sandoval & Bernalillo) \$1,386.86



Combined Fuel Tax Distribution Report


Revenue Period: Oct-2016

Rio Rancho (Sandoval & Bernalillo)


<u>Source</u>	Destination	Amount
Municipal & County	Rio Rancho (Sandoval & Bernalillo)	\$34,894.81
Municipal Road	Rio Rancho (Sandoval & Bernalillo)	\$25,923.07
Rio Rancho (Sandoval & Bernalillo)	Finance Authority	-\$13,554.53
	E D	\$47,263.35
	(E)	



Combined Fuel Tax Distribution Report



TAXATION REVENUE Combined Fuel Tax Distribution Report



Combined Fuel Tax Distribution Report


TAXATION

M

&

EXICO

UE



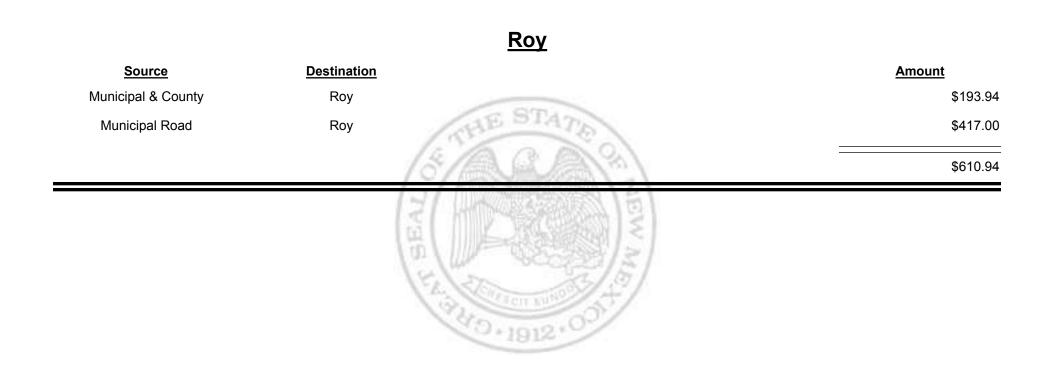
Combined Fuel Tax Distribution Report

TAXATION

&

UE

MEXICO





Combined Fuel Tax Distribution Report

Revenue Period: Oct-2016

Source Destination Amount Municipal & County Mosquero (Harding & San Miguel) \$10.81 Municipal Road Mosquero (Harding & San Miguel) \$417.00 State \$427.81




Combined Fuel Tax Distribution Report

Revenue Period: Oct-2016

Los Alamos City/County

Source	Destination	Amount
County Road	Los Alamos City/County	\$4,506.80
Municipal & County	Los Alamos City/County	\$15,633.11
Municipal Road	Los Alamos City/County	\$5,458.23
		\$25,598.14
	HS 1101100	MME

TAXATION REVENUE **Combined Fuel Tax Distribution Report**




Combined Fuel Tax Distribution Report

TAXATION

&


UE

MEXICO





Combined Fuel Tax Distribution Report





Combined Fuel Tax Distribution Report

<u>Source</u>	Destination	Amount
Payments - FID	Cash	-\$10,062.43
Cash	Payments - FID	\$32,705.19
eneral Fund - FID	Payments - FID	\$291,947.64
Refunds - FID	Payments - FID	\$147.00
Payments - FID	General Fund - FID	-\$120,781.85
Payments - FID	Refunds - FID	-\$299,698.15
	14/20 3/5/	-\$105,742.60




Combined Fuel Tax Distribution Report

	<u>General Fund - FID</u>	
Source	Destination	Amount
General Fund - FID	Payments - FID	-\$291,947.64
Payments - FID	General Fund - FID	\$120,781.85
General Fund - FID	Refunds - FID	-\$3,868.00
	(J/ (1))	-\$175,033.79
	HE LAND IN THE REAL PROPERTY INTO TH	



Combined Fuel Tax Distribution Report






Combined Fuel Tax Distribution Report


Source	Destination	Payments - FTA <u>Amount</u>
Cash	Payments - FTA	\$154,293.70
General Fund - FTA	Payments - FTA	\$3,282.99
Local Government Road (SF) - FTA	Payments - FTA	\$23,441.75
Refunds - FTA	Payments - FTA	\$823.32
State Road (SF) - FTA	Payments - FTA	\$214,100.29
Payments - FTA	Foreign Jurisdictions - FTA	-\$309,430.52
Payments - FTA	General Fund - FTA	-\$2,337.32
Payments - FTA	Local Government Road (SF) - FTA	-\$299.22
Payments - FTA	Refunds - FTA	-\$3,587.08
Payments - FTA	State Road (SF) - FTA	-\$4,776.15
		\$75,511.76

TAXATION REVENUE Combined Fuel Tax Distribution Report





Combined Fuel Tax Distribution Report






Combined Fuel Tax Distribution Report

Revenue Period: Oct-2016

Source Destination Amount Local Government Road (SF) - FTA -\$23,441.75 Payments - FTA Local Government Road (SF) - FTA -\$299.22 -FTA -\$23,142.53




Combined Fuel Tax Distribution Report





Combined Fuel Tax Distribution Report





Combined Fuel Tax Distribution Report

<u>Source</u>	Destination	Amount
Cash	Payments - FTJ	\$4,060.84
Local Government Road (SF) - FTJ	Payments - FTJ	\$4,750.25
State Road (SF) - FTJ	Payments - FTJ	\$45,147.40
Payments - FTJ	Local Government Road (SF) - FTJ	-\$386.58
Payments - FTJ	Refunds - FTJ	-\$9.70
Payments - FTJ	State Road (SF) - FTJ	-\$3,674.26
		\$49,887.95




Combined Fuel Tax Distribution Report

Revenue Period: Oct-2016


Source Destination Amount Local Government Road (SF) - FTJ -\$4,750.25 FTJ FTJ -\$4,750.25 Payments - FTJ Local Government Road (SF) \$386.58 -FTJ -FTJ -\$4,363.67

TAXATION REVENUE Combined Fuel Tax Distribution Report





Combined Fuel Tax Distribution Report





Combined Fuel Tax Distribution Report

