



Combined Fuel Tax Distribution Report






Combined Fuel Tax Distribution Report






Combined Fuel Tax Distribution Report






Combined Fuel Tax Distribution Report



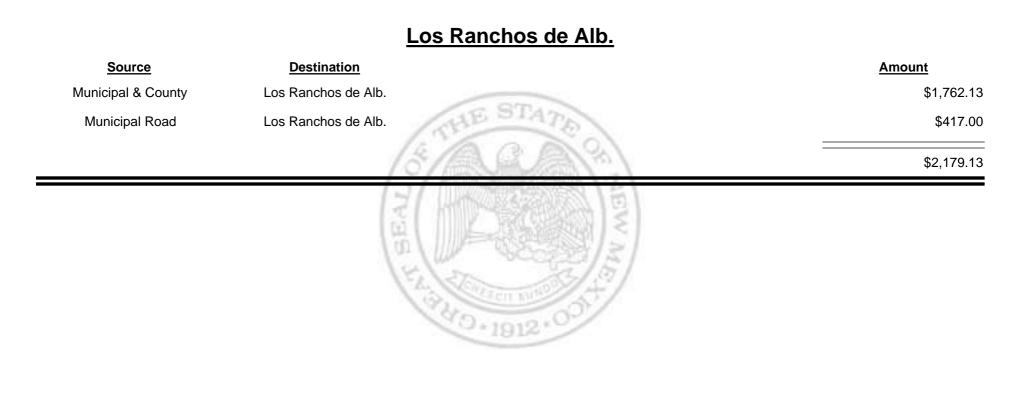


Combined Fuel Tax Distribution Report






Combined Fuel Tax Distribution Report






Combined Fuel Tax Distribution Report






Combined Fuel Tax Distribution Report






Combined Fuel Tax Distribution Report






Combined Fuel Tax Distribution Report






Combined Fuel Tax Distribution Report






Combined Fuel Tax Distribution Report






Combined Fuel Tax Distribution Report






Combined Fuel Tax Distribution Report






Combined Fuel Tax Distribution Report



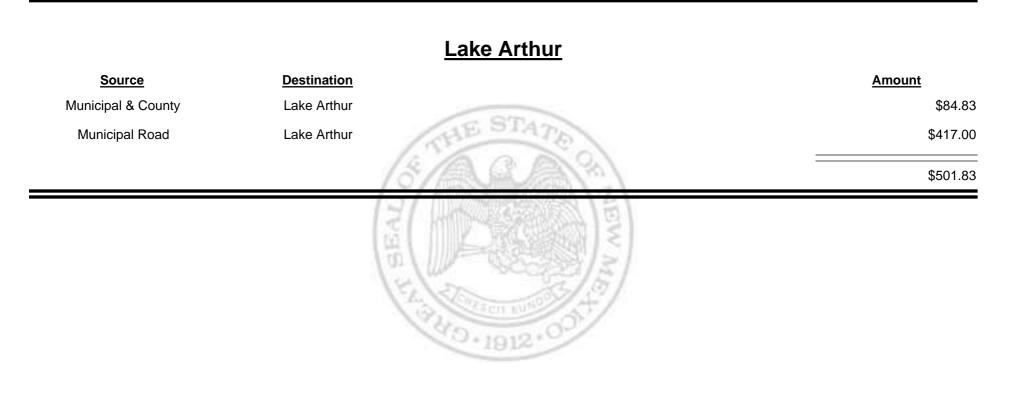


Combined Fuel Tax Distribution Report






Combined Fuel Tax Distribution Report






Combined Fuel Tax Distribution Report






Combined Fuel Tax Distribution Report






Combined Fuel Tax Distribution Report






Combined Fuel Tax Distribution Report






Combined Fuel Tax Distribution Report






Combined Fuel Tax Distribution Report






Combined Fuel Tax Distribution Report






Combined Fuel Tax Distribution Report






Combined Fuel Tax Distribution Report






Combined Fuel Tax Distribution Report






Combined Fuel Tax Distribution Report






Combined Fuel Tax Distribution Report






Combined Fuel Tax Distribution Report






Combined Fuel Tax Distribution Report






Combined Fuel Tax Distribution Report






Combined Fuel Tax Distribution Report






Combined Fuel Tax Distribution Report






Combined Fuel Tax Distribution Report






Combined Fuel Tax Distribution Report






Combined Fuel Tax Distribution Report






Combined Fuel Tax Distribution Report






Combined Fuel Tax Distribution Report






Combined Fuel Tax Distribution Report






Combined Fuel Tax Distribution Report






Combined Fuel Tax Distribution Report






Combined Fuel Tax Distribution Report






Combined Fuel Tax Distribution Report






Combined Fuel Tax Distribution Report






Combined Fuel Tax Distribution Report






Combined Fuel Tax Distribution Report






Combined Fuel Tax Distribution Report






Combined Fuel Tax Distribution Report






Combined Fuel Tax Distribution Report






Combined Fuel Tax Distribution Report






Combined Fuel Tax Distribution Report






Combined Fuel Tax Distribution Report






Combined Fuel Tax Distribution Report






Combined Fuel Tax Distribution Report



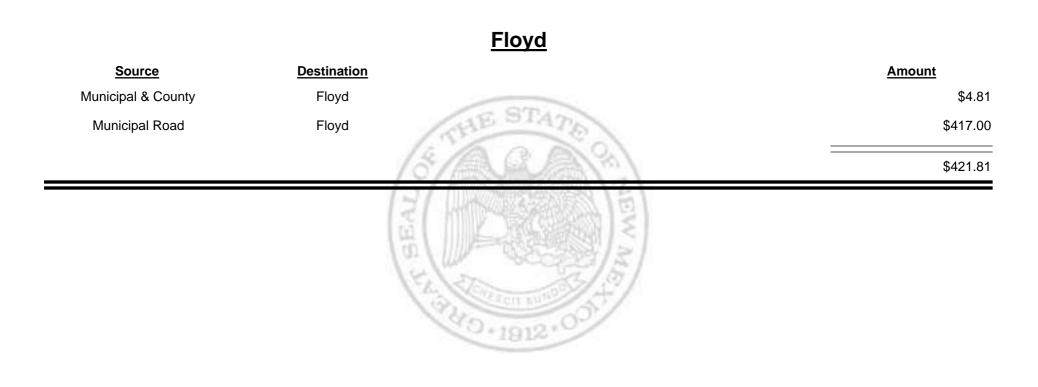


Combined Fuel Tax Distribution Report






Combined Fuel Tax Distribution Report






Combined Fuel Tax Distribution Report






Combined Fuel Tax Distribution Report






Combined Fuel Tax Distribution Report






Combined Fuel Tax Distribution Report



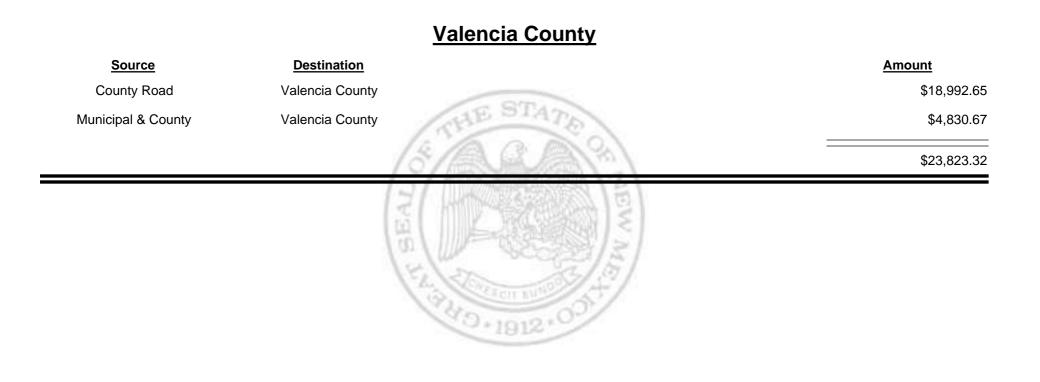


Combined Fuel Tax Distribution Report






Combined Fuel Tax Distribution Report






Combined Fuel Tax Distribution Report






Combined Fuel Tax Distribution Report






Combined Fuel Tax Distribution Report



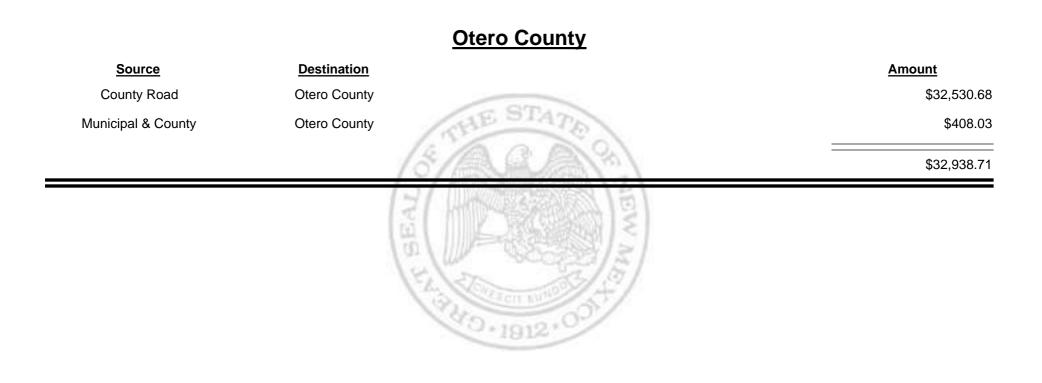


Combined Fuel Tax Distribution Report






Combined Fuel Tax Distribution Report






Combined Fuel Tax Distribution Report






Combined Fuel Tax Distribution Report






Combined Fuel Tax Distribution Report






Combined Fuel Tax Distribution Report






Combined Fuel Tax Distribution Report






Combined Fuel Tax Distribution Report






Combined Fuel Tax Distribution Report






Combined Fuel Tax Distribution Report



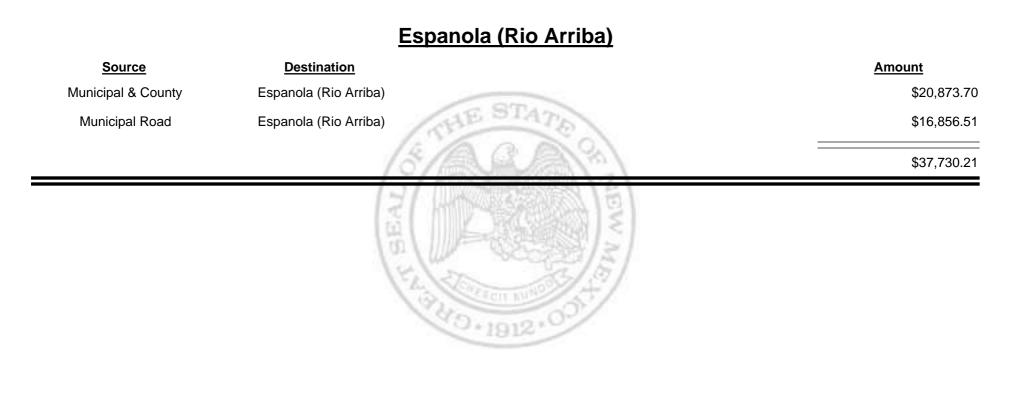


Combined Fuel Tax Distribution Report






Combined Fuel Tax Distribution Report



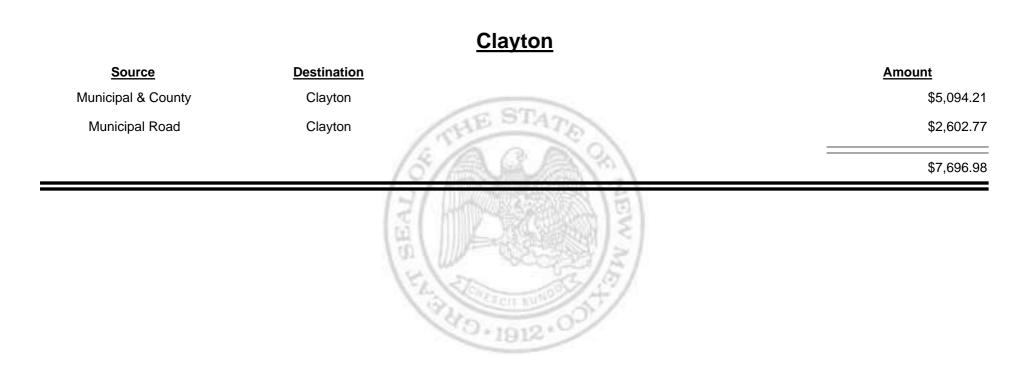


Combined Fuel Tax Distribution Report






Combined Fuel Tax Distribution Report






Combined Fuel Tax Distribution Report






Combined Fuel Tax Distribution Report






Combined Fuel Tax Distribution Report






Combined Fuel Tax Distribution Report






Combined Fuel Tax Distribution Report






Combined Fuel Tax Distribution Report






Combined Fuel Tax Distribution Report






Combined Fuel Tax Distribution Report



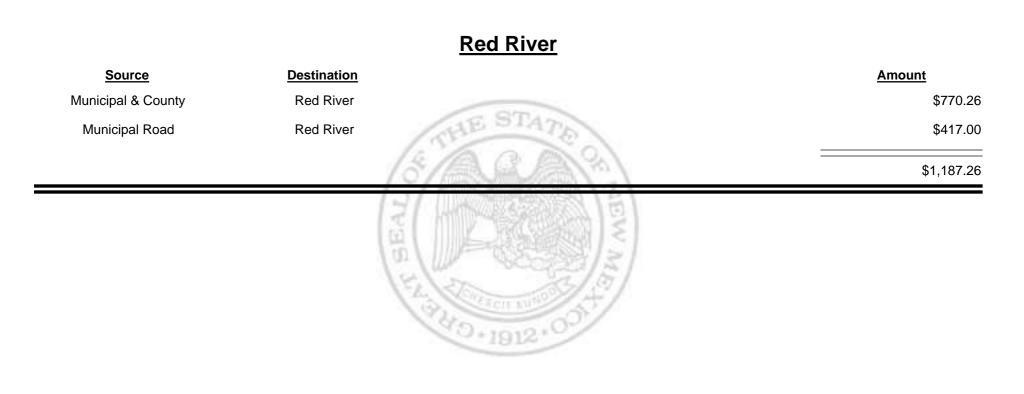


Combined Fuel Tax Distribution Report



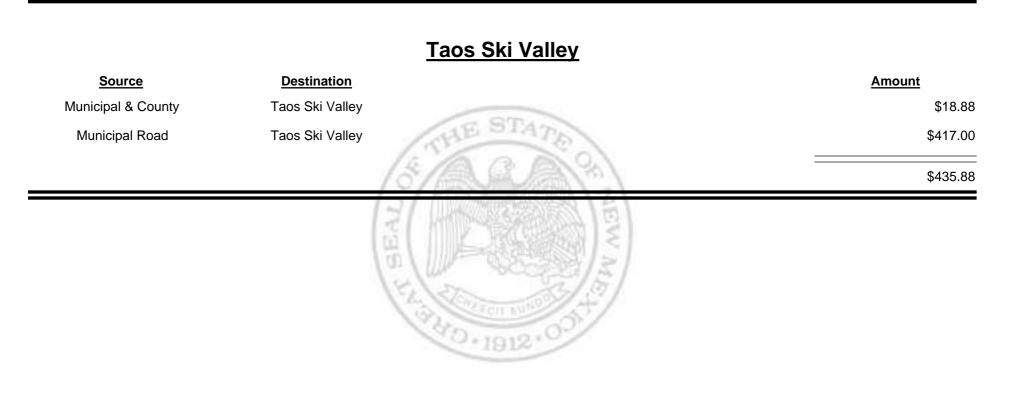


Combined Fuel Tax Distribution Report






Combined Fuel Tax Distribution Report






Combined Fuel Tax Distribution Report






Combined Fuel Tax Distribution Report



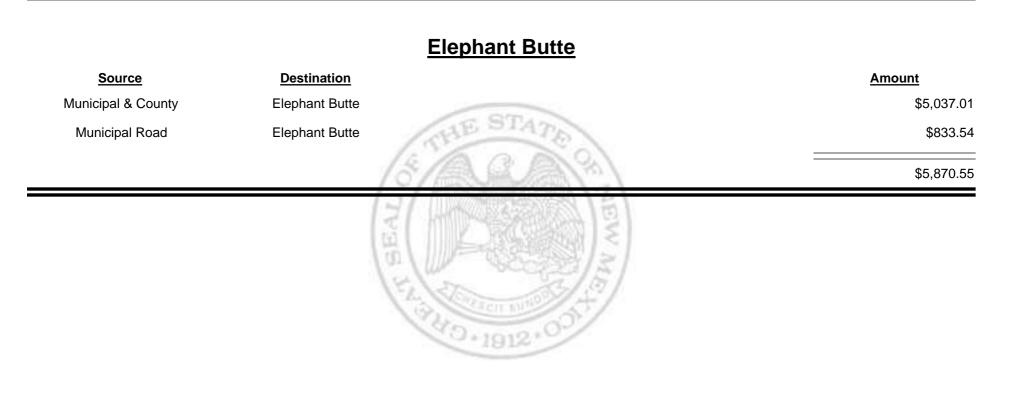


Combined Fuel Tax Distribution Report






Combined Fuel Tax Distribution Report






Combined Fuel Tax Distribution Report



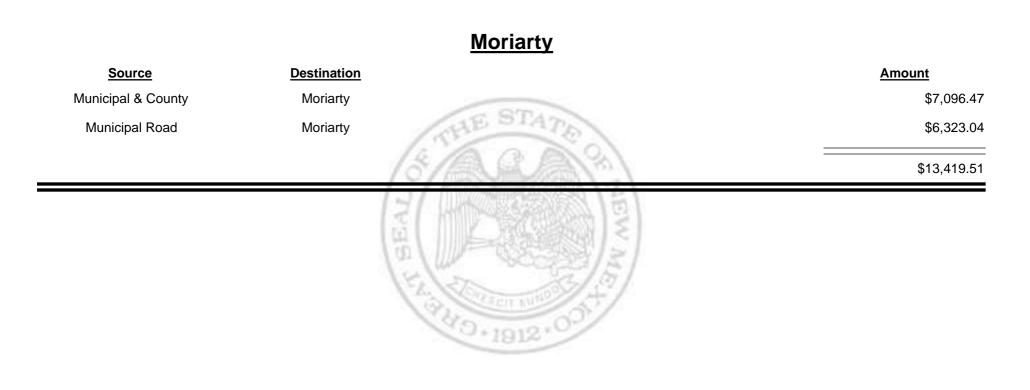


Combined Fuel Tax Distribution Report






Combined Fuel Tax Distribution Report






Combined Fuel Tax Distribution Report






Combined Fuel Tax Distribution Report






Combined Fuel Tax Distribution Report






Combined Fuel Tax Distribution Report






Combined Fuel Tax Distribution Report






Combined Fuel Tax Distribution Report






Combined Fuel Tax Distribution Report






Combined Fuel Tax Distribution Report






Combined Fuel Tax Distribution Report






Combined Fuel Tax Distribution Report






Combined Fuel Tax Distribution Report






Combined Fuel Tax Distribution Report






Combined Fuel Tax Distribution Report






Combined Fuel Tax Distribution Report






Combined Fuel Tax Distribution Report






Combined Fuel Tax Distribution Report






Combined Fuel Tax Distribution Report






Combined Fuel Tax Distribution Report






Combined Fuel Tax Distribution Report






Combined Fuel Tax Distribution Report






Combined Fuel Tax Distribution Report






Combined Fuel Tax Distribution Report






Combined Fuel Tax Distribution Report






Combined Fuel Tax Distribution Report






Combined Fuel Tax Distribution Report






Combined Fuel Tax Distribution Report






Combined Fuel Tax Distribution Report






Combined Fuel Tax Distribution Report



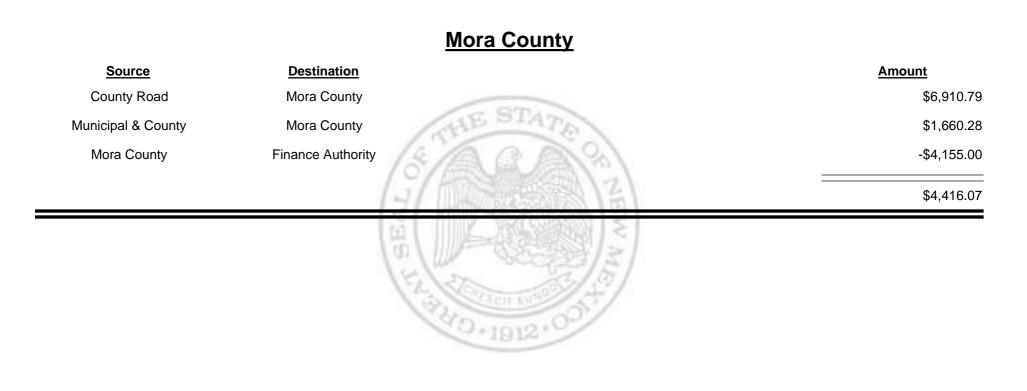


Combined Fuel Tax Distribution Report






Combined Fuel Tax Distribution Report






Combined Fuel Tax Distribution Report






Combined Fuel Tax Distribution Report






Combined Fuel Tax Distribution Report





Combined Fuel Tax Distribution Report





Combined Fuel Tax Distribution Report


Sep-2011 Revenue Period:

Source Destination Amount County Road Los Alamos City/County \$4,303.09 HE ST **Municipal & County** Los Alamos City/County \$16,432.25 Los Alamos City/County Municipal Road \$5,210.17 \$25,945.51 40.1912

Los Alamos City/County




Combined Fuel Tax Distribution Report






Combined Fuel Tax Distribution Report





Combined Fuel Tax Distribution Report





Combined Fuel Tax Distribution Report

	Payments - FID	
Source	Destination	Amount
Cash	Payments - FID	\$3,155,113.89
General Fund - FID	Payments - FID	\$101,519.58
Payments - FID	General Fund - FID	-\$1,745,942.73
Payments - FID	Refunds - FID	-\$180,897.84
	S H Z S R S S	\$1,329,792.90
	42 - 1912 - 00	TE T




New Mexico Taxation and Revenue Department

Combined Fuel Tax Distribution Report

<u>General Fund - FID</u>			
Source	Destination	Amount	
General Fund - FID	Payments - FID	-\$101,519.58	
Payments - FID	General Fund - FID	\$1,745,942.73	
Refunds - FID	General Fund - FID	\$304.00	
General Fund - FID	Refunds - FID	-\$18,933.00	
		\$1,625,794.15	
	1 1 1 1 1 1 1 1 1 1 1 1 1 1 1 1 1 1 1	5	



Combined Fuel Tax Distribution Report





Combined Fuel Tax Distribution Report

