



**Combined Fuel Tax Distribution Report** 






Combined Fuel Tax Distribution Report






**Combined Fuel Tax Distribution Report** 






Combined Fuel Tax Distribution Report



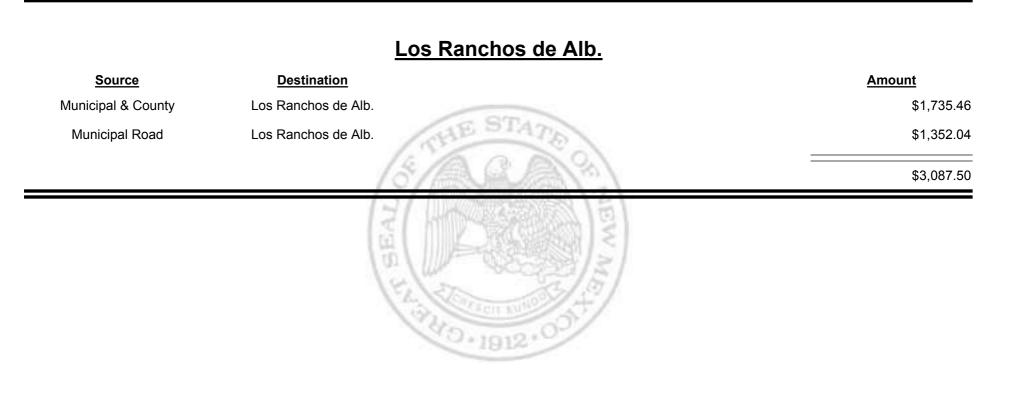


**Combined Fuel Tax Distribution Report** 






**Combined Fuel Tax Distribution Report** 






Combined Fuel Tax Distribution Report






**Combined Fuel Tax Distribution Report** 






**Combined Fuel Tax Distribution Report** 






**Combined Fuel Tax Distribution Report** 






**Combined Fuel Tax Distribution Report** 






**Combined Fuel Tax Distribution Report** 






Combined Fuel Tax Distribution Report






Combined Fuel Tax Distribution Report






**Combined Fuel Tax Distribution Report** 






**Combined Fuel Tax Distribution Report** 






**Combined Fuel Tax Distribution Report** 






Combined Fuel Tax Distribution Report






**Combined Fuel Tax Distribution Report** 



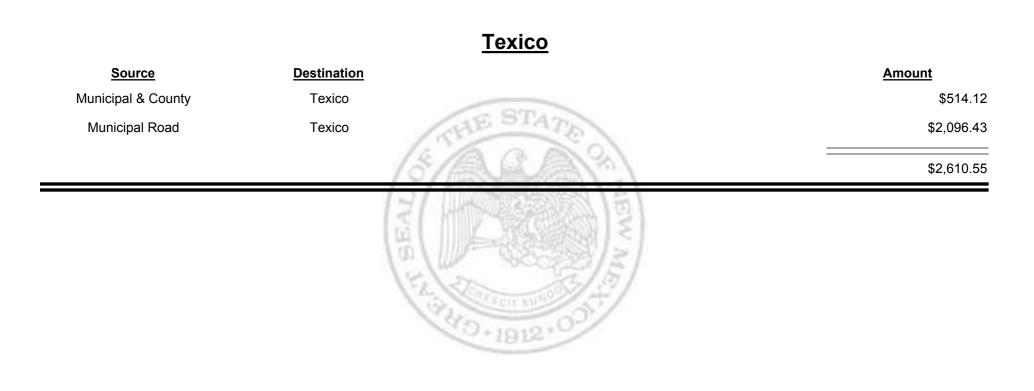


**Combined Fuel Tax Distribution Report** 






**Combined Fuel Tax Distribution Report** 






Combined Fuel Tax Distribution Report






**Combined Fuel Tax Distribution Report** 






Combined Fuel Tax Distribution Report






**Combined Fuel Tax Distribution Report** 






**Combined Fuel Tax Distribution Report** 






**Combined Fuel Tax Distribution Report** 






**Combined Fuel Tax Distribution Report** 






**Combined Fuel Tax Distribution Report** 






Combined Fuel Tax Distribution Report






**Combined Fuel Tax Distribution Report** 






**Combined Fuel Tax Distribution Report** 






**Combined Fuel Tax Distribution Report** 






Combined Fuel Tax Distribution Report






**Combined Fuel Tax Distribution Report** 






Combined Fuel Tax Distribution Report






Combined Fuel Tax Distribution Report






Combined Fuel Tax Distribution Report






**Combined Fuel Tax Distribution Report** 






**Combined Fuel Tax Distribution Report** 






**Combined Fuel Tax Distribution Report** 






**Combined Fuel Tax Distribution Report** 






**Combined Fuel Tax Distribution Report** 






**Combined Fuel Tax Distribution Report** 






Combined Fuel Tax Distribution Report






**Combined Fuel Tax Distribution Report** 






**Combined Fuel Tax Distribution Report** 






**Combined Fuel Tax Distribution Report** 






Combined Fuel Tax Distribution Report






Combined Fuel Tax Distribution Report






Combined Fuel Tax Distribution Report






**Combined Fuel Tax Distribution Report** 






**Combined Fuel Tax Distribution Report** 






**Combined Fuel Tax Distribution Report** 






Combined Fuel Tax Distribution Report






Combined Fuel Tax Distribution Report






Combined Fuel Tax Distribution Report






**Combined Fuel Tax Distribution Report** 






Combined Fuel Tax Distribution Report






**Combined Fuel Tax Distribution Report** 






Combined Fuel Tax Distribution Report



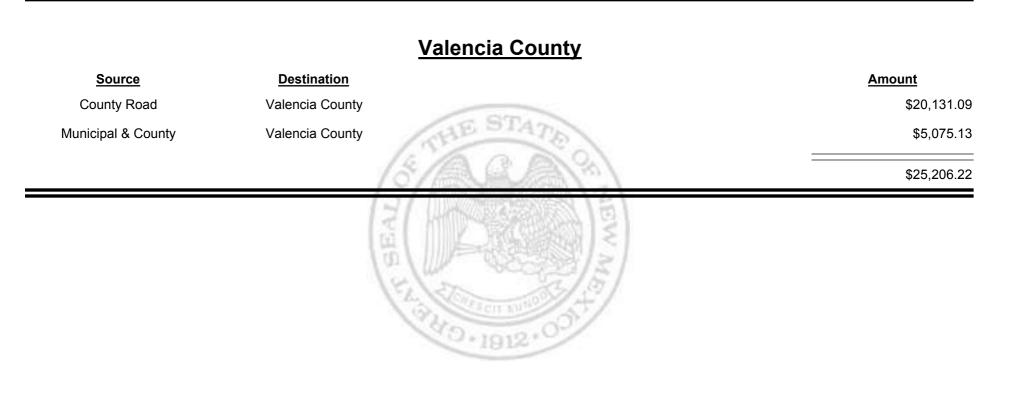


Combined Fuel Tax Distribution Report






Combined Fuel Tax Distribution Report






**Combined Fuel Tax Distribution Report** 






Combined Fuel Tax Distribution Report






Combined Fuel Tax Distribution Report






**Combined Fuel Tax Distribution Report** 






**Combined Fuel Tax Distribution Report** 






**Combined Fuel Tax Distribution Report** 






**Combined Fuel Tax Distribution Report** 






Combined Fuel Tax Distribution Report






**Combined Fuel Tax Distribution Report** 






Combined Fuel Tax Distribution Report






**Combined Fuel Tax Distribution Report** 






**Combined Fuel Tax Distribution Report** 






**Combined Fuel Tax Distribution Report** 



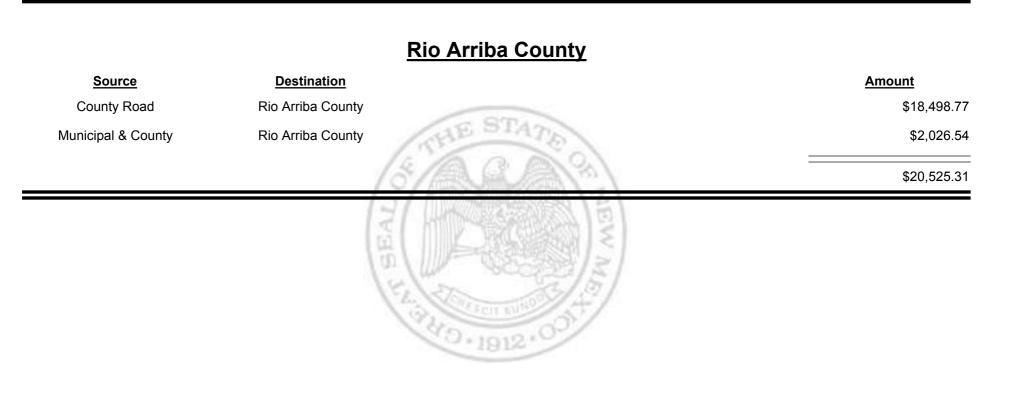


**Combined Fuel Tax Distribution Report** 






Combined Fuel Tax Distribution Report





Combined Fuel Tax Distribution Report






Combined Fuel Tax Distribution Report

Revenue Period: Aug-2015

# Source Destination Amount Municipal & County Espanola (Rio Arriba & Santa Fe) \$20,828.65 Municipal Road Espanola (Rio Arriba & Santa Fe) \$12,909.01 Source \$33,737.66 \$33,737.66

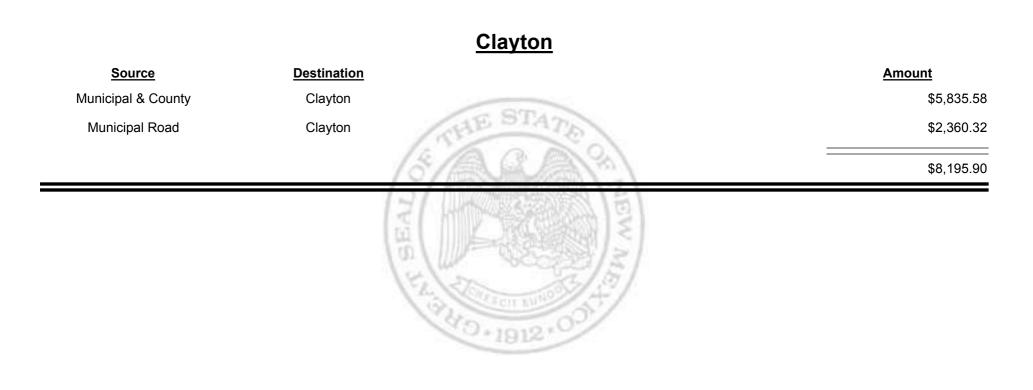


Combined Fuel Tax Distribution Report






**Combined Fuel Tax Distribution Report** 






Combined Fuel Tax Distribution Report






**Combined Fuel Tax Distribution Report** 






Combined Fuel Tax Distribution Report






Combined Fuel Tax Distribution Report






Combined Fuel Tax Distribution Report






**Combined Fuel Tax Distribution Report** 






**Combined Fuel Tax Distribution Report** 






Combined Fuel Tax Distribution Report



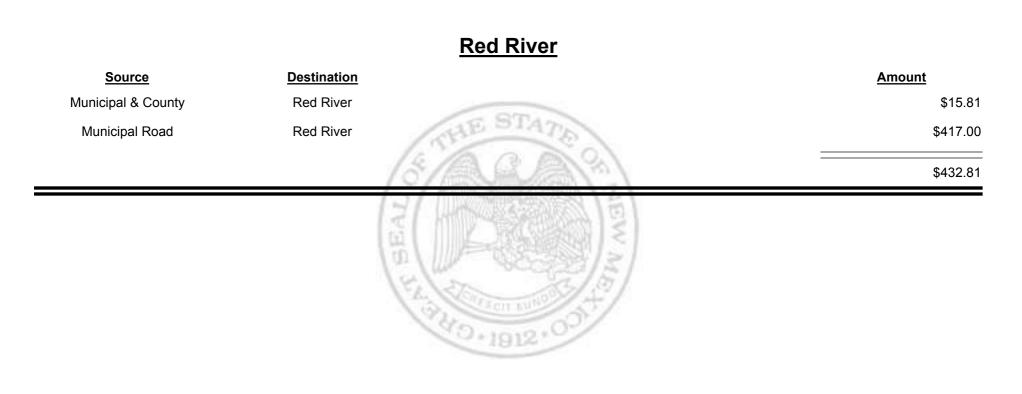


Combined Fuel Tax Distribution Report






**Combined Fuel Tax Distribution Report** 






Combined Fuel Tax Distribution Report






**Combined Fuel Tax Distribution Report** 






Combined Fuel Tax Distribution Report






Combined Fuel Tax Distribution Report






Combined Fuel Tax Distribution Report






Combined Fuel Tax Distribution Report



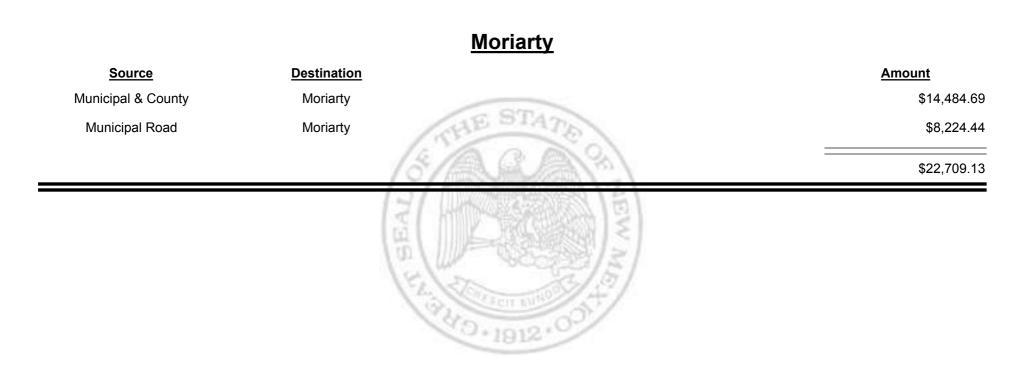


Combined Fuel Tax Distribution Report






Combined Fuel Tax Distribution Report






**Combined Fuel Tax Distribution Report** 






**Combined Fuel Tax Distribution Report** 






Combined Fuel Tax Distribution Report






Combined Fuel Tax Distribution Report






Combined Fuel Tax Distribution Report






Combined Fuel Tax Distribution Report






Combined Fuel Tax Distribution Report






Combined Fuel Tax Distribution Report






**Combined Fuel Tax Distribution Report** 






Combined Fuel Tax Distribution Report






**Combined Fuel Tax Distribution Report** 






**Combined Fuel Tax Distribution Report** 






**Combined Fuel Tax Distribution Report** 






**Combined Fuel Tax Distribution Report** 






**Combined Fuel Tax Distribution Report** 






**Combined Fuel Tax Distribution Report** 



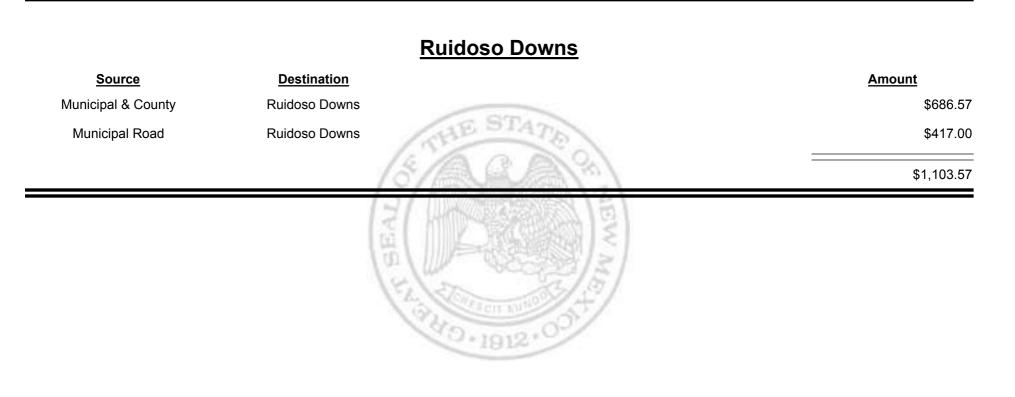


**Combined Fuel Tax Distribution Report** 






**Combined Fuel Tax Distribution Report** 






Combined Fuel Tax Distribution Report






**Combined Fuel Tax Distribution Report** 






**Combined Fuel Tax Distribution Report** 






**Combined Fuel Tax Distribution Report** 






**Combined Fuel Tax Distribution Report** 






**Combined Fuel Tax Distribution Report** 






**Combined Fuel Tax Distribution Report** 






**Combined Fuel Tax Distribution Report** 



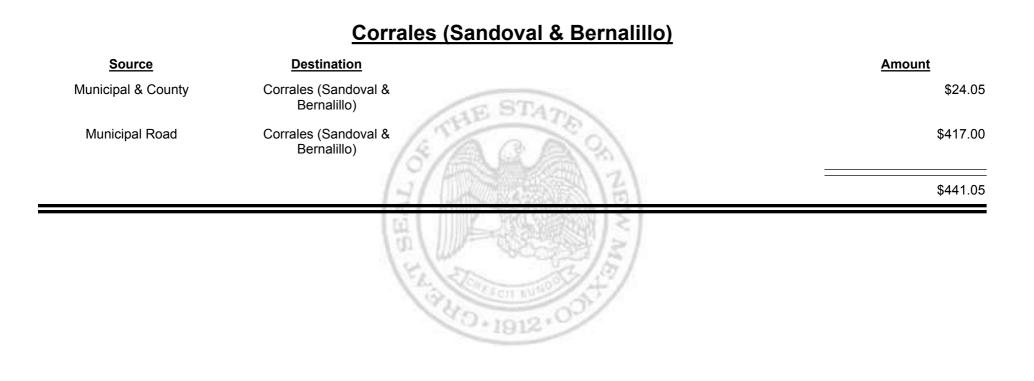


**Combined Fuel Tax Distribution Report** 





Combined Fuel Tax Distribution Report





Combined Fuel Tax Distribution Report


Revenue Period: Aug-2015

#### <u> Rio Rancho (Sandoval & Bernalillo)</u>

<u>Source</u>	Destination	Amount	
Municipal & County	Rio Rancho (Sandoval & Bernalillo)	\$34,101.11	AE STATE
Municipal Road	Rio Rancho (Sandoval & Bernalillo)	\$21,780.97	A C A S
Rio Rancho (Sandoval & Bernalillo)	Finance Authority	-\$13,307.74	
		\$42,574.34	
	1º		FL 3 14 D + 1912 + 00




**Combined Fuel Tax Distribution Report** 






**Combined Fuel Tax Distribution Report** 






**Combined Fuel Tax Distribution Report** 






**Combined Fuel Tax Distribution Report** 





Combined Fuel Tax Distribution Report






Combined Fuel Tax Distribution Report

Revenue Period: Aug-2015

#### Los Alamos City/County Source Destination Amount Los Alamos City/County County Road \$5,512.68 HE ST **Municipal & County** Los Alamos City/County \$18,785.82 Los Alamos City/County Municipal Road \$6,898.08 \$31,196.58 40.1912




**Combined Fuel Tax Distribution Report** 






**Combined Fuel Tax Distribution Report** 





Combined Fuel Tax Distribution Report






Combined Fuel Tax Distribution Report

Payments - FIDCashCashPayments - FIDGeneral Fund - FIDPayments - FIDPayments - FIDGeneral Fund - FID	-\$3,387.0 \$169,925.4 \$140,369.3
General Fund - FID Payments - FID	
O AREA	\$140,369,3
Payments - FID General Fund - FID	
	-\$131,333.8
Payments - FID Refunds - FID	-\$188,934.96
on ment	-\$13,361.03




**Combined Fuel Tax Distribution Report** 





**Combined Fuel Tax Distribution Report** 





Combined Fuel Tax Distribution Report


Revenue Period: Aug-2015

		Payments - FTA
Source	<b>Destination</b>	Amount
Payments - FTA	Cash	-\$127,991.24
Cash	Payments - FTA	\$118,159.60
General Fund - FTA	Payments - FTA	\$18,967.46
Local Government Road (SF) - FTA	Payments - FTA	\$1,203.44
State Road (SF) - FTA	Payments - FTA	\$8,260.95
Payments - FTA	Foreign Jurisdictions - FTA	-\$15,825.69
Payments - FTA	General Fund - FTA	-\$18,436.54
Payments - FTA	Local Government Road (SF) - FTA	-\$99.66
Payments - FTA	Refunds - FTA	-\$10,108.57
Payments - FTA	State Road (SF) - FTA	-\$2,477.19
		-\$28,347.44

#### Devreente




Combined Fuel Tax Distribution Report





Combined Fuel Tax Distribution Report






**Combined Fuel Tax Distribution Report** 






**Combined Fuel Tax Distribution Report** 





Combined Fuel Tax Distribution Report





Combined Fuel Tax Distribution Report

Payments - FTJ				
<u>Source</u>	Destination	Amount		
Cash	Payments - FTJ	\$688,749.17		
Local Government Road (SF) - FTJ	Payments - FTJ	\$0.93		
State Road (SF) - FTJ	Payments - FTJ	\$8.81		
Payments - FTJ	Local Government Road (SF) - FTJ	-\$10,602.05		
Payments - FTJ	Refunds - FTJ	-\$234.55		
Payments - FTJ	State Road (SF) - FTJ	-\$100,763.90		
		\$577,158.41		
		112.12*		




**Combined Fuel Tax Distribution Report** 






**Combined Fuel Tax Distribution Report** 





Combined Fuel Tax Distribution Report





Combined Fuel Tax Distribution Report

