



**Combined Fuel Tax Distribution Report** 






**Combined Fuel Tax Distribution Report** 






**Combined Fuel Tax Distribution Report** 






Combined Fuel Tax Distribution Report






**Combined Fuel Tax Distribution Report** 






Combined Fuel Tax Distribution Report






Combined Fuel Tax Distribution Report






Combined Fuel Tax Distribution Report






**Combined Fuel Tax Distribution Report** 






Combined Fuel Tax Distribution Report






**Combined Fuel Tax Distribution Report** 






**Combined Fuel Tax Distribution Report** 






**Combined Fuel Tax Distribution Report** 






**Combined Fuel Tax Distribution Report** 






Combined Fuel Tax Distribution Report






**Combined Fuel Tax Distribution Report** 






**Combined Fuel Tax Distribution Report** 






Combined Fuel Tax Distribution Report






Combined Fuel Tax Distribution Report



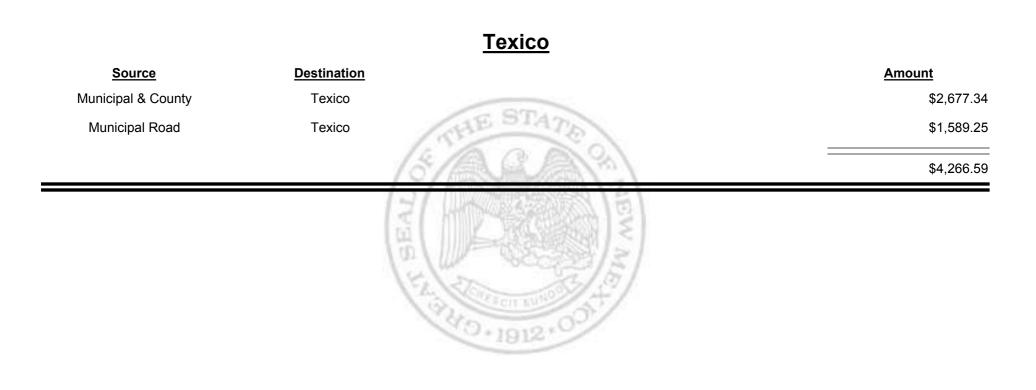


**Combined Fuel Tax Distribution Report** 






Combined Fuel Tax Distribution Report






Combined Fuel Tax Distribution Report






**Combined Fuel Tax Distribution Report** 






**Combined Fuel Tax Distribution Report** 






Combined Fuel Tax Distribution Report






**Combined Fuel Tax Distribution Report** 






**Combined Fuel Tax Distribution Report** 






**Combined Fuel Tax Distribution Report** 






**Combined Fuel Tax Distribution Report** 






Combined Fuel Tax Distribution Report






**Combined Fuel Tax Distribution Report** 



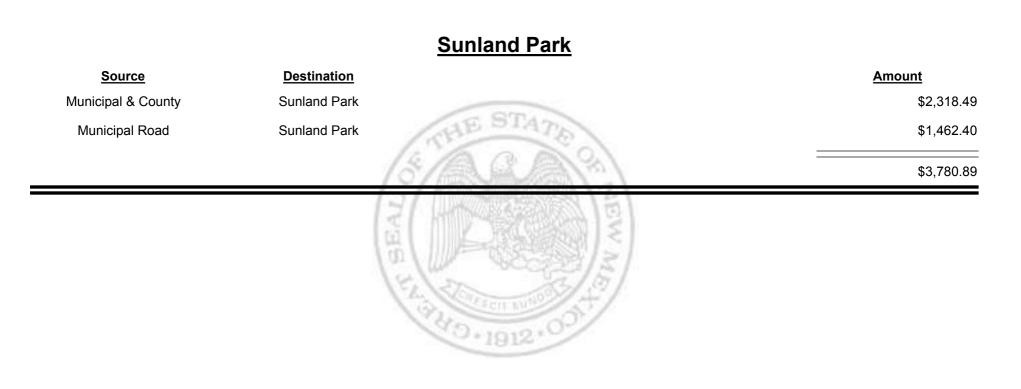


**Combined Fuel Tax Distribution Report** 






**Combined Fuel Tax Distribution Report** 






Combined Fuel Tax Distribution Report






**Combined Fuel Tax Distribution Report** 






**Combined Fuel Tax Distribution Report** 






Combined Fuel Tax Distribution Report






Combined Fuel Tax Distribution Report






Combined Fuel Tax Distribution Report






**Combined Fuel Tax Distribution Report** 






Combined Fuel Tax Distribution Report






**Combined Fuel Tax Distribution Report** 






**Combined Fuel Tax Distribution Report** 






**Combined Fuel Tax Distribution Report** 






**Combined Fuel Tax Distribution Report** 






Combined Fuel Tax Distribution Report






Combined Fuel Tax Distribution Report






Combined Fuel Tax Distribution Report






**Combined Fuel Tax Distribution Report** 






Combined Fuel Tax Distribution Report






Combined Fuel Tax Distribution Report






Combined Fuel Tax Distribution Report






Combined Fuel Tax Distribution Report






Combined Fuel Tax Distribution Report






**Combined Fuel Tax Distribution Report** 



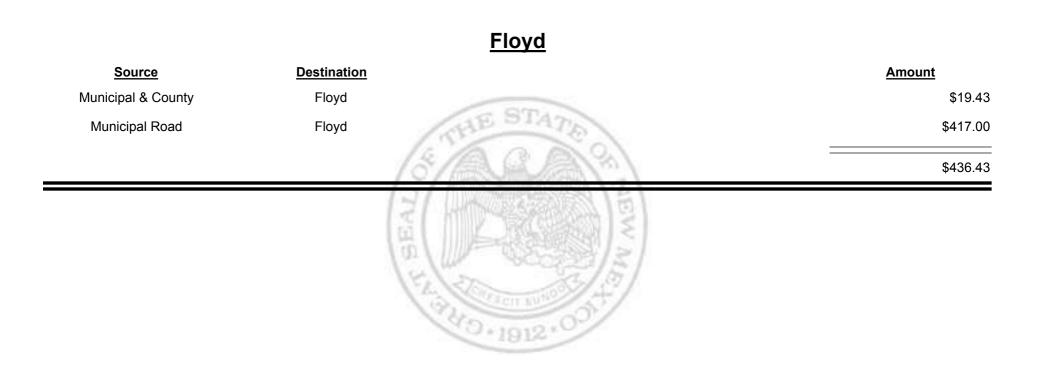


Combined Fuel Tax Distribution Report






**Combined Fuel Tax Distribution Report** 






**Combined Fuel Tax Distribution Report** 






Combined Fuel Tax Distribution Report






Combined Fuel Tax Distribution Report






**Combined Fuel Tax Distribution Report** 






**Combined Fuel Tax Distribution Report** 






Combined Fuel Tax Distribution Report






**Combined Fuel Tax Distribution Report** 






Combined Fuel Tax Distribution Report






Combined Fuel Tax Distribution Report






**Combined Fuel Tax Distribution Report** 






**Combined Fuel Tax Distribution Report** 






**Combined Fuel Tax Distribution Report** 






Combined Fuel Tax Distribution Report






Combined Fuel Tax Distribution Report






**Combined Fuel Tax Distribution Report** 






**Combined Fuel Tax Distribution Report** 






**Combined Fuel Tax Distribution Report** 






**Combined Fuel Tax Distribution Report** 






**Combined Fuel Tax Distribution Report** 





**Combined Fuel Tax Distribution Report** 






Combined Fuel Tax Distribution Report

Revenue Period: Aug-2013

# SourceDestinationMunicipal & CountyEspanola (Rio Arriba & Santa<br/>Fe)Municipal RoadEspanola (Rio Arriba & Santa<br/>Fe)Municipal RoadEspanola (Rio Arriba & Santa<br/>Fe)Sill,111.34




Combined Fuel Tax Distribution Report






**Combined Fuel Tax Distribution Report** 






**Combined Fuel Tax Distribution Report** 






**Combined Fuel Tax Distribution Report** 






Combined Fuel Tax Distribution Report






**Combined Fuel Tax Distribution Report** 






**Combined Fuel Tax Distribution Report** 



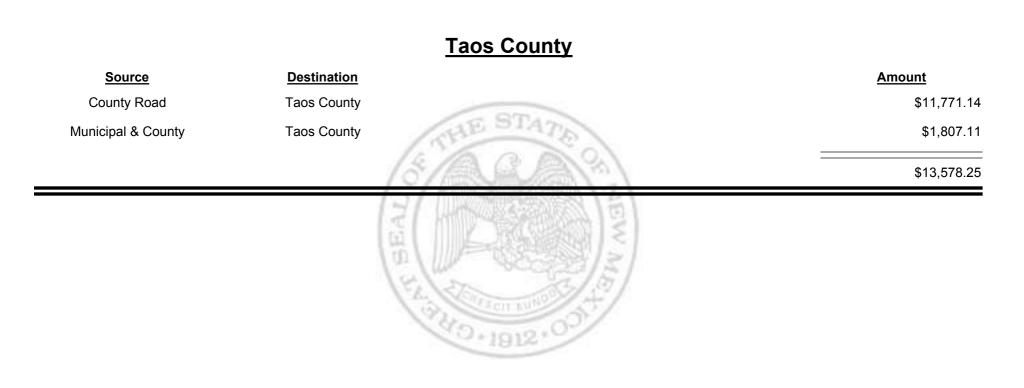


**Combined Fuel Tax Distribution Report** 






**Combined Fuel Tax Distribution Report** 






Combined Fuel Tax Distribution Report



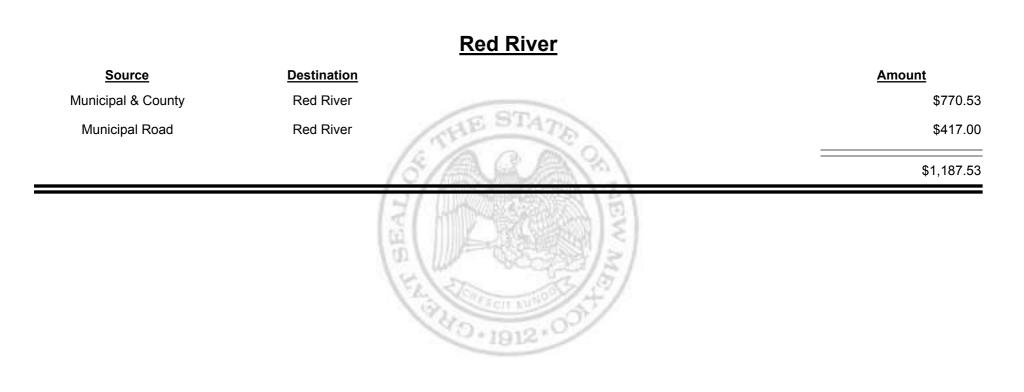


Combined Fuel Tax Distribution Report



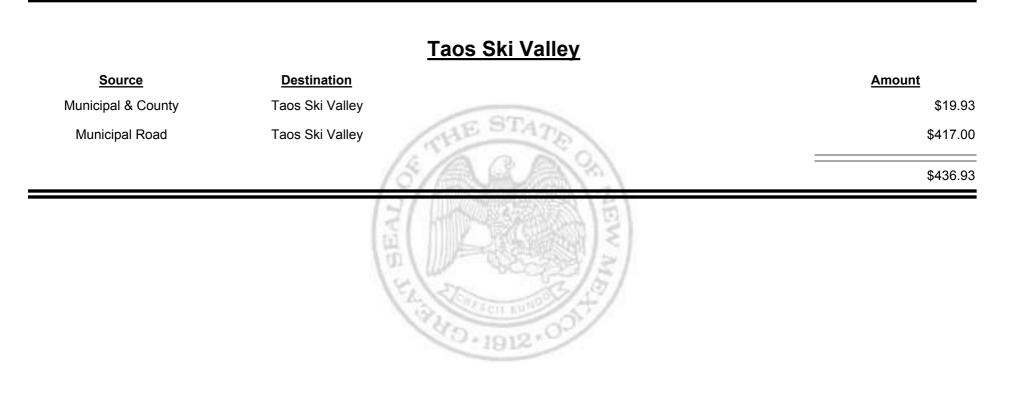


**Combined Fuel Tax Distribution Report** 






**Combined Fuel Tax Distribution Report** 





**Combined Fuel Tax Distribution Report** 






Combined Fuel Tax Distribution Report






**Combined Fuel Tax Distribution Report** 






Combined Fuel Tax Distribution Report






Combined Fuel Tax Distribution Report



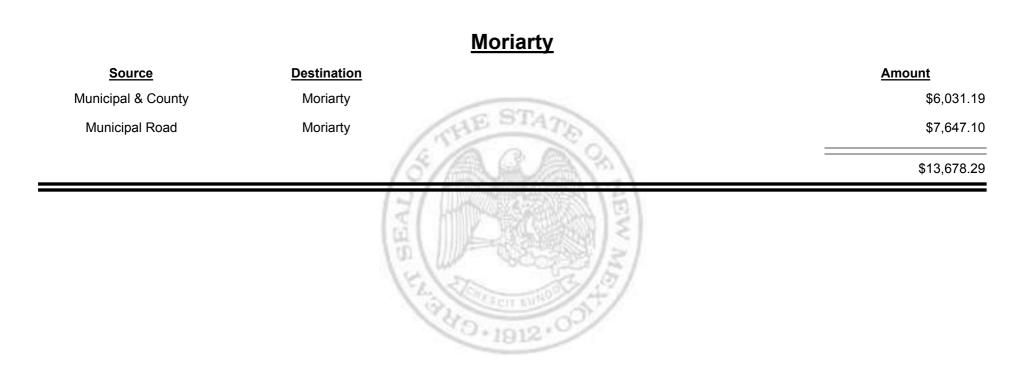


Combined Fuel Tax Distribution Report






Combined Fuel Tax Distribution Report






**Combined Fuel Tax Distribution Report** 






Combined Fuel Tax Distribution Report






**Combined Fuel Tax Distribution Report** 






Combined Fuel Tax Distribution Report






Combined Fuel Tax Distribution Report






Combined Fuel Tax Distribution Report






Combined Fuel Tax Distribution Report






Combined Fuel Tax Distribution Report






Combined Fuel Tax Distribution Report






Combined Fuel Tax Distribution Report






**Combined Fuel Tax Distribution Report** 






**Combined Fuel Tax Distribution Report** 






**Combined Fuel Tax Distribution Report** 






Combined Fuel Tax Distribution Report






Combined Fuel Tax Distribution Report






Combined Fuel Tax Distribution Report



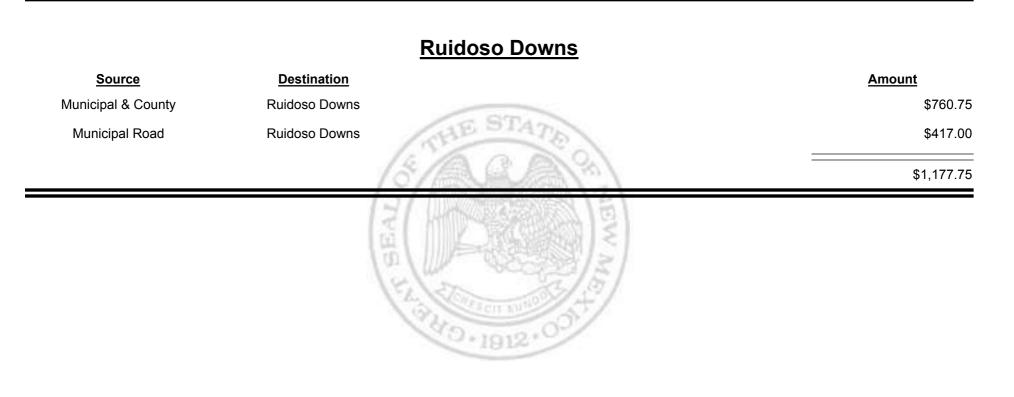


Combined Fuel Tax Distribution Report






**Combined Fuel Tax Distribution Report** 






Combined Fuel Tax Distribution Report






**Combined Fuel Tax Distribution Report** 






**Combined Fuel Tax Distribution Report** 






Combined Fuel Tax Distribution Report






Combined Fuel Tax Distribution Report






**Combined Fuel Tax Distribution Report** 






**Combined Fuel Tax Distribution Report** 






**Combined Fuel Tax Distribution Report** 



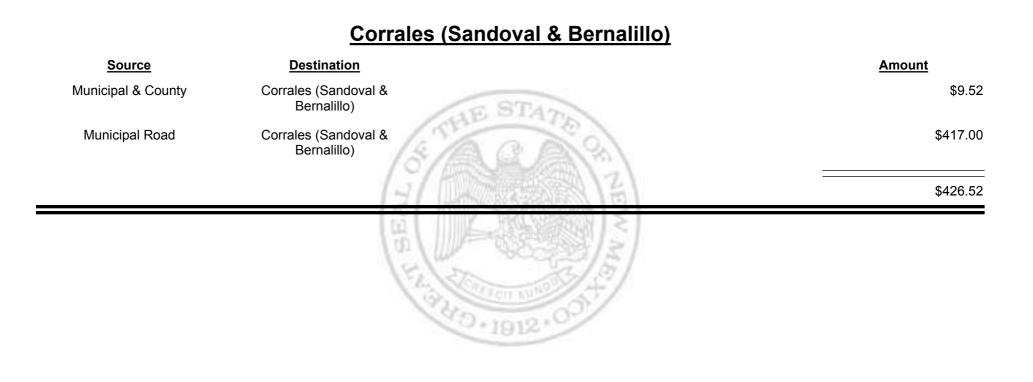


Combined Fuel Tax Distribution Report





Combined Fuel Tax Distribution Report






Combined Fuel Tax Distribution Report

Revenue Period: Aug-2013

# Source Destination Amount Municipal & County Rio Rancho (Sandoval & Bernalillo) \$21,084.53 Municipal Road Rio Rancho (Sandoval & Bernalillo) \$21,786.76 Semalillo \$42,871.29




**Combined Fuel Tax Distribution Report** 






**Combined Fuel Tax Distribution Report** 






**Combined Fuel Tax Distribution Report** 






Combined Fuel Tax Distribution Report





**Combined Fuel Tax Distribution Report** 






Combined Fuel Tax Distribution Report

Revenue Period: Aug-2013

### Los Alamos City/County Source Destination Amount Los Alamos City/County County Road \$4,952.11 HE ST **Municipal & County** Los Alamos City/County \$30,794.92 Los Alamos City/County Municipal Road \$5,823.63 \$41,570.66 40.1912




**Combined Fuel Tax Distribution Report** 






**Combined Fuel Tax Distribution Report** 





Combined Fuel Tax Distribution Report






Combined Fuel Tax Distribution Report

		Payments - FID
Source	Destination	Amount
Payments - FID	Cash	-\$70.00
Cash	Payments - FID	\$203,316.73
General Fund - FID	Payments - FID	\$511,818.46
Refunds - FID	Payments - FID	\$0.00
Payments - FID	General Fund - FID	-\$263,388.08
Payments - FID	Refunds - FID	-\$553,193.39
		-\$101,516.28
		40.1912.0°




**Combined Fuel Tax Distribution Report** 





**Combined Fuel Tax Distribution Report** 





Combined Fuel Tax Distribution Report


Revenue Period: Aug-2013

		Payments - FTA
<u>Source</u>	<b>Destination</b>	Amount
Payments - FTA	Cash	-\$1,959.20
Cash	Payments - FTA	\$23,665.12
External - FTA	Payments - FTA	\$51.34
Foreign Jurisdictions - FTA	Payments - FTA	\$14,479.30
General Fund - FTA	Payments - FTA	\$180.47
Local Government Road (SF) - FTA	Payments - FTA	\$1,425.69
State Road (SF) - FTA	Payments - FTA	\$11,006.60
Payments - FTA	Foreign Jurisdictions - FTA	-\$24,846.29
Payments - FTA	General Fund - FTA	-\$1,748.08
Payments - FTA	Local Government Road (SF) - FTA	-\$1,205.47
Payments - FTA	State Road (SF) - FTA	-\$14,513.69
		\$6,535.79

### Devreente




Combined Fuel Tax Distribution Report






**Combined Fuel Tax Distribution Report** 






Combined Fuel Tax Distribution Report






Combined Fuel Tax Distribution Report





Combined Fuel Tax Distribution Report





# **New Mexico Taxation and Revenue Department**

Combined Fuel Tax Distribution Report

	Payments - FTJ	
<u>Source</u>	Destination	Amount
Cash	Payments - FTJ	\$61,882.49
Payments - FTJ	Local Government Road (SF) - FTJ	-\$4,594.75
Payments - FTJ	Refunds - FTJ	-\$13,602.40
Payments - FTJ	State Road (SF) - FTJ	-\$43,669.43
		\$15.91
	FL STREET WINDER 4	




Combined Fuel Tax Distribution Report






Combined Fuel Tax Distribution Report





Combined Fuel Tax Distribution Report





Combined Fuel Tax Distribution Report

