

Combined Fuel Tax Distribution Report

Revenue Period:

Jul-2020

## **CFT - Alamogordo**

SourceDestinationAmountMunicipal RoadCFT - Alamogordo\$19,127.85Municipal & CountyCFT - Alamogordo\$25,797.33\$44,925.18





Combined Fuel Tax Distribution Report

Revenue Period:

Jul-2020

#### **CFT - Albuquerque**

<u>Source</u>	<u>Destination</u>		<u>Amount</u>
Municipal Road	CFT - Albuquerque		\$247,122.04
Municipal & County	CFT - Albuquerque	THE STATE	\$493,768.42

\$740,890.46





Combined Fuel Tax Distribution Report

Revenue Period:

Jul-2020

#### **CFT - Angel Fire**

<u>Source</u>	<u>Destination</u>		<u>Amount</u>
Municipal Road	CFT - Angel Fire		\$1,337.29
Municipal & County	CFT - Angel Fire	CHE STATE	\$2,120.23
		(8/A G A %)	\$3,457.52





Combined Fuel Tax Distribution Report

Revenue Period:

Jul-2020

#### **CFT - Anthony**

SourceDestinationAmountMunicipal RoadCFT - Anthony\$417.00

\$417.00





Combined Fuel Tax Distribution Report

Revenue Period:

Jul-2020

#### **CFT - Artesia**

<u>Source</u>	<b>Destination</b>		<u>Amount</u>
Municipal Road	CFT - Artesia		\$11,967.66
Municipal & County	CFT - Artesia	THE STATE	\$13,609.72

\$25,577.38



Combined Fuel Tax Distribution Report

Revenue Period:

Jul-2020

#### **CFT - Aztec**

<u>Source</u>	<u>Destination</u>		<u>Amount</u>
Municipal Road	CFT - Aztec		\$7,233.55
Municipal & County	CFT - Aztec	WHE STATE	\$17,692.71

\$24,926.26





Combined Fuel Tax Distribution Report

Revenue Period:

Jul-2020

\$585.06

#### **CFT - Bayard**

SourceDestinationAmountMunicipal RoadCFT - Bayard

\$585.06





Combined Fuel Tax Distribution Report

Revenue Period:

Jul-2020

#### **CFT - Belen**

<u>Source</u>	<u>Destination</u>		<u>Amount</u>
Municipal Road	CFT - Belen		\$9,789.61
Municipal & County	CFT - Belen	HE STATE	\$15,270.06
CFT - Belen	Finance Authority	4 A G A SA	-\$2,241.44
	/.	7/H7/2/2/2\	\$22,818.23



Combined Fuel Tax Distribution Report

Revenue Period:

Jul-2020

## **CFT - Bernalillo City**

<u>Source</u>	<b>Destination</b>		<u>Amount</u>
Municipal Road	CFT - Bernalillo City		\$15,747.09
Municipal & County	CFT - Bernalillo City	THE STATE	\$16,676.26

\$32,423.35





Combined Fuel Tax Distribution Report

Revenue Period:

Jul-2020

#### **CFT - Bernalillo County**

SourceDestinationAmountMunicipal & CountyCFT - Bernalillo County\$26,200.88County RoadCFT - Bernalillo County\$143,079.70

\$169,280.58





Combined Fuel Tax Distribution Report

Revenue Period:

Jul-2020

## **CFT - Bloomfield**

<u>Source</u>	<u>Destination</u>		<u>Amount</u>
Municipal Road	CFT - Bloomfield		\$9,230.37
Municipal & County	CFT - Bloomfield	THE STATE	\$20,512.35

\$29,742.72





Combined Fuel Tax Distribution Report

Revenue Period:

Jul-2020

## **CFT - Bosque Farms**

<u>Source</u>	<u>Destination</u>	<u>Amount</u>
Municipal Road	CFT - Bosque Farms	\$2,009.42
Municipal & County	CFT - Bosque Farms	\$4,525.35
	18/A	\$6,534.77





Combined Fuel Tax Distribution Report

Revenue Period:

Jul-2020

## **CFT - Capitan**

<u>Source</u>	<u>Destination</u>		<u>Amount</u>
Municipal Road	CFT - Capitan		\$760.69
Municipal & County	CFT - Capitan	THE STATE	\$1,054.79

\$1,815.48





Combined Fuel Tax Distribution Report

Revenue Period:

Jul-2020

## **CFT - Carlsbad**

<u>Source</u>	<b>Destination</b>		<u>Amount</u>
Municipal Road	CFT - Carlsbad		\$33,010.60
Municipal & County	CFT - Carlsbad	THE STATE	\$36,579.36

\$69,589.96





Combined Fuel Tax Distribution Report

Revenue Period:

Jul-2020

## **CFT - Carrizozo**

<u>Source</u>	<b>Destination</b>		<u>Amount</u>
Municipal Road	CFT - Carrizozo		\$1,465.04
Municipal & County	CFT - Carrizozo	THE STATE	\$2,333.54
		(\$ A G A SA)	\$3,798.58





Combined Fuel Tax Distribution Report

Revenue Period:

Jul-2020

## **CFT - Catron County**

<u>Source</u>	<u>Destination</u>	<u>Amount</u>
Municipal & County	CFT - Catron County	\$1,293.60
County Road	CFT - Catron County	\$15,676.53

\$16,970.13



Combined Fuel Tax Distribution Report

Revenue Period:

Jul-2020

## **CFT - Causey**

 Source
 Destination
 Amount

 Municipal Road
 CFT - Causey
 \$417.00

\$417.00





Combined Fuel Tax Distribution Report

Revenue Period:

Jul-2020

\$5,476.36

## **CFT - Chama**

<u>Source</u>	<b>Destination</b>		<u>Amount</u>
Municipal Road	CFT - Chama		\$1,512.50
Municipal & County	CFT - Chama	THE STATE	\$3,963.86
		1: 60 0 000	





Combined Fuel Tax Distribution Report

Revenue Period:

Jul-2020

## **CFT - Chaves County**

<u>Source</u>	<u>Destination</u>	<u>Amount</u>
Municipal & County	CFT - Chaves County	\$1,330.19
County Road	CFT - Chaves County	\$35,126.85
	/	<del></del>





Combined Fuel Tax Distribution Report

Revenue Period:

Jul-2020

#### **CFT - Cibola County**

SourceDestinationAmountMunicipal & CountyCFT - Cibola County\$1,519.42County RoadCFT - Cibola County\$13,897.51

\$15,416.93





Combined Fuel Tax Distribution Report

Revenue Period:

Jul-2020

#### **CFT - Cimarron**

<u>Source</u>	<u>Destination</u>		<u>Amount</u>
Municipal Road	CFT - Cimarron		\$675.10
Municipal & County	CFT - Cimarron	CHE STATE	\$718.76

\$1,393.86





Combined Fuel Tax Distribution Report

Revenue Period:

Jul-2020

## **CFT - Clayton**

<u>Source</u>	<u>Destination</u>		<u>Amount</u>
Municipal Road	CFT - Clayton		\$3,471.67
Municipal & County	CFT - Clayton	THE STATE	\$5,515.19

\$8,986.86





Combined Fuel Tax Distribution Report

Revenue Period:

Jul-2020

## **CFT - Cloudcroft**

<u>Source</u>	<u>Destination</u>		<u>Amount</u>
Municipal Road	CFT - Cloudcroft		\$938.61
Municipal & County	CFT - Cloudcroft	THE STATE	\$1,598.59

\$2,537.20



Combined Fuel Tax Distribution Report

Revenue Period:

Jul-2020

## **CFT - Clovis**

<u>Source</u>	<u>Destination</u>		<u>Amount</u>
Municipal Road	CFT - Clovis		\$20,696.63
Municipal & County	CFT - Clovis	THE STATE	\$22,937.73

\$43,634.36





Combined Fuel Tax Distribution Report

Revenue Period:

Jul-2020

## **CFT - Colfax County**

<u>Source</u>	<u>Destination</u>		<u>Amount</u>
Municipal & County	CFT - Colfax County		\$6,979.49
County Road	CFT - Colfax County	THE STATE	\$15,232.65

\$22,212.14





Combined Fuel Tax Distribution Report

Revenue Period:

Jul-2020

## **CFT - Columbus**

SourceDestinationAmountMunicipal RoadCFT - Columbus\$737.76Municipal & CountyCFT - Columbus\$937.33

\$1,675.09





Combined Fuel Tax Distribution Report

Revenue Period:

Jul-2020

#### **CFT - Corona**

<u>Source</u>	<b>Destination</b>		<u>Amount</u>
Municipal Road	CFT - Corona		\$417.00
Municipal & County	CFT - Corona	THE STATE	\$296.69
		/4/A Q A (%)	\$713.69





Combined Fuel Tax Distribution Report

Revenue Period:

Jul-2020

## **CFT - Corrales (Sandoval&Bernalillo)**

<u>Source</u>	<u>Destination</u>		<u>Amount</u>
Municipal Road	CFT - Corrales (Sandoval&Bernalillo)	STATE	\$417.00
Municipal & County	CFT - Corrales (Sandoval&Bernalillo)		\$624.82
	15	///>	\$1,041.82



Combined Fuel Tax Distribution Report

Revenue Period:

Jul-2020

## CFT - Cuba

<u>Source</u>	<u>Destination</u>		<u>Amount</u>
Municipal Road	CFT - Cuba		\$3,048.71
Municipal & County	CFT - Cuba	WHE STATE	\$7,738.69

\$10,787.40





Combined Fuel Tax Distribution Report

Revenue Period:

Jul-2020

## **CFT - Curry**

<u>Source</u>	<u>Destination</u>		<u>Amount</u>
Municipal & County	CFT - Curry		\$16,968.31
County Road	CFT - Curry	THE STATE	\$32,021.15

\$48,989.46





Combined Fuel Tax Distribution Report

Revenue Period:

Jul-2020

#### **CFT - De Baca County**

SourceDestinationAmountMunicipal & CountyCFT - De Baca County\$18.88County RoadCFT - De Baca County\$12,818.95

\$12,837.83



Combined Fuel Tax Distribution Report

Revenue Period:

Jul-2020

\$38,712.06

#### **CFT - Deming**

<u>Source</u>	<u>Destination</u>		<u>Amount</u>
Municipal Road	CFT - Deming		\$15,728.50
Municipal & County	CFT - Deming	THE STATE	\$22,983.56



Combined Fuel Tax Distribution Report

Revenue Period:

Jul-2020

## **CFT - Des Moines**

<u>Source</u>	<b>Destination</b>		<u>Amount</u>
Municipal Road	CFT - Des Moines		\$588.22
Municipal & County	CFT - Des Moines	THE STATE	\$1,062.34





Combined Fuel Tax Distribution Report

Revenue Period: Jul-2020

#### **CFT - Dexter**

SourceDestinationAmountMunicipal RoadCFT - Dexter\$783.77Municipal & CountyCFT - Dexter\$1,270.66

\$2,054.43





Combined Fuel Tax Distribution Report

Revenue Period:

Jul-2020

## **CFT - Dona Ana County**

SourceDestinationAmountMunicipal & CountyCFT - Dona Ana County\$9,612.22County RoadCFT - Dona Ana County\$57,924.32

\$67,536.54





Combined Fuel Tax Distribution Report

Revenue Period:

Jul-2020

#### CFT - Dora

<u>Source</u>	<u>Destination</u>		<u>Amount</u>
Municipal Road	CFT - Dora		\$417.00
Municipal & County	CFT - Dora	THE STATE	\$655.79

\$1,072.79





Combined Fuel Tax Distribution Report

Revenue Period:

Jul-2020

#### **CFT - Eagle Nest**

<u>Source</u>	<u>Destination</u>		<u>Amount</u>
Municipal Road	CFT - Eagle Nest		\$417.00
Municipal & County	CFT - Eagle Nest	WHE STATE	\$586.86

\$1,003.86



Combined Fuel Tax Distribution Report

Revenue Period:

Jul-2020

#### **CFT - Eddy County**

**Source** Municipal & County CFT - Eddy County

County Road

Destination

CFT - Eddy County

**Amount** 

\$4,513.44

\$40,120.09

\$44,633.53





Combined Fuel Tax Distribution Report

Revenue Period:

Jul-2020

#### **CFT - Edgewood**

SourceDestinationAmountMunicipal RoadCFT - Edgewood\$5,392.86Municipal & CountyCFT - Edgewood\$6,889.01

\$12,281.87





Combined Fuel Tax Distribution Report

Revenue Period:

Jul-2020

#### **CFT - Edgewood (Bernalillo)**

<u>Source</u>

Destination

Amount

Municipal Road

CFT - Edgewood (Bernalillo)

\$417.00

\$417.00





Combined Fuel Tax Distribution Report

Revenue Period:

Jul-2020

#### **CFT - Edgewood (Sandoval)**

<u>Source</u>

Municipal Road

Destination

CFT - Edgewood (Sandoval)

<u>Amount</u>

\$417.00

\$417.00





Combined Fuel Tax Distribution Report

Revenue Period:

Jul-2020

\$2,787.52

#### **CFT - Elephant Butte**

<u>Source</u>	<b>Destination</b>		<u>Amount</u>
Municipal Road	CFT - Elephant Butte		\$731.20
Municipal & County	CFT - Elephant Butte	THE STATE	\$2,056.32



Combined Fuel Tax Distribution Report

Revenue Period:

Jul-2020

#### CFT - Elida

<u>Source</u>	<u>Destination</u>		<u>Amount</u>
Municipal Road	CFT - Elida		\$417.00
Municipal & County	CFT - Elida	THE STATE	\$525.92
		18 A G A 8	\$942.92





Combined Fuel Tax Distribution Report

Revenue Period:

Jul-2020

\$2,628.67

#### **CFT - Encino**

<u>Source</u>	<u>Destination</u>		<u>Amount</u>
Municipal Road	CFT - Encino		\$1,084.92
Municipal & County	CFT - Encino	THE STATE	\$1,543.75
		16 10 0 000	





Combined Fuel Tax Distribution Report

Revenue Period: Jul-2020

### CFT - Espanola (Rio Arriba&Santa Fe)

<u>Source</u>	<b>Destination</b>		<u>Amount</u>
Municipal Road	CFT - Espanola (Rio Arriba&Santa Fe)	TE STATE	\$12,876.71
Municipal & County	CFT - Espanola (Rio Arriba&Santa Fe)	5 A C A C A	\$20,764.01
	/	/ 作为 ( ) ( ) ( ) ( ) ( ) ( ) ( ) ( ) ( ) (	\$33.640.72



Combined Fuel Tax Distribution Report

Revenue Period:

Jul-2020

#### **CFT - Estancia**

<u>Amount</u>		<u>Destination</u>	<u>Source</u>
\$889.18		CFT - Estancia	Municipal Road
\$1,478.89	THE STATE	CFT - Estancia	Municipal & County





Combined Fuel Tax Distribution Report

Revenue Period: Jul-2020

#### **CFT - Eunice**

SourceDestinationAmountMunicipal RoadCFT - Eunice\$3,710.67Municipal & CountyCFT - Eunice\$4,388.95

\$8,099.62





Combined Fuel Tax Distribution Report

Revenue Period:

Jul-2020

\$66,109.58

### **CFT - Farmington**

<u>Source</u>	<b>Destination</b>		<u>Amount</u>
Municipal Road	CFT - Farmington		\$14,459.71
Municipal & County	CFT - Farmington	THE STATE	\$51,649.87



Combined Fuel Tax Distribution Report

Revenue Period:

Jul-2020

### **CFT - Floyd**

<u>Source</u>	<u>Destination</u>		<u>Amount</u>
Municipal Road	CFT - Floyd		\$417.00
Municipal & County	CFT - Floyd	THE STATE	\$3.97
		16 10 0 0 0 O	

\$420.97





Combined Fuel Tax Distribution Report

Revenue Period:

Jul-2020

\$468.81

#### **CFT - Folsom**

<u>Source</u>	<u>Destination</u>		<u>Amount</u>
Municipal Road	CFT - Folsom		\$417.00
Municipal & County	CFT - Folsom	WHE STATE	\$51.81
		12 10 0 m 0	





Combined Fuel Tax Distribution Report

Revenue Period:

Jul-2020

### **CFT - Fort Sumner**

<u>Source</u>	<u>Destination</u>		<u>Amount</u>
Municipal Road	CFT - Fort Sumner		\$1,241.07
Municipal & County	CFT - Fort Sumner	THE STATE	\$2,301.95
		14 A B B S	



Combined Fuel Tax Distribution Report

Revenue Period:

Jul-2020

### **CFT - Gallup**

Source	<b>Destination</b>		<u>Amount</u>
Municipal Road	CFT - Gallup		\$45,060.34
Municipal & County	CFT - Gallup	RHE STATE	\$73,651.74

\$118,712.08





Combined Fuel Tax Distribution Report

Revenue Period:

Jul-2020

\$424.86

### **CFT - Grady**

<u>Source</u>	<u>Destination</u>		<u>Amount</u>
Municipal Road	CFT - Grady		\$417.00
Municipal & County	CFT - Grady	THE STATE	\$7.86
		16 A A A A C.	





Combined Fuel Tax Distribution Report

Revenue Period:

Jul-2020

#### **CFT - Grant County**

Source
Municipal & County

CFT - Grant County

Destination

County Road CFT - Grant County

<u>Amount</u>

\$313.52

\$16,636.48

\$16,950.00





Combined Fuel Tax Distribution Report

Revenue Period:

Jul-2020

### **CFT - Grants**

<u>Source</u>	<u>Destination</u>		<u>Amount</u>
Municipal Road	CFT - Grants		\$4,855.83
Municipal & County	CFT - Grants	THE STATE	\$7,101.81

\$11,957.64



Combined Fuel Tax Distribution Report

Revenue Period:

Jul-2020

\$424.10

### **CFT - Grenville**

<u>Source</u>	<u>Destination</u>		<u>Amount</u>
Municipal Road	CFT - Grenville		\$417.00
Municipal & County	CFT - Grenville	AE STATE	\$7.10
		15 A A A O	



Combined Fuel Tax Distribution Report

Revenue Period:

Jul-2020

### **CFT - Guadalupe County**

Source Destination Amount

Municipal & County

CFT - Guadalupe County

County Road CFT - Guadalupe County

\$16,383.13

\$17,041.49

\$658.36





Combined Fuel Tax Distribution Report

Revenue Period:

Jul-2020

#### **CFT - Hagerman**

<u>Amount</u>		<u>Destination</u>	<u>Source</u>
\$821.38		CFT - Hagerman	Municipal Road
\$1,176.51	THE STATE	CFT - Hagerman	Municipal & County

\$1,997.89



Combined Fuel Tax Distribution Report

Revenue Period:

Jul-2020

### **CFT - Harding County**

<u>Amount</u>		<u>Destination</u>	<u>Source</u>
\$11.08		CFT - Harding County	Municipal & County
\$9,447.21	THE STATE	CFT - Harding County	County Road
-			

\$9,458.29




Combined Fuel Tax Distribution Report

Revenue Period: Jul-2020

### **CFT - Hatch**

<u>Source</u>	<u>Destination</u>		<u>Amount</u>
Municipal Road	CFT - Hatch		\$417.00
Municipal & County	CFT - Hatch	THE STATE	\$60.49





Combined Fuel Tax Distribution Report

Revenue Period:

Jul-2020

\$13,310.31

### **CFT - Hidalgo County**

<u>Amount</u>		<b>Destination</b>	<u>Source</u>
\$1,886.75		CFT - Hidalgo County	Municipal & County
\$11,423.56	THE STATE	CFT - Hidalgo County	County Road
	1 - 1 - 1 - 1 - 1 - 1 - 1 - 1 - 1 - 1 -		





Combined Fuel Tax Distribution Report

Revenue Period:

Jul-2020

\$88,092.59

### **CFT - Hobbs**

Source	<u>Destination</u>		<u>Amount</u>
Municipal Road	CFT - Hobbs		\$36,789.75
Municipal & County	CFT - Hobbs	THE STATE	\$51,302.84
		12 6 0 0 O	





Combined Fuel Tax Distribution Report

Revenue Period:

Jul-2020

#### **CFT - Hope**

 Source
 Destination
 Amount

 Municipal Road
 CFT - Hope
 \$417.00

\$417.00





Combined Fuel Tax Distribution Report

Revenue Period:

Jul-2020

#### **CFT - House**

 Source
 Destination
 Amount

 Municipal Road
 CFT - House
 \$417.00

\$417.00





Combined Fuel Tax Distribution Report

Revenue Period:

Jul-2020

### **CFT - Hurley**

<u>Source</u>	<b>Destination</b>		<u>Amount</u>
Municipal Road	CFT - Hurley		\$417.00
Municipal & County	CFT - Hurley	THE STATE	\$101.26
		/4 A Q A SA	\$518.26





Combined Fuel Tax Distribution Report

Revenue Period:

Jul-2020

#### CFT - Jal

<u>Source</u>	<b>Destination</b>		<u>Amount</u>
Municipal Road	CFT - Jal		\$4,442.25
Municipal & County	CFT - Jal	THE STATE	\$3,052.49
CFT - Jal	Finance Authority	(4 A Q A SA)	-\$2,713.48
	/	1/ F 2 2 2 2 2 2 2 2 2 2 2 2 2 2 2 2 2 2	\$4 781 26



Combined Fuel Tax Distribution Report

Revenue Period:

Jul-2020

### **CFT - Jemez Springs**

<u>Source</u> Municipal Road **Destination** 

CFT - Jemez Springs

**Amount** 

\$417.00

\$417.00






Combined Fuel Tax Distribution Report

Revenue Period:

Jul-2020

### **CFT - Kirtland**

<u>Source</u>	<u>Destination</u>		<u>Amount</u>
Municipal Road	CFT - Kirtland		\$3,389.31
Municipal & County	CFT - Kirtland	E STATE	\$3,932.04
	/¢)	5000	





Combined Fuel Tax Distribution Report

Revenue Period:

Jul-2020

\$524.66

### **CFT - Lake Arthur**

<u>Source</u>	<b>Destination</b>		<u>Amount</u>
Municipal Road	CFT - Lake Arthur		\$417.00
Municipal & County	CFT - Lake Arthur	THE STATE	\$107.66
		16 10 0 000	





Combined Fuel Tax Distribution Report

Revenue Period:

Jul-2020

#### **CFT - Las Cruces**

SourceDestinationAmountMunicipal RoadCFT - Las Cruces\$70,638.67Municipal & CountyCFT - Las Cruces\$101,712.58

\$172,351.25





Combined Fuel Tax Distribution Report

Revenue Period:

Jul-2020

### **CFT - Las Vegas**

<u>Source</u>	<u>Destination</u>		<u>Amount</u>
Municipal Road	CFT - Las Vegas		\$17,355.19
Municipal & County	CFT - Las Vegas	WHE STATE	\$21,605.95

\$38,961.14



Combined Fuel Tax Distribution Report

Revenue Period:

Jul-2020

### **CFT - Lea County**

<u>Amount</u>		<u>Destination</u>	<u>Source</u>
\$611.21		CFT - Lea County	Municipal & County
\$41,311.09	THE STATE	CFT - Lea County	County Road





Combined Fuel Tax Distribution Report

Revenue Period:

Jul-2020

#### **CFT - Lincoln County**

<u>Source</u>	<u>Destination</u>		<u>Amount</u>
Municipal & County	CFT - Lincoln County		\$3,071.19
County Road	CFT - Lincoln County	E S	\$17,114.91

\$20,186.10





Combined Fuel Tax Distribution Report

Revenue Period:

Jul-2020

\$3,805.89

#### **CFT - Logan**

<u>Source</u>	<u>Destination</u>		<u>Amount</u>
Municipal Road	CFT - Logan		\$1,337.20
Municipal & County	CFT - Logan	THE STATE	\$2,468.69
		16 10 0 000	





Combined Fuel Tax Distribution Report

Revenue Period:

Jul-2020

#### **CFT - Lordsburg**

<u>Source</u>	<u>Destination</u>		<u>Amount</u>
Municipal Road	CFT - Lordsburg		\$8,831.24
Municipal & County	CFT - Lordsburg	THE STATE	\$8,106.90

\$16,938.14





Combined Fuel Tax Distribution Report

Revenue Period: Jul-2020

#### **CFT - Los Alamos City/County**

<u>Source</u>	<b>Destination</b>		<u>Amount</u>
Municipal Road	CFT - Los Alamos City/County	JE STATE	\$6,218.18
Municipal & County	CFT - Los Alamos City/County	( A C A S	\$13,988.11
County Road	CFT - Los Alamos City/County	3/63/3/3/3/	\$4,523.14
	13		\$24,729.43



Combined Fuel Tax Distribution Report

Revenue Period:

Jul-2020

#### **CFT - Los Lunas**

<u>Source</u>	<u>Destination</u>		<u>Amount</u>
Municipal Road	CFT - Los Lunas		\$19,952.58
Municipal & County	CFT - Los Lunas	THE STATE	\$21,185.47

\$41,138.05



Combined Fuel Tax Distribution Report

Revenue Period:

Jul-2020

#### CFT - Los Ranchos de Alb.

<u>Source</u>	<u>Destination</u>	<u>Amount</u>
Municipal Road	CFT - Los Ranchos de Alb.	\$1,076.53
Municipal & County	CFT - Los Ranchos de Alb.	\$313.08

\$1,389.61



Combined Fuel Tax Distribution Report

Revenue Period:

Jul-2020

#### **CFT - Loving**

<u>Source</u>	<u>Destination</u>		<u>Amount</u>
Municipal Road	CFT - Loving		\$4,117.58
Municipal & County	CFT - Loving	THE STATE	\$4,320.73
		1: 10 0 00	







Combined Fuel Tax Distribution Report

Revenue Period:

Jul-2020

#### **CFT - Lovington**

SourceDestinationAmountMunicipal RoadCFT - Lovington\$7,742.46Municipal & CountyCFT - Lovington\$10,777.76

\$18,520.22





Combined Fuel Tax Distribution Report

Revenue Period:

Jul-2020

#### **CFT - Luna County**

<u>Source</u>	<b>Destination</b>		<u>Amount</u>
Municipal & County	CFT - Luna County		\$3,340.46
County Road	CFT - Luna County	THE STATE	\$36,014.31
CFT - Luna County	Finance Authority	(4 A Q A (%)	-\$18,758.86
	/.	5/ADS 18 10 12 \	\$20,595.91



Combined Fuel Tax Distribution Report

Revenue Period:

#### **CFT - Magdalena**

SourceDestinationAmountMunicipal RoadCFT - Magdalena\$417.00Municipal & CountyCFT - Magdalena\$717.32

\$1,134.32

Jul-2020





Combined Fuel Tax Distribution Report

Revenue Period:

Jul-2020

\$646.00

#### **CFT - Maxwell**

<u>Source</u>	<u>Destination</u>		<u>Amount</u>
Municipal Road	CFT - Maxwell		\$417.00
Municipal & County	CFT - Maxwell	THE STATE	\$229.00
		16 10 0 0 0 0 0 0	





Combined Fuel Tax Distribution Report

Revenue Period:

Jul-2020

#### **CFT - McKinley County**

<u>Source</u>	<u>Destination</u>	<u>Amount</u>
Municipal & County	CFT - McKinley County	\$18,185.40
County Road	CFT - McKinley County	\$30,082.33
County Road	CFT - McKinley County	

\$48,267.73



Combined Fuel Tax Distribution Report

Revenue Period:

Jul-2020

#### **CFT - Melrose**

<u>Amount</u>		<b>Destination</b>	Source
\$860.14		CFT - Melrose	Municipal Road
\$1,221.63	RHE STATE	CFT - Melrose	Municipal & County

\$2,081.77





Combined Fuel Tax Distribution Report

Revenue Period:

Jul-2020

#### **CFT - Mesilla**

SourceDestinationAmountMunicipal RoadCFT - Mesilla\$417.00

\$417.00





Combined Fuel Tax Distribution Report

Revenue Period:

Jul-2020

#### **CFT - Milan**

<u>Source</u>	<u>Destination</u>		<u>Amount</u>
Municipal Road	CFT - Milan		\$6,122.59
Municipal & County	CFT - Milan	THE STATE	\$8,328.36

\$14,450.95





Combined Fuel Tax Distribution Report

Revenue Period:

Jul-2020

#### **CFT - Mora County**

<u>Source</u>	<u>Destination</u>	<u>Amount</u>	
Municipal & County	CFT - Mora County	\$1,6	06.24
County Road	CFT - Mora County	\$8,2	34.66
CFT - Mora County	Finance Authority	-\$2,4	85.92
	/.	\$7,3	54.98



Combined Fuel Tax Distribution Report

Revenue Period:

Jul-2020

#### **CFT - Moriarty**

<u>Source</u>	<b>Destination</b>		<u>Amount</u>
Municipal Road	CFT - Moriarty		\$13,513.54
Municipal & County	CFT - Moriarty	THE STATE	\$17,752.61

\$31,266.15





Combined Fuel Tax Distribution Report

Revenue Period:

Jul-2020

# <u>CFT - Mosquero (Harding&San Miguel)</u>

<u>Source</u> Municipal Road <u>Destination</u>

CFT - Mosquero (Harding&San Miguel)

**Amount** 

\$417.00

\$417.00



Combined Fuel Tax Distribution Report

Revenue Period:

Jul-2020

#### **CFT - Mountainair**

<u>Source</u>	<b>Destination</b>		<u>Amount</u>
Municipal Road	CFT - Mountainair		\$1,130.63
Municipal & County	CFT - Mountainair	THE STATE	\$2,314.78
		/4/A G A %\	\$3,445.41





Combined Fuel Tax Distribution Report

Revenue Period:

Jul-2020

#### **CFT - Otero County**

SourceDestinationAmountMunicipal & CountyCFT - Otero County\$5,412.68County RoadCFT - Otero County\$38,043.63

\$43,456.31





Combined Fuel Tax Distribution Report

Revenue Period:

Jul-2020

#### **CFT - Pecos**

<u>Source</u>	<b>Destination</b>		<u>Amount</u>
Municipal Road	CFT - Pecos		\$720.72
Municipal & County	CFT - Pecos	THE STATE	\$697.95





Combined Fuel Tax Distribution Report

Revenue Period:

Jul-2020

#### CFT - Peralta (City)

<u>Source</u>	<b>Destination</b>	<u>Amo</u>	<u>ount</u>
Municipal Road	CFT - Peralta (City)		\$1,421.52
Municipal & County	CFT - Peralta (City)		\$3,785.91
	19		\$5 207 43



Combined Fuel Tax Distribution Report

Revenue Period:

Jul-2020

#### **CFT - Portales**

<u>Source</u>	<b>Destination</b>		<u>Amount</u>
Municipal Road	CFT - Portales		\$6,618.62
Municipal & County	CFT - Portales	THE STATE	\$14,545.47

\$21,164.09



Combined Fuel Tax Distribution Report

Revenue Period:

Jul-2020

#### **CFT - Quay County**

Source Destination

Municipal & County CFT - Quay County

County Road CFT - Quay County

**Amount** 

\$8,336.80

\$22,811.70

\$31,148.50





Combined Fuel Tax Distribution Report

Revenue Period:

Jul-2020

#### **CFT - Questa**

<u>Source</u>	<b>Destination</b>		<u>Amount</u>
Municipal Road	CFT - Questa		\$1,197.95
Municipal & County	CFT - Questa	THE STATE	\$1,029.36
		(\$ A Q A %)	\$2,227.31





Combined Fuel Tax Distribution Report

Revenue Period:

Jul-2020

#### **CFT - Raton**

<u>Source</u>	<b>Destination</b>		<u>Amount</u>
Municipal Road	CFT - Raton		\$11,009.91
Municipal & County	CFT - Raton	WHE STATE	\$14,270.00

\$25,279.91





Combined Fuel Tax Distribution Report

Revenue Period:

Jul-2020

#### **CFT - Red River**

Source	<u>Destination</u>		<u>Amount</u>
Municipal Road	CFT - Red River		\$417.00
Municipal & County	CFT - Red River	THE STATE	\$845.39

\$1,262.39





Combined Fuel Tax Distribution Report

Revenue Period:

Jul-2020

#### **CFT - Reserve**

<u>Source</u>	<b>Destination</b>		<u>Amount</u>
Municipal Road	CFT - Reserve		\$417.00
Municipal & County	CFT - Reserve	THE STATE	\$514.35
		14 10 0 000	





Combined Fuel Tax Distribution Report

Revenue Period:

Jul-2020

#### **CFT - Rio Arriba County**

<u>Source</u>	<u>Destination</u>	<u>Amount</u>
Municipal & County	CFT - Rio Arriba County	\$1,376.19
County Road	CFT - Rio Arriba County	\$20,701.34
	12 6 0 0 O	





Combined Fuel Tax Distribution Report

Revenue Period:

Jul-2020

#### **CFT - Rio Communities**

<u>Source</u>	<u>Destination</u>	<u>Amount</u>
Municipal Road	CFT - Rio Communities	\$1,715.56
Municipal & County	CFT - Rio Communities	\$2,648.32
	/4/A Q A (%)	\$4,363.88





Combined Fuel Tax Distribution Report

Revenue Period: Jul-2020

#### <u>CFT - Rio</u> <u>Rancho-Sandoval&Bernalillo</u>

<u>Source</u>	<u>Destination</u>		<u>Amount</u>
Municipal Road	CFT - Rio Rancho-Sandoval&Bernalillo	THE STATE	\$29,277.68
Municipal & County	CFT - Rio Rancho-Sandoval&Bernalillo		\$42,325.33
	121	LI MARKET LAND	\$71,603,01



Combined Fuel Tax Distribution Report

Revenue Period:

Jul-2020

\$25,037.84

#### **CFT - Roosevelt County**

<u>Amount</u>		<u>Destination</u>	<u>Source</u>
\$1,973.46		CFT - Roosevelt County	Municipal & County
\$23,064.38	THE STATE	CFT - Roosevelt County	County Road
	2 6 0 0 0	/	





Combined Fuel Tax Distribution Report

Revenue Period:

Jul-2020

#### **CFT - Roswell**

Source	<b>Destination</b>		<u>Amount</u>
Municipal Road	CFT - Roswell		\$29,535.82
Municipal & County	CFT - Roswell	WHE STATE	\$44,430.41

\$73,966.23



Combined Fuel Tax Distribution Report

Revenue Period:

Jul-2020

#### **CFT - Roy**

Source	<u>Destination</u>		<u>Amount</u>
Municipal Road	CFT - Roy		\$417.00
Municipal & County	CFT - Roy	THE STATE	\$37.84
		18 A B A SA	\$454.84





Combined Fuel Tax Distribution Report

Revenue Period:

Jul-2020

#### **CFT - Ruidoso**

<u>Source</u>	<u>Destination</u>		<u>Amount</u>
Municipal Road	CFT - Ruidoso		\$5,375.69
Municipal & County	CFT - Ruidoso	THE STATE	\$7,144.90

\$12,520.59





Combined Fuel Tax Distribution Report

Revenue Period:

Jul-2020

\$3,180.00

#### **CFT - Ruidoso Downs**

<u>Amount</u>		<b>Destination</b>	<u>Source</u>
\$984		CFT - Ruidoso Downs	Municipal Road
\$2,19	THE STATE	CFT - Ruidoso Downs	Municipal & County
	(2 6 0 0)		



Combined Fuel Tax Distribution Report

Revenue Period:

Jul-2020

#### **CFT - San Jon**

<u>Source</u>	<u>Destination</u>		<u>Amount</u>
Municipal Road	CFT - San Jon		\$775.47
Municipal & County	CFT - San Jon	THE STATE	\$1,914.81

\$2,690.28





Combined Fuel Tax Distribution Report

Revenue Period:

Jul-2020

\$59,849.32

### **CFT - San Juan County**

<u>Source</u>	<u>Destination</u>	<u>Amount</u>
Municipal & County	CFT - San Juan County	\$22,556.69
County Road	CFT - San Juan County	\$37,292.63
	1: 6 0 0 0	





Combined Fuel Tax Distribution Report

Revenue Period:

Jul-2020

#### **CFT - San Miguel County**

SourceDestinationAmountMunicipal & CountyCFT - San Miguel County\$606.91

County Road CFT - San Miguel County

\$16,328.30

\$15,721.39





Combined Fuel Tax Distribution Report

Revenue Period:

Jul-2020

\$3,174.38

#### **CFT - San Ysidro**

<u>Source</u>	<b>Destination</b>		<u>Amount</u>
Municipal Road	CFT - San Ysidro		\$784.00
Municipal & County	CFT - San Ysidro	THE STATE	\$2,390.38



Combined Fuel Tax Distribution Report

Revenue Period:

Jul-2020

#### **CFT - Sandoval County**

SourceDestinationAmountMunicipal & CountyCFT - Sandoval County\$351.30County RoadCFT - Sandoval County\$49,555.96

\$49,907.26





Combined Fuel Tax Distribution Report

Revenue Period:

Jul-2020

#### **CFT - Santa Clara**

<u>Source</u> <u>Destination</u>

Municipal Road CFT - Santa Clara

<u>Amount</u>

\$417.00

\$417.00





Combined Fuel Tax Distribution Report

Revenue Period:

Jul-2020

### CFT - Santa Fe (City)

<u>Source</u>	<u>Destination</u>		<u>Amount</u>
Municipal Road	CFT - Santa Fe (City)		\$53,173.81
Municipal & County	CFT - Santa Fe (City)	THE STATE	\$93,648.29

\$146,822.10





Combined Fuel Tax Distribution Report

Revenue Period:

Jul-2020

### **CFT - Santa Fe County**

<u>Amount</u>		<u>Destination</u>	<u>Source</u>
\$2,925.7		CFT - Santa Fe County	Municipal & County
\$37,508.2	THE STATE	CFT - Santa Fe County	County Road

\$40,433.47



Combined Fuel Tax Distribution Report

Revenue Period:

Jul-2020

#### **CFT - Santa Rosa**

<u>Source</u>	<b>Destination</b>		<u>Amount</u>
Municipal Road	CFT - Santa Rosa		\$9,794.88
Municipal & County	CFT - Santa Rosa	THE STATE	\$14,940.13





County Road

Combined Fuel Tax Distribution Report

Revenue Period:

Jul-2020

#### **CFT - Sierra County**

Source Destination

Municipal & County CFT - Sierra County

CFT - Sierra County \$11,430.72

\$11,832.84

\$402.12

**Amount** 





Combined Fuel Tax Distribution Report

Revenue Period:

Jul-2020

### **CFT - Silver City**

<u>Source</u>	<u>Destination</u>		<u>Amount</u>
Municipal Road	CFT - Silver City		\$8,140.16
Municipal & County	CFT - Silver City	WHE STATE	\$11,986.67

\$20,126.83



Combined Fuel Tax Distribution Report

Revenue Period:

Jul-2020

### **CFT - Socorro (City)**

Source	<u>Destination</u>		<u>Amount</u>
Municipal Road	CFT - Socorro (City)		\$6,397.76
Municipal & County	CFT - Socorro (City)	THE STATE	\$7,333.53

\$13,731.29





Combined Fuel Tax Distribution Report

Revenue Period:

Jul-2020

#### **CFT - Socorro County**

<u>Source</u>	<u>Destination</u>	<u>Amount</u>	
Municipal & County	CFT - Socorro County	\$3,	929.63
County Road	CFT - Socorro County	\$25, 	671.72

\$29,601.35



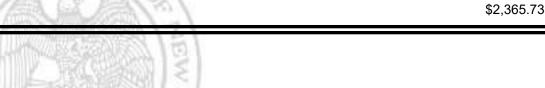
Combined Fuel Tax Distribution Report

Revenue Period:

Jul-2020

#### **CFT - Springer**

<u>Source</u>	<b>Destination</b>		<u>Amount</u>
Municipal Road	CFT - Springer		\$710.78
Municipal & County	CFT - Springer	THE STATE	\$1,654.95





Combined Fuel Tax Distribution Report

Revenue Period:

Jul-2020

#### **CFT - Sunland Park**

<u>Source</u>	<b>Destination</b>		<u>Amount</u>
Municipal Road	CFT - Sunland Park		\$2,800.19
Municipal & County	CFT - Sunland Park	THE STATE	\$6,019.39
		12 10 0 0 0 0 0 0 0 0 0 0 0 0 0 0 0 0 0	





Combined Fuel Tax Distribution Report

Revenue Period:

Jul-2020

#### CFT - Taos (City)

<u>Source</u>	<u>Destination</u>		<u>Amount</u>
Municipal Road	CFT - Taos (City)		\$8,272.83
Municipal & County	CFT - Taos (City)	THE STATE	\$11,020.40

\$19,293.23





Combined Fuel Tax Distribution Report

Revenue Period:

Jul-2020

#### **CFT - Taos County**

SourceDestinationAmountMunicipal & CountyCFT - Taos County\$9,199.83County RoadCFT - Taos County\$13,977.30

\$23,177.13





Combined Fuel Tax Distribution Report

Revenue Period:

Jul-2020

#### **CFT - Taos Ski Valley**

<u>Source</u> Municipal Road **Destination** 

CFT - Taos Ski Valley

**Amount** 

\$417.00

\$417.00





Combined Fuel Tax Distribution Report

Revenue Period:

Jul-2020

#### **CFT - Tatum**

<u>Source</u>	<u>Destination</u>		<u>Amount</u>
Municipal Road	CFT - Tatum		\$1,747.74
Municipal & County	CFT - Tatum	WHE STATE	\$3,648.86





Combined Fuel Tax Distribution Report

Revenue Period:

Jul-2020

#### **CFT - Texico**

<u>Source</u>	<u>Destination</u>	<u>Amount</u>
Municipal Road	CFT - Texico	\$1,249.34
Municipal & County	CFT - Texico	\$3,827.73
	/4/A Q A	<del></del>





Combined Fuel Tax Distribution Report

Revenue Period:

Jul-2020

#### **CFT - Tijeras**

<u>Source</u>	<u>Destination</u>		<u>Amount</u>
Municipal Road	CFT - Tijeras		\$747.03
Municipal & County	CFT - Tijeras	THE STATE	\$1,746.37

\$2,493.40





Combined Fuel Tax Distribution Report

Revenue Period:

Jul-2020

### **CFT - Torrance County**

<u>Source</u>	<u>Destination</u>	<u>Amount</u>
Municipal & County	CFT - Torrance County	\$2,239.12
County Road	CFT - Torrance County	\$21,879.65

\$24,118.77





Combined Fuel Tax Distribution Report

Revenue Period:

Jul-2020

#### **CFT - Truth or Consequences**

<u>Source</u>	<u>Destination</u>	<u>Amount</u>
Municipal Road	CFT - Truth or Consequences	\$3,383.21
Municipal & County	CFT - Truth or Consequences	\$5,024.66
	18 0 0 0 0	\$8 407 87



Combined Fuel Tax Distribution Report

Revenue Period:

Jul-2020

#### **CFT - Tucumcari**

<u>Amount</u>		<b>Destination</b>	<u>Source</u>
\$9,944.86		CFT - Tucumcari	Municipal Road
\$13,506.10	WHE STATE	CFT - Tucumcari	Municipal & County

\$23,450.96





Combined Fuel Tax Distribution Report

Revenue Period:

Jul-2020

#### **CFT - Tularosa**

<u>Source</u>	<u>Destination</u>	<u>Amount</u>
Municipal Road	CFT - Tularosa	\$2,315.40
Municipal & County	CFT - Tularosa	\$5,457.07
	/4/AQ	<del></del>





Combined Fuel Tax Distribution Report

Revenue Period:

Jul-2020

#### **CFT - Union County**

<u>Source</u> Municipal & County

County Road

**Destination** 

CFT - Union County

CFT - Union County

**Amount** 

\$237.19

\$20,298.53

\$20,535.72





Combined Fuel Tax Distribution Report

Revenue Period:

Jul-2020

### **CFT - Valencia County**

<u>Amount</u>		<u>Destination</u>	<u>Source</u>
\$1,44		CFT - Valencia County	Municipal & County
\$22,24	THE STATE	CFT - Valencia County	County Road





Combined Fuel Tax Distribution Report

Revenue Period:

Jul-2020

\$5,194.09

#### **CFT - Vaughn**

<u>Source</u>	<b>Destination</b>		<u>Amount</u>
Municipal Road	CFT - Vaughn		\$2,143.00
Municipal & County	CFT - Vaughn	THE STATE	\$3,051.09



Combined Fuel Tax Distribution Report

Revenue Period:

Jul-2020

#### **CFT - Virden**

SourceDestinationAmountMunicipal RoadCFT - Virden\$417.00

\$417.00





Combined Fuel Tax Distribution Report

Revenue Period:

Jul-2020

#### **CFT - Wagon Mound**

<u>Source</u>	<u>Destination</u>	<u>Amount</u>
Municipal Road	CFT - Wagon Mound	\$1,078.92
Municipal & County	CFT - Wagon Mound	\$1,292.93
	/3/A Q	\$2,371.85



Combined Fuel Tax Distribution Report

Revenue Period:

Jul-2020

\$417.00

\$417.00

#### **CFT - Willard**

SourceDestinationMunicipal RoadCFT - Willard

**Amount** 





Combined Fuel Tax Distribution Report

Revenue Period:

Jul-2020

\$3,469.68

#### **CFT - Williamsburg**

Source	<u>Destination</u>	<u>Amount</u>
Municipal Road	CFT - Williamsburg	\$1,234.39
Municipal & County	CFT - Williamsburg	\$2,235.29
	//	





Combined Fuel Tax Distribution Report

Revenue Period:

Jul-2020

**Total:** \$3,460,653.70

