

TAXATION REVENUE Combined Fuel Tax Distribution Report



Combined Fuel Tax Distribution Report

Revenue Period: Jul-2016



TAXATION

M


&

EXICO

UΕ




Combined Fuel Tax Distribution Report





Combined Fuel Tax Distribution Report



Combined Fuel Tax Distribution Report


TAXATION

M

&

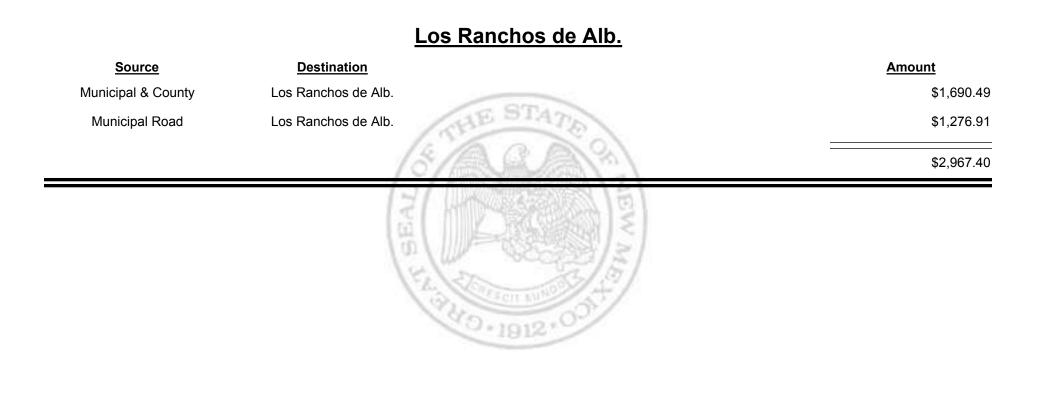
EXICO

UE





Combined Fuel Tax Distribution Report




Combined Fuel Tax Distribution Report

TAXATION

UE


MEXICO

&



Combined Fuel Tax Distribution Report

Revenue Period: Jul-2016



& UE EXICO M

TAXATION

Combined Fuel Tax Distribution Report


TAXATION

M


&

EXICO

UE




TAXATION REVENUE Combined Fuel Tax Distribution Report



Combined Fuel Tax Distribution Report

Revenue Period: Jul-2016



TAXATION


VENUE

&

MEXICO


Combined Fuel Tax Distribution Report

Revenue Period: Jul-2016




TAXATION REVENUE N E W M E X I C O

TAXATION REVENUE **Combined Fuel Tax Distribution Report**




Combined Fuel Tax Distribution Report





TAXATION REVENUE Combined Fuel Tax Distribution Report




TAXATION &

UE

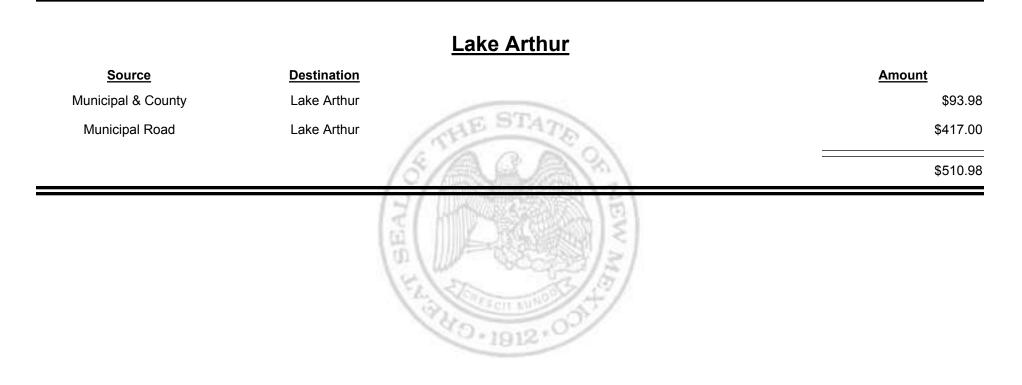
MEXICO

Combined Fuel Tax Distribution Report



Combined Fuel Tax Distribution Report


Revenue Period: Jul-2016




TAXATION REVENUE NEW MEXICO



Combined Fuel Tax Distribution Report




TAXATION & REVENUE Combined Fuel Tax Distribution Report




Combined Fuel Tax Distribution Report

Revenue Period: Jul-2016



TAXATION REVENUE

TAXATION REVENUE Combined Fuel Tax Distribution Report




Combined Fuel Tax Distribution Report

TAXATION


&

UE

MEXICO




Combined Fuel Tax Distribution Report








Combined Fuel Tax Distribution Report




TAXATION &

Combined Fuel Tax Distribution Report




Combined Fuel Tax Distribution Report

TAXATION REVENUE NEW MEXICO





Combined Fuel Tax Distribution Report




Combined Fuel Tax Distribution Report

TAXATION

&


UE

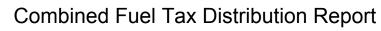
MEXICO





Combined Fuel Tax Distribution Report






TAXATION

M

&

EXICO

UΕ



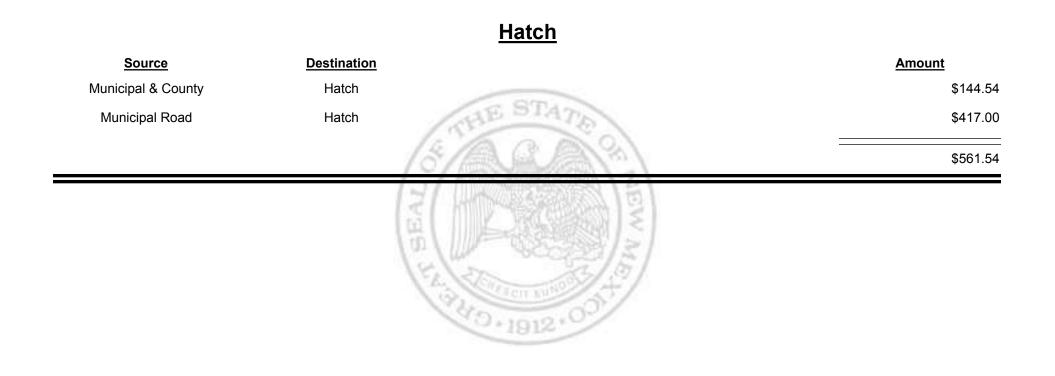
Combined Fuel Tax Distribution Report

TAXATION


&

UE

MEXICO



TAXATION REVENUE Combined Fuel Tax Distribution Report



Combined Fuel Tax Distribution Report


TAXATION

M

&


EXICO

UΕ




TAXATION &

Combined Fuel Tax Distribution Report





Combined Fuel Tax Distribution Report



Combined Fuel Tax Distribution Report


TAXATION

M

&

EXICO

UE




Combined Fuel Tax Distribution Report

TAXATION

ENUE

&

MEXICO




Combined Fuel Tax Distribution Report

TAXATION

&

UE

MEXICO




Combined Fuel Tax Distribution Report

TAXATION

NUE


MEXICO

&





Combined Fuel Tax Distribution Report




Combined Fuel Tax Distribution Report

TAXATION

&

UE

MEXICO




Combined Fuel Tax Distribution Report

TAXATION


&

UE

MEXICO

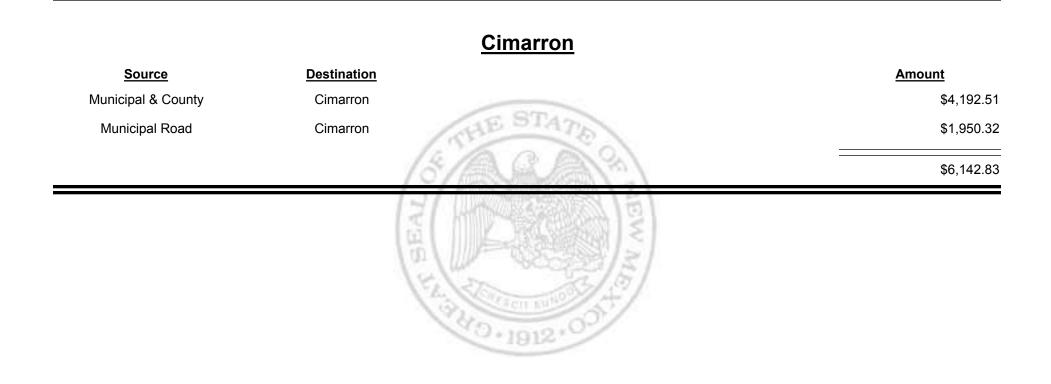


TAXATION REVENUE Combined Fuel Tax Distribution Report

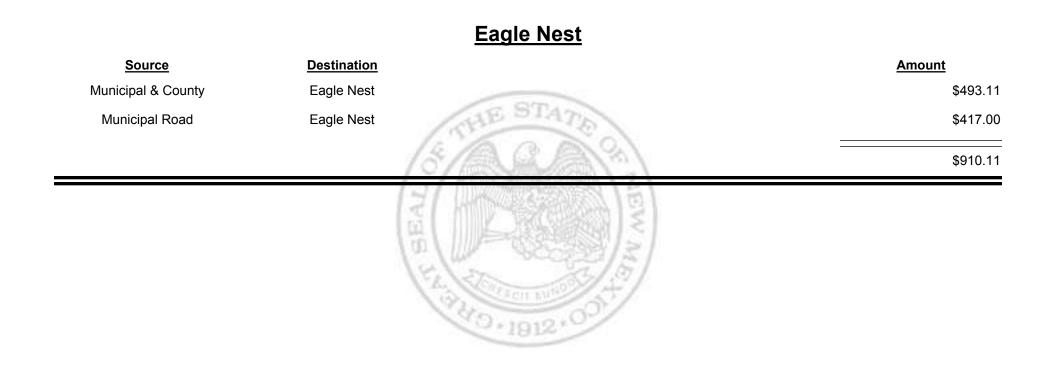


TAXATION &

Combined Fuel Tax Distribution Report




Combined Fuel Tax Distribution Report





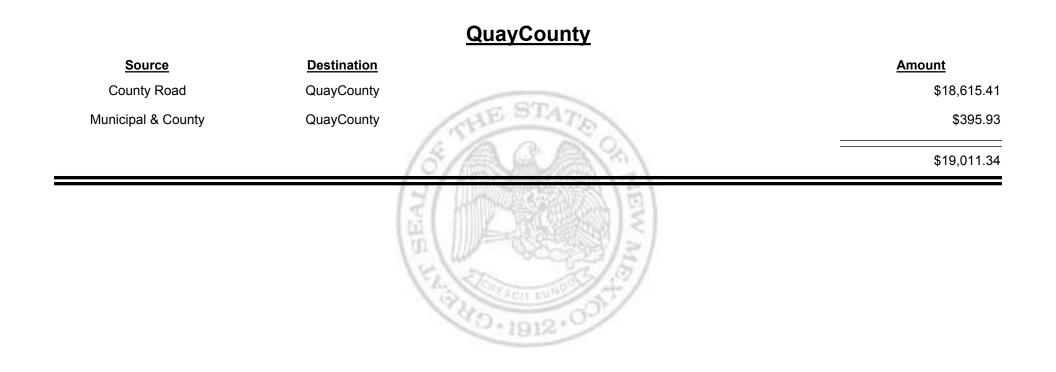
TAXATION &

Combined Fuel Tax Distribution Report



Combined Fuel Tax Distribution Report

Revenue Period: Jul-2016



TAXATION REVENUE


Combined Fuel Tax Distribution Report

TAXATION

&


UE

MEXICO



Combined Fuel Tax Distribution Report

Jul-2016 Revenue Period:



& UE MEXICO

TAXATION


Combined Fuel Tax Distribution Report

TAXATION


UE

MEXICO

&




Combined Fuel Tax Distribution Report








Combined Fuel Tax Distribution Report



TAXATION &

Combined Fuel Tax Distribution Report




Combined Fuel Tax Distribution Report

TAXATION

&


UE

MEXICO




Combined Fuel Tax Distribution Report

Revenue Period: Jul-2016




TAXATION REVENUE

TAXATION REVENUE Combined Fuel Tax Distribution Report




TAXATION REVENUE Combined Fuel Tax Distribution Report





Combined Fuel Tax Distribution Report



Combined Fuel Tax Distribution Report


TAXATION

M

&


EXICO

UE






Combined Fuel Tax Distribution Report






Combined Fuel Tax Distribution Report

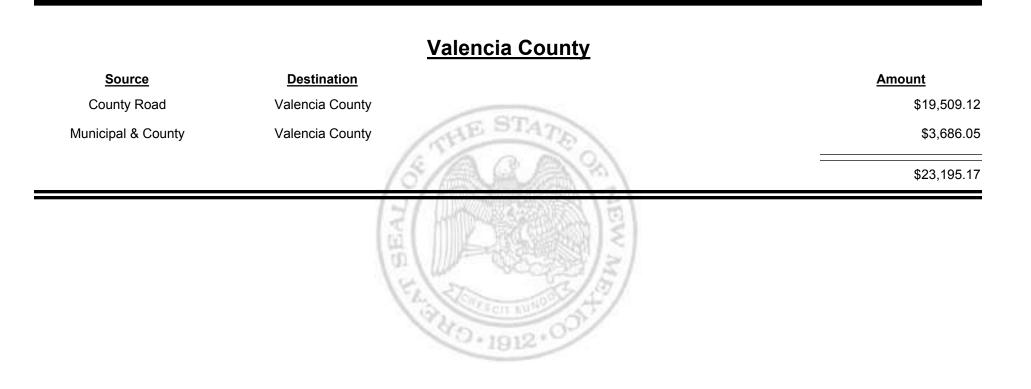


Combined Fuel Tax Distribution Report






TAXATION REVENUE **Combined Fuel Tax Distribution Report**






Combined Fuel Tax Distribution Report




TAXATION & REVENUE Combined Fuel Tax Distribution Report






Combined Fuel Tax Distribution Report

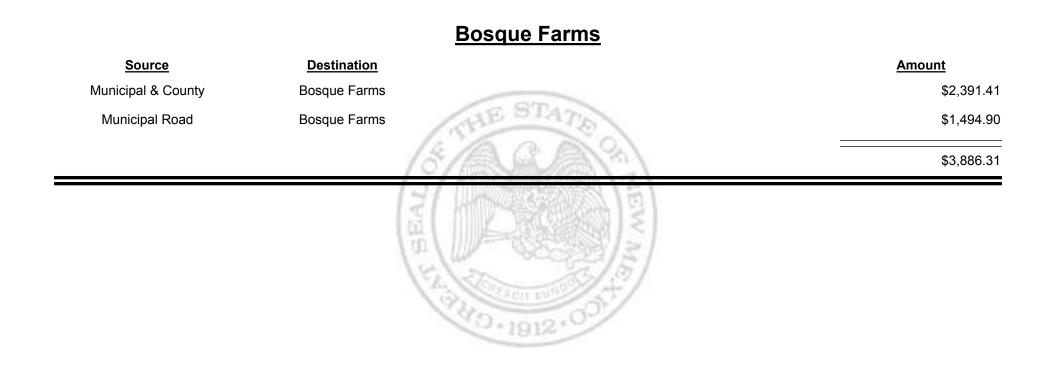


TAXATION REVENUE Combined Fuel Tax Distribution Report






Combined Fuel Tax Distribution Report





Combined Fuel Tax Distribution Report




Combined Fuel Tax Distribution Report

TAXATION

UE

MEXICO

&



Combined Fuel Tax Distribution Report


TAXATION

M


&

EXICO

UE




TAXATION REVENUE Combined Fuel Tax Distribution Report





Combined Fuel Tax Distribution Report




Combined Fuel Tax Distribution Report

TAXATION

&

UE

MEXICO




Combined Fuel Tax Distribution Report

TAXATION

UE

MEXICO

&



Combined Fuel Tax Distribution Report


TAXATION

M

&


EXICO

UΕ



Combined Fuel Tax Distribution Report


Revenue Period: Jul-2016



TAXATION REVENUE



Combined Fuel Tax Distribution Report




Combined Fuel Tax Distribution Report

TAXATION

&

UE

MEXICO





Combined Fuel Tax Distribution Report

Revenue Period: Jul-2016

Amount

\$17,952.15

\$10,893.49


\$28,845.64

Espanola (Rio Arriba & Santa Fe) Destination

Municipal & County


Source

Municipal Road






Combined Fuel Tax Distribution Report




TAXATION &

Combined Fuel Tax Distribution Report




Combined Fuel Tax Distribution Report






TAXATION REVENUE Combined Fuel Tax Distribution Report



TAXATION &

Combined Fuel Tax Distribution Report




TAXATION & JE EXICO

M


Combined Fuel Tax Distribution Report

Jul-2016 Revenue Period:




TAXATION &

Combined Fuel Tax Distribution Report




TAXATION &

Combined Fuel Tax Distribution Report



Combined Fuel Tax Distribution Report

Revenue Period: Jul-2016




NEW MEXICO

TAXATION

&


Combined Fuel Tax Distribution Report

Revenue Period: Jul-2016



TAXATION REVENUE NEW MEXICO

Combined Fuel Tax Distribution Report






Combined Fuel Tax Distribution Report

TAXATION

&


UE

MEXICO



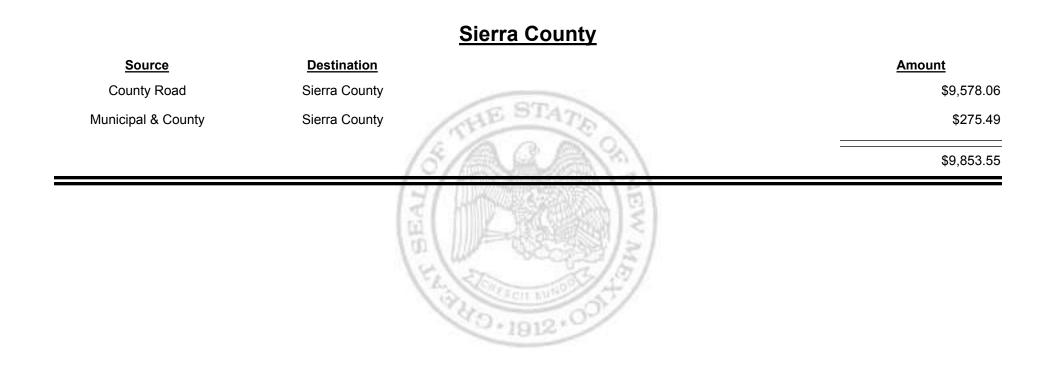
TAXATION &

Combined Fuel Tax Distribution Report





Combined Fuel Tax Distribution Report






Combined Fuel Tax Distribution Report

Revenue Period: Jul-2016

SourceDestinationAmountMunicipal & CountyTruth or Consequences\$2,423.74Municipal RoadTruth or Consequences\$1,618.82\$4,042.56



Combined Fuel Tax Distribution Report



Combined Fuel Tax Distribution Report

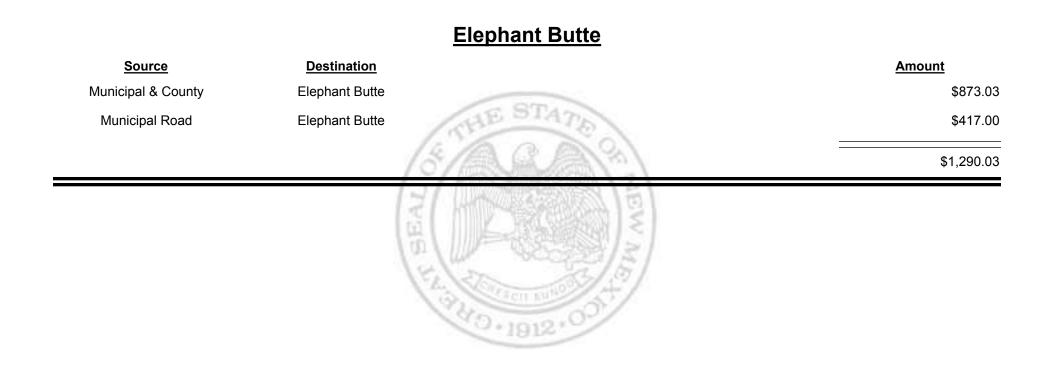
TAXATION

M

&


EXICO

UE






Combined Fuel Tax Distribution Report



Combined Fuel Tax Distribution Report

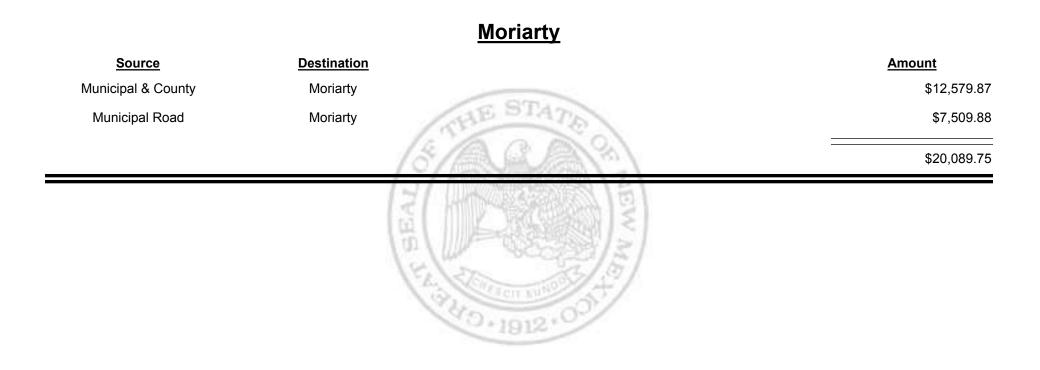
Revenue Period: Jul-2016



TAXATION REVENUE

Combined Fuel Tax Distribution Report

Revenue Period: Jul-2016



TAXATION REVENUE NEW MEXICO


Combined Fuel Tax Distribution Report

TAXATION

&

UE

MEXICO




Combined Fuel Tax Distribution Report

TAXATION

&

UE

MEXICO



TAXATION &

Combined Fuel Tax Distribution Report



Combined Fuel Tax Distribution Report


TAXATION

M

&

EXICO

UE



Combined Fuel Tax Distribution Report


TAXATION

M

&

EXICO

UE




Combined Fuel Tax Distribution Report

TAXATION

UE


MEXICO

&






Combined Fuel Tax Distribution Report



Combined Fuel Tax Distribution Report

Revenue Period: Jul-2016



TAXATION REVENUE


Combined Fuel Tax Distribution Report

TAXATION

UE


MEXICO

&





Combined Fuel Tax Distribution Report



Combined Fuel Tax Distribution Report


TAXATION

M

&


EXICO

UΕ



Combined Fuel Tax Distribution Report

Revenue Period: Jul-2016



TAXATION REVENUE N E W M E X I C O

Co

TAXATION


M

&

EXICO


JE

Combined Fuel Tax Distribution Report




TAXATION &


Combined Fuel Tax Distribution Report




TAXATION REVENUE Combined Fuel Tax Distribution Report




TAXATION REVENUE Combined Fuel Tax Distribution Report



TAXATION REVENUE Combined Fuel Tax Distribution Report




TAXATION REVENUE Combined Fuel Tax Distribution Report






Combined Fuel Tax Distribution Report






Combined Fuel Tax Distribution Report






Combined Fuel Tax Distribution Report




TAXATION REVENUE Combined Fuel Tax Distribution Report






Combined Fuel Tax Distribution Report



Combined Fuel Tax Distribution Report






Combined Fuel Tax Distribution Report

TAXATION

ENUE

&

MEXICO




Combined Fuel Tax Distribution Report

TAXATION

UE

MEXICO

&



Combined Fuel Tax Distribution Report


TAXATION

M

&

EXICO

UΕ





Combined Fuel Tax Distribution Report

Revenue Period: Jul-2016

Source Destination Amount Municipal & County Corrales (Sandoval & Bernalillo) \$146.79 Municipal Road Corrales (Sandoval & Bernalillo) \$417.00 Source \$563.79



Combined Fuel Tax Distribution Report


Revenue Period: Jul-2016

Rio Rancho (Sandoval & Bernalillo)


Source	Destination	Amount
Municipal & County	Rio Rancho (Sandoval & Bernalillo)	\$35,586.89
Municipal Road	Rio Rancho (Sandoval & Bernalillo)	\$26,315.28
Rio Rancho (Sandoval & Bernalillo)	Finance Authority	-\$13,554.53
	E III	\$48,347.64
	18	



Combined Fuel Tax Distribution Report



TAXATION REVENUE Combined Fuel Tax Distribution Report



Combined Fuel Tax Distribution Report


TAXATION

M


&

EXICO

UΕ



Combined Fuel Tax Distribution Report







Combined Fuel Tax Distribution Report

Revenue Period: Jul-2016

<u> Mosquero (Harding & San Miguel)</u>

Source	Destination	Amount
Municipal & County	Mosquero (Harding & San Miguel)	\$33.60
Municipal Road	Mosquero (Harding & San Miguel)	\$417.00
	(4)	\$450.60
	AF SE	MME



Combined Fuel Tax Distribution Report


Revenue Period: Jul-2016

Los Alamos City/County

Source	Destination	Amount
County Road	Los Alamos City/County	\$4,506.80
Municipal & County	Los Alamos City/County	\$16,420.41
Municipal Road	Los Alamos City/County	\$5,540.82
	(J/HASH	\$26,468.03
	BI-CASE	N N N N N N N N N N N N N N N N N N N




Combined Fuel Tax Distribution Report



Combined Fuel Tax Distribution Report

Revenue Period: Jul-2016



TAXATION


&

UE

MEXICO



Combined Fuel Tax Distribution Report





Combined Fuel Tax Distribution Report

	<u>Payments - FID</u>	
<u>Source</u>	Destination	Amount
Payments - FID	Cash	-\$62,098.19
Cash	Payments - FID	\$61,167.48
General Fund - FID	Payments - FID	\$244,764.94
Refunds - FID	Payments - FID	\$2,174.00
Payments - FID	General Fund - FID	-\$78,557.83
Payments - FID	Refunds - FID	-\$179,726.52
	EA 5000000000000000000000000000000000000	-\$12,276.12
	\$D.1912.00	




Combined Fuel Tax Distribution Report

	<u>General Fund - F</u>	<u>ID</u>
Source	Destination	Amount
General Fund - FID	Payments - FID	-\$244,764.94
Payments - FID	General Fund - FID	\$78,557.83
General Fund - FID	Refunds - FID	-\$9,314.23
		-\$175,521.34
	199 1 1 1 1 1 1 1 1 1 1 1 1 1 1 1 1 1 1	M.W.W.



Combined Fuel Tax Distribution Report





Combined Fuel Tax Distribution Report

Revenue Period: Jul-2016

		Payments - FTA
Source	Destination	Amount
Payments - FTA	Cash	-\$5,279.12
Cash	Payments - FTA	\$121,348.02
Foreign Jurisdictions - FTA	Payments - FTA	\$1,594.52
General Fund - FTA	Payments - FTA	\$2,489.88
Local Government Road (SF) - FTA	Payments - FTA	\$19,018.46
State Road (SF) - FTA	Payments - FTA	\$172,991.57
Payments - FTA	Foreign Jurisdictions - FTA	-\$281,812.27
Payments - FTA	General Fund - FTA	-\$1,988.03
Payments - FTA	Local Government Road (SF) - FTA	-\$385.94
Payments - FTA	Refunds - FTA	-\$1,108.44
Payments - FTA	State Road (SF) - FTA	-\$5,960.36
		\$20,908.29

Devenente




Combined Fuel Tax Distribution Report

Revenue Period: Jul-2016

Source Destination Amount Foreign Jurisdictions - FTA Payments - FTA -\$1,594.52 Payments - FTA Foreign Jurisdictions - FTA \$281,812.27 2000 2000 2000 \$280,217.75



Combined Fuel Tax Distribution Report






Combined Fuel Tax Distribution Report

Revenue Period: Jul-2016


Source Destination Local Government Road (SF) - FTA -\$19,018.46 Payments - FTA Local Government Road (SF) - FTA - FTA -\$385.94 - FTA -\$18,632.52

TAXATION REVENUE Combined Fuel Tax Distribution Report





Combined Fuel Tax Distribution Report



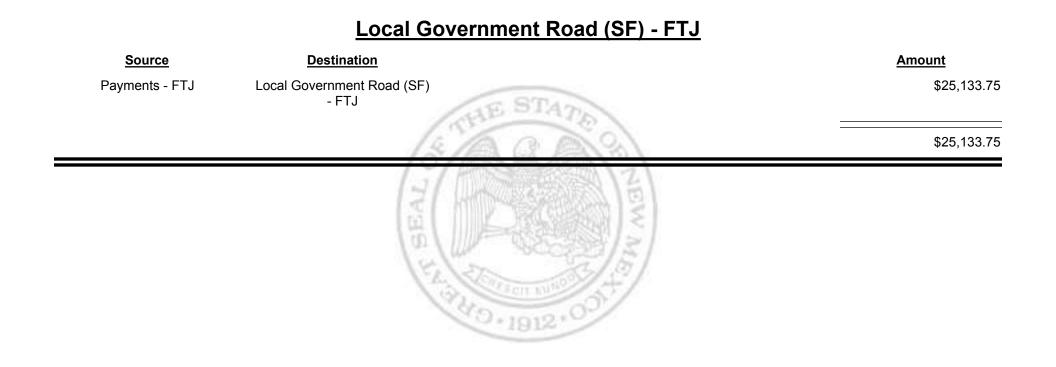


Combined Fuel Tax Distribution Report

Amount	<u>on</u>	Destination	<u>Source</u>
\$264,009	FTJ	Payments - FTJ	Cash
-\$25,133	Road (SF)	Local Government Road (SF - FTJ	Payments - FTJ
-\$238,876	F) - FTJ 6	State Road (SF) - FTJ	Payments - FTJ
\$0	(ミノルの理解語》)(シー	R	
	(a) () = () = () = () = ()	(a	
	EA COLLECT NUMBER 4		
	90+1912+0 ⁰		




Combined Fuel Tax Distribution Report





Combined Fuel Tax Distribution Report





Combined Fuel Tax Distribution Report

