



**Combined Fuel Tax Distribution Report** 






**Combined Fuel Tax Distribution Report** 






**Combined Fuel Tax Distribution Report** 






Combined Fuel Tax Distribution Report






**Combined Fuel Tax Distribution Report** 






**Combined Fuel Tax Distribution Report** 






**Combined Fuel Tax Distribution Report** 






**Combined Fuel Tax Distribution Report** 






**Combined Fuel Tax Distribution Report** 






Combined Fuel Tax Distribution Report






Combined Fuel Tax Distribution Report






**Combined Fuel Tax Distribution Report** 






Combined Fuel Tax Distribution Report






Combined Fuel Tax Distribution Report



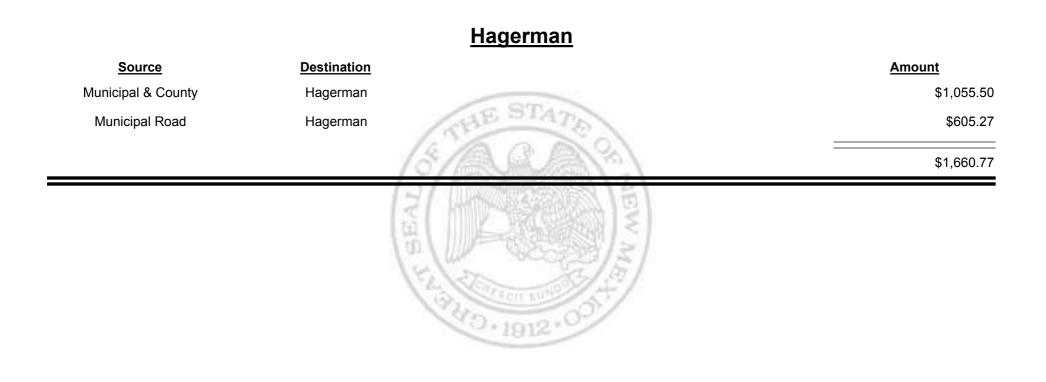


**Combined Fuel Tax Distribution Report** 






**Combined Fuel Tax Distribution Report** 






**Combined Fuel Tax Distribution Report** 






Combined Fuel Tax Distribution Report






Combined Fuel Tax Distribution Report






Combined Fuel Tax Distribution Report






Combined Fuel Tax Distribution Report






Combined Fuel Tax Distribution Report






**Combined Fuel Tax Distribution Report** 






Combined Fuel Tax Distribution Report






Combined Fuel Tax Distribution Report






**Combined Fuel Tax Distribution Report** 






**Combined Fuel Tax Distribution Report** 






**Combined Fuel Tax Distribution Report** 






**Combined Fuel Tax Distribution Report** 



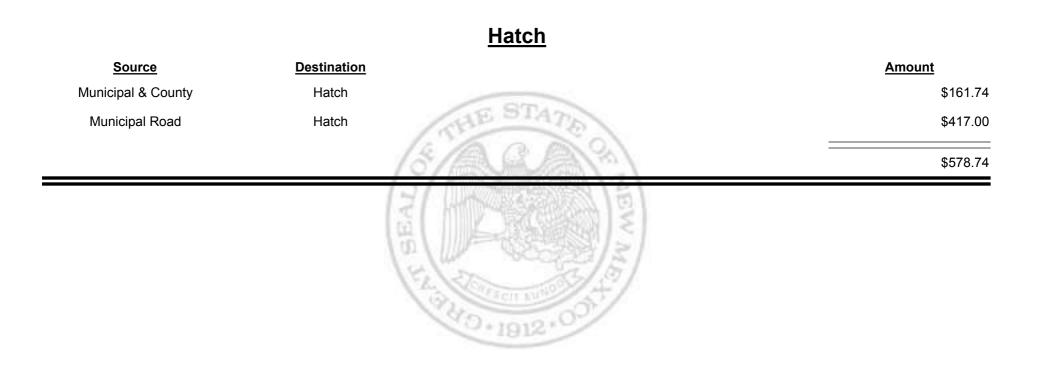


Combined Fuel Tax Distribution Report






**Combined Fuel Tax Distribution Report** 



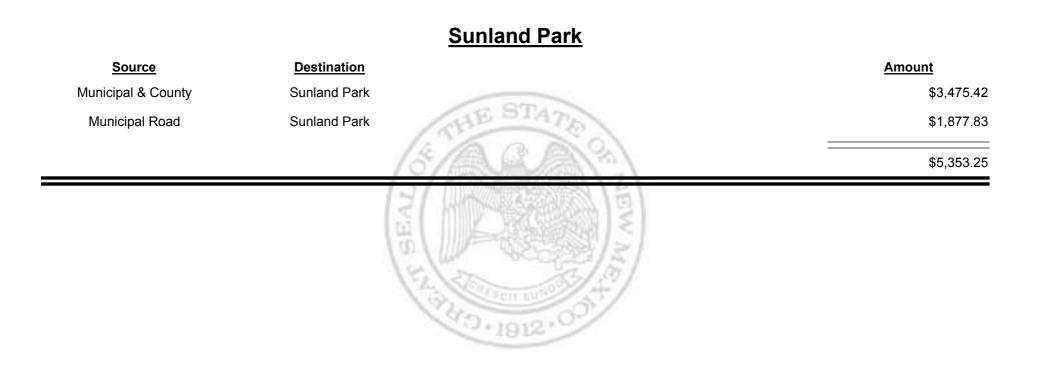


Combined Fuel Tax Distribution Report






**Combined Fuel Tax Distribution Report** 






Combined Fuel Tax Distribution Report






**Combined Fuel Tax Distribution Report** 






Combined Fuel Tax Distribution Report






Combined Fuel Tax Distribution Report






Combined Fuel Tax Distribution Report






Combined Fuel Tax Distribution Report






**Combined Fuel Tax Distribution Report** 






**Combined Fuel Tax Distribution Report** 






**Combined Fuel Tax Distribution Report** 



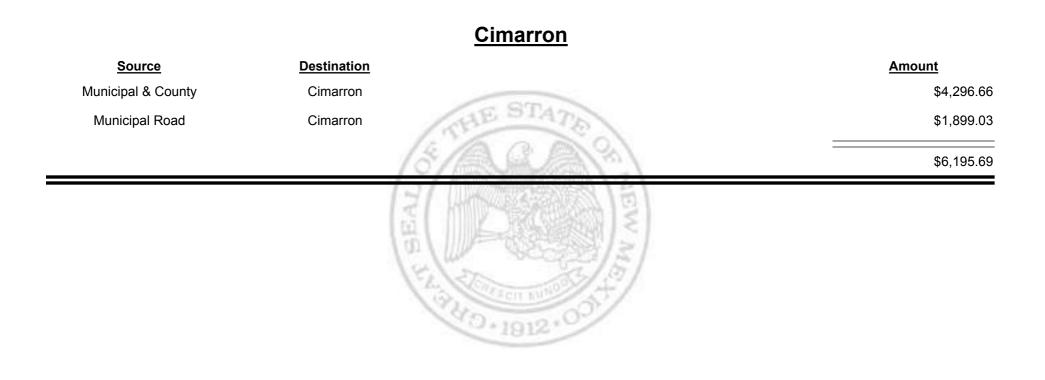


**Combined Fuel Tax Distribution Report** 



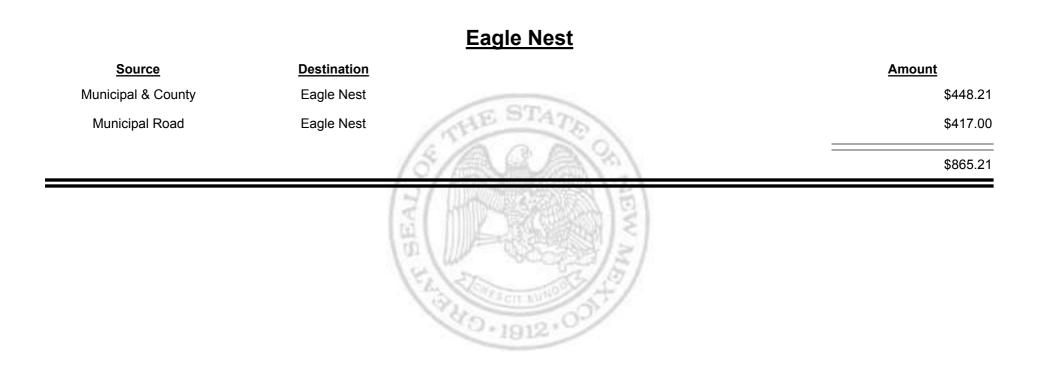


Combined Fuel Tax Distribution Report






**Combined Fuel Tax Distribution Report** 






**Combined Fuel Tax Distribution Report** 






**Combined Fuel Tax Distribution Report** 






**Combined Fuel Tax Distribution Report** 






Combined Fuel Tax Distribution Report






Combined Fuel Tax Distribution Report






Combined Fuel Tax Distribution Report






**Combined Fuel Tax Distribution Report** 






Combined Fuel Tax Distribution Report






**Combined Fuel Tax Distribution Report** 






Combined Fuel Tax Distribution Report






Combined Fuel Tax Distribution Report






**Combined Fuel Tax Distribution Report** 






**Combined Fuel Tax Distribution Report** 






**Combined Fuel Tax Distribution Report** 






Combined Fuel Tax Distribution Report






**Combined Fuel Tax Distribution Report** 






**Combined Fuel Tax Distribution Report** 






**Combined Fuel Tax Distribution Report** 






**Combined Fuel Tax Distribution Report** 






Combined Fuel Tax Distribution Report






Combined Fuel Tax Distribution Report






**Combined Fuel Tax Distribution Report** 






**Combined Fuel Tax Distribution Report** 






**Combined Fuel Tax Distribution Report** 






**Combined Fuel Tax Distribution Report** 






**Combined Fuel Tax Distribution Report** 






**Combined Fuel Tax Distribution Report** 






Combined Fuel Tax Distribution Report






Combined Fuel Tax Distribution Report






Combined Fuel Tax Distribution Report






Combined Fuel Tax Distribution Report






Combined Fuel Tax Distribution Report






Combined Fuel Tax Distribution Report





Combined Fuel Tax Distribution Report






Combined Fuel Tax Distribution Report

Revenue Period: Jul-2015

# SourceDestinationMunicipal & CountyEspanola (Rio Arriba & Santa Fe)Municipal RoadEspanola (Rio Arriba & Santa Fe)Municipal RoadEspanola (Rio Arriba & Santa Fe)Saz,039.05

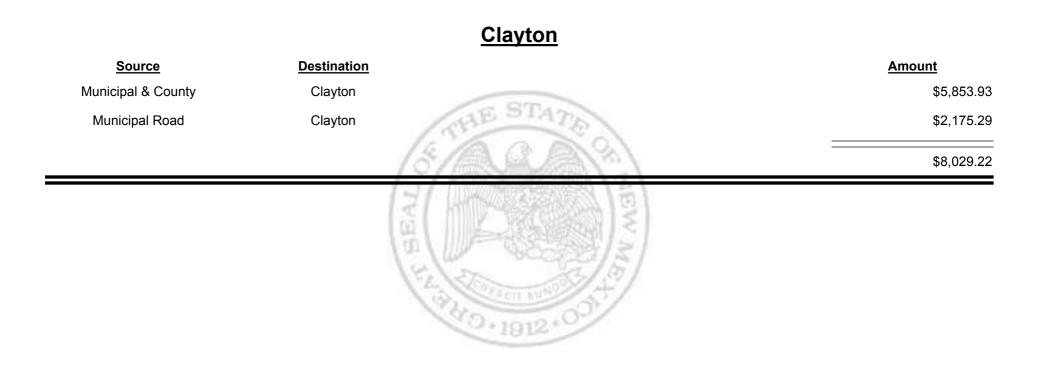


Combined Fuel Tax Distribution Report






**Combined Fuel Tax Distribution Report** 






Combined Fuel Tax Distribution Report






Combined Fuel Tax Distribution Report






**Combined Fuel Tax Distribution Report** 






Combined Fuel Tax Distribution Report






**Combined Fuel Tax Distribution Report** 



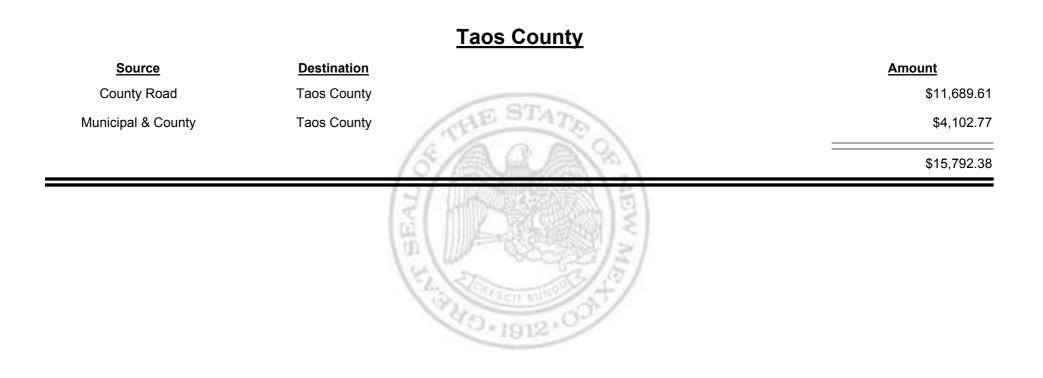


Combined Fuel Tax Distribution Report






Combined Fuel Tax Distribution Report






**Combined Fuel Tax Distribution Report** 



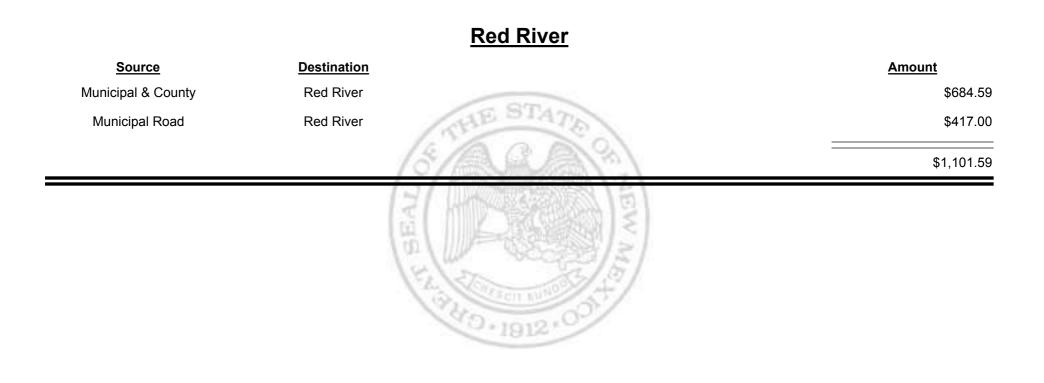


**Combined Fuel Tax Distribution Report** 






Combined Fuel Tax Distribution Report






**Combined Fuel Tax Distribution Report** 






Combined Fuel Tax Distribution Report






Combined Fuel Tax Distribution Report



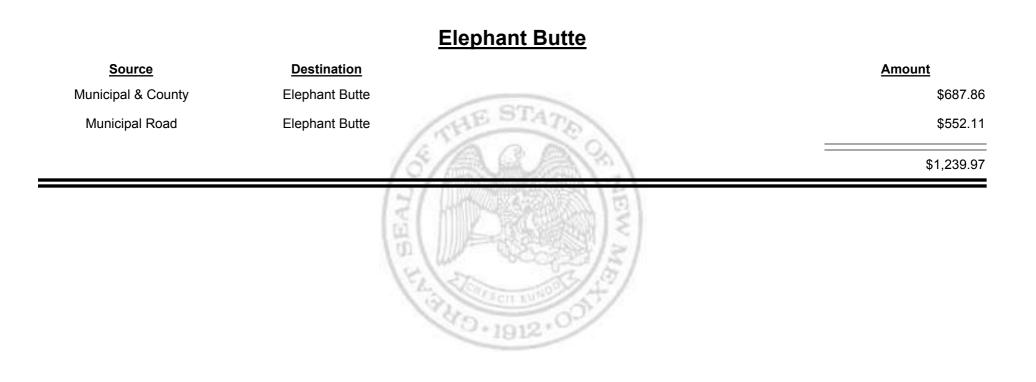


Combined Fuel Tax Distribution Report






Combined Fuel Tax Distribution Report






Combined Fuel Tax Distribution Report



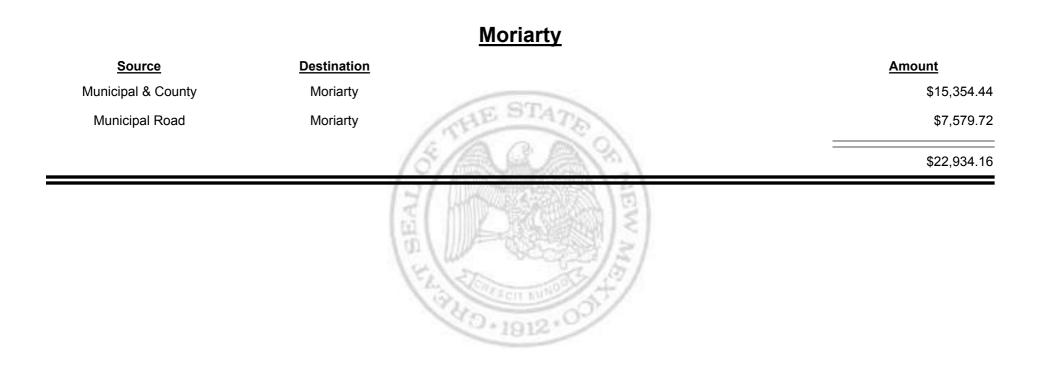


Combined Fuel Tax Distribution Report






Combined Fuel Tax Distribution Report






**Combined Fuel Tax Distribution Report** 





**Combined Fuel Tax Distribution Report** 






Combined Fuel Tax Distribution Report






Combined Fuel Tax Distribution Report






**Combined Fuel Tax Distribution Report** 






Combined Fuel Tax Distribution Report






Combined Fuel Tax Distribution Report






Combined Fuel Tax Distribution Report






**Combined Fuel Tax Distribution Report** 






**Combined Fuel Tax Distribution Report** 






**Combined Fuel Tax Distribution Report** 






**Combined Fuel Tax Distribution Report** 






**Combined Fuel Tax Distribution Report** 






Combined Fuel Tax Distribution Report






**Combined Fuel Tax Distribution Report** 






**Combined Fuel Tax Distribution Report** 



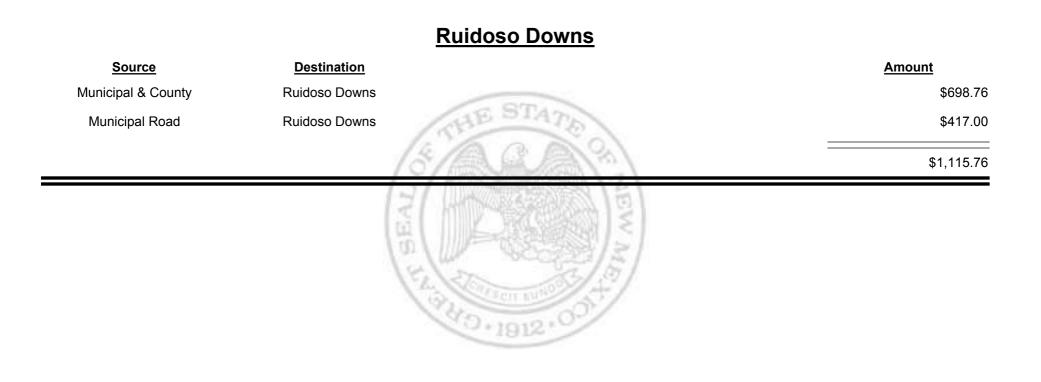


Combined Fuel Tax Distribution Report






**Combined Fuel Tax Distribution Report** 






Combined Fuel Tax Distribution Report






**Combined Fuel Tax Distribution Report** 






**Combined Fuel Tax Distribution Report** 






Combined Fuel Tax Distribution Report






**Combined Fuel Tax Distribution Report** 






**Combined Fuel Tax Distribution Report** 






**Combined Fuel Tax Distribution Report** 






Combined Fuel Tax Distribution Report



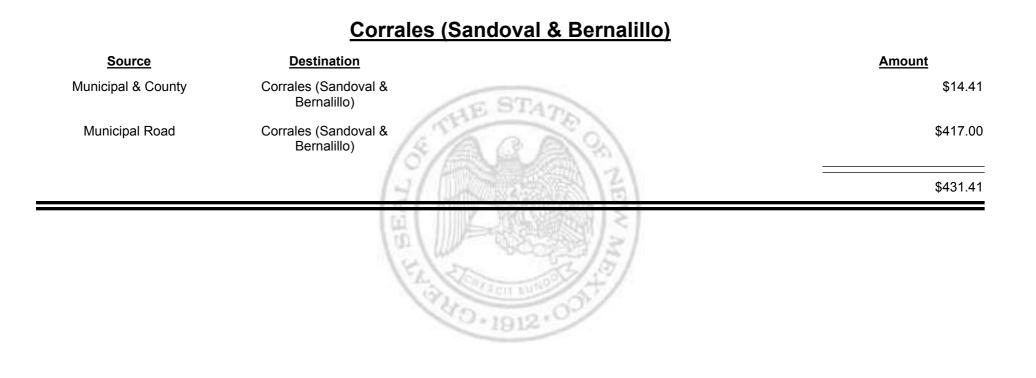


**Combined Fuel Tax Distribution Report** 





Combined Fuel Tax Distribution Report





Combined Fuel Tax Distribution Report

Jul-2015 Revenue Period:

\$32,839.26

\$20,073.52


\$39,605.04

#### Rio Rancho (Sandoval & Bernalillo) Source Destination Amount Municipal & County Rio Rancho (Sandoval & HES Bernalillo) Municipal Road Rio Rancho (Sandoval & Bernalillo) Rio Rancho (Sandoval & **Finance Authority** -\$13,307.74 Bernalillo)

4D.1912\*




**Combined Fuel Tax Distribution Report** 






**Combined Fuel Tax Distribution Report** 






**Combined Fuel Tax Distribution Report** 






Combined Fuel Tax Distribution Report





Combined Fuel Tax Distribution Report






Combined Fuel Tax Distribution Report

Revenue Period: Jul-2015

#### Los Alamos City/County Source Destination Amount Los Alamos City/County County Road \$5,153.11 HE ST **Municipal & County** Los Alamos City/County \$18,905.77 Los Alamos City/County Municipal Road \$6,357.33 \$30,416.21 90.1912·




**Combined Fuel Tax Distribution Report** 






Combined Fuel Tax Distribution Report





Combined Fuel Tax Distribution Report






Combined Fuel Tax Distribution Report

	Payments - FID	
<u>Source</u>	Destination	Amount
Payments - FID	Cash	-\$7,403.52
Cash	Payments - FID	\$204,329.17
General Fund - FID	Payments - FID	\$499,865.90
Refunds - FID	Payments - FID	\$261.12
Payments - FID	General Fund - FID	-\$95,418.77
Payments - FID	Refunds - FID	-\$542,722.05
	12/20003/1	\$58,911.85
	\$D.1912.00	




Combined Fuel Tax Distribution Report





Combined Fuel Tax Distribution Report





Combined Fuel Tax Distribution Report


Revenue Period: Jul-2015

		Payments - FTA
<u>Source</u>	Destination	Amount
Payments - FTA	Cash	-\$82,180.40
Cash	Payments - FTA	\$171,988.61
Foreign Jurisdictions - FTA	Payments - FTA	\$5,642.92
General Fund - FTA	Payments - FTA	\$4,630.32
Local Government Road (SF) - FTA	Payments - FTA	\$23,986.14
State Road (SF) - FTA	Payments - FTA	\$221,894.74
Payments - FTA	Foreign Jurisdictions - FTA	-\$276,311.91
Payments - FTA	General Fund - FTA	-\$2,016.14
Payments - FTA	Local Government Road (SF) - FTA	-\$76.38
Payments - FTA	Refunds - FTA	-\$8,915.19
Payments - FTA	State Road (SF) - FTA	-\$1,430.08
		\$57,212.63

#### Devenente




**Combined Fuel Tax Distribution Report** 






Combined Fuel Tax Distribution Report






Combined Fuel Tax Distribution Report






Combined Fuel Tax Distribution Report





Combined Fuel Tax Distribution Report





Combined Fuel Tax Distribution Report


**Revenue Period:** Jul-2015

Amount		<b>Destination</b>	<u>Source</u>
\$83,127.66		Payments - FTJ	Cash
\$28.36	THE STATE	Payments - FTJ	Local Government Road (SF) - FTJ
\$269.40	O AND AND	Payments - FTJ	State Road (SF) - FTJ
-\$7,901.02	SF)	Local Government Road (SI - FTJ	Payments - FTJ
-\$206.79		Refunds - FTJ	Payments - FTJ
-\$75,092.80	12 3/5/	State Road (SF) - FTJ	Payments - FTJ
\$224.81	A COLOR NOT		

#### \_ -




Combined Fuel Tax Distribution Report






Combined Fuel Tax Distribution Report





**Combined Fuel Tax Distribution Report** 





Combined Fuel Tax Distribution Report

