

Combined Fuel Tax Distribution Report

Revenue Period:

Jul-2012

### **Santa Fe County**

Source Destination
County Road Santa Fe County

Municipal & County
Santa Fe County
Santa Fe County

\$5,914.74







Combined Fuel Tax Distribution Report

Revenue Period:

Jul-2012

### Santa Fe (City)

SourceDestinationAmountMunicipal & CountySanta Fe (City)\$62,867.88Municipal RoadSanta Fe (City)\$42,544.92

\$105,412.80



Combined Fuel Tax Distribution Report

Revenue Period:

Jul-2012

### **Edgewood**

SourceDestinationAmountMunicipal & CountyEdgewood\$6,164.62Municipal RoadEdgewood\$3,696.23

\$9,860.85





Combined Fuel Tax Distribution Report

Revenue Period:

Jul-2012

### **Bernalillo County**

Source **Destination** County Road

Municipal & County

Bernalillo County

Bernalillo County

**Amount** 

\$106,992.07

\$19,187.13

\$126,179.20





Combined Fuel Tax Distribution Report

Revenue Period:

Jul-2012

### <u>Albuquerque</u>

SourceDestinationAmountMunicipal RoadAlbuquerque\$169,429.39Municipal & CountyAlbuquerque\$306,459.60

\$475,888.99





Combined Fuel Tax Distribution Report

Revenue Period:

Jul-2012

### Los Ranchos de Alb.

<u>Source</u> Municipal Road **Destination** 

Los Ranchos de Alb.

**Amount** 

\$3,014.60

\$3,014.60





Combined Fuel Tax Distribution Report

Revenue Period:

Jul-2012

### <u>Tijeras</u>

SourceDestinationAmountMunicipal RoadTijeras\$417.00Municipal & CountyTijeras\$662.45

\$1,079.45





Combined Fuel Tax Distribution Report

Revenue Period:

Jul-2012

### **Eddy County**

SourceDestinationAmountMunicipal & CountyEddy County\$1,150.14County RoadEddy County\$22,205.12

\$23,355.26





Combined Fuel Tax Distribution Report

Revenue Period:

Jul-2012

### **Carlsbad**

SourceDestinationAmountMunicipal RoadCarlsbad\$14,429.24Municipal & CountyCarlsbad\$26,954.83

\$41,384.07





Combined Fuel Tax Distribution Report

Revenue Period:

Jul-2012

### **Artesia**

SourceDestinationAmountMunicipal RoadArtesia\$11,982.09Municipal & CountyArtesia\$15,630.38

\$27,612.47





Combined Fuel Tax Distribution Report

Revenue Period:

Jul-2012

### **Hope**

SourceDestinationAmountMunicipal RoadHope\$417.00

\$417.00





Combined Fuel Tax Distribution Report

Revenue Period:

Jul-2012

\$4,022.76

### **Loving**

<u>Source</u>	<b>Destination</b>		<u>Amount</u>
Municipal & County	Loving		\$2,613.78
Municipal Road	Loving	THE STATE	\$1,408.98



Combined Fuel Tax Distribution Report

Revenue Period:

Jul-2012

### **Chaves County**

Source **Destination** County Road **Chaves County** 

Municipal & County

**Chaves County** 

**Amount** 

\$24,965.79

\$578.56

\$25,544.35





Combined Fuel Tax Distribution Report

Revenue Period:

Jul-2012

#### **Roswell**

SourceDestinationAmountMunicipal RoadRoswell\$23,094.89Municipal & CountyRoswell\$37,682.29

\$60,777.18





Combined Fuel Tax Distribution Report

Revenue Period:

Jul-2012

#### **Dexter**

<u>Source</u>	<u>Destination</u>		<u>Amount</u>
Municipal & County	Dexter		\$1,099.77
Municipal Road	Dexter	THE STATE	\$723.49

\$1,823.26





Combined Fuel Tax Distribution Report

Revenue Period:

Jul-2012

### **Hagerman**

SourceDestinationAmountMunicipal & CountyHagerman\$598.72Municipal RoadHagerman\$417.00

\$1,015.72





Municipal Road

# **New Mexico Taxation and Revenue Department**

Combined Fuel Tax Distribution Report

Revenue Period:

Jul-2012

### **Lake Arthur**

SourceDestinationAmountMunicipal & CountyLake Arthur\$24.85

Lake Arthur \$417.00

\$441.85





Combined Fuel Tax Distribution Report

Revenue Period:

Jul-2012

### **Curry**

SourceDestinationAmountMunicipal & CountyCurry\$671.03County RoadCurry\$21,642.74

\$22,313.77





Combined Fuel Tax Distribution Report

Revenue Period:

Jul-2012

### **Clovis**

<u>Source</u>	<u>Destination</u>		<u>Amount</u>
Municipal & County	Clovis		\$20,839.46
Municipal Road	Clovis	THE STATE	\$12,937.74

\$33,777.20





Combined Fuel Tax Distribution Report

Revenue Period:

Jul-2012

### **Grady**

<u>Source</u>	<u>Destination</u>		<u>Amount</u>
Municipal & County	Grady		\$8.36
Municipal Road	Grady	THE STATE	\$417.00

\$425.36





Combined Fuel Tax Distribution Report

Revenue Period:

Jul-2012

\$4,906.21

### **Texico**

<u>Source</u>	<b>Destination</b>		<u>Amount</u>
Municipal & County	Texico		\$3,079.37
Municipal Road	Texico	THE STATE	\$1,826.84





Combined Fuel Tax Distribution Report

Revenue Period:

Jul-2012

### <u>Melrose</u>

SourceDestinationAmountMunicipal RoadMelrose\$417.00Municipal & CountyMelrose\$723.19

\$1,140.19





Combined Fuel Tax Distribution Report

Revenue Period:

Jul-2012

### **Lea County**

Source Destination Amount

County Road Lea County

Municipal & County Lea County

\$22,763.94

\$157.11

\$22,921.05





Combined Fuel Tax Distribution Report

Revenue Period:

Jul-2012

### **Hobbs**

SourceDestinationAmountMunicipal & CountyHobbs\$30,865.48Municipal RoadHobbs\$20,529.19

\$51,394.67





Combined Fuel Tax Distribution Report

Revenue Period:

Jul-2012

### **Eunice**

<u>Source</u>	<b>Destination</b>		<u>Amount</u>
Municipal & County	Eunice		\$3,065.44
Municipal Road	Eunice	THE STATE	\$1,865.08





Combined Fuel Tax Distribution Report

Revenue Period:

Jul-2012

### <u>Jal</u>

<u>Source</u>	<b>Destination</b>		<u>Amount</u>
Municipal Road	Jal		\$1,375.05
Municipal & County	Jal	THE STATE	\$2,241.86
		(8/A C A) 81	\$3,616.91





Combined Fuel Tax Distribution Report

Revenue Period:

Jul-2012

### **Lovington**

<u>Source</u>	<u>Destination</u>		<u>Amount</u>
Municipal Road	Lovington	0.5	\$5,465.09
Municipal & County	Lovington	THE STATE	\$8,920.93

\$14,386.02





Combined Fuel Tax Distribution Report

Revenue Period:

Jul-2012

\$2,714.27

### **Tatum**

<u>Source</u>	<b>Destination</b>		<u>Amount</u>
Municipal & County	Tatum		\$1,556.58
Municipal Road	Tatum	THE STATE	\$1,157.69





Combined Fuel Tax Distribution Report

Revenue Period:

Jul-2012

### **Dona Ana County**

SourceDestinationAmountCounty RoadDona Ana County\$45,132.72Municipal & CountyDona Ana County\$4,776.51

\$49,909.23





Combined Fuel Tax Distribution Report

Revenue Period:

Jul-2012

### **Las Cruces**

Source Destination Amount

Municipal Road Las Cruces

Municipal & County Las Cruces

\$46,754.85

\$68,740.15

\$115,495.00






Combined Fuel Tax Distribution Report

Revenue Period:

Jul-2012

### **Hatch**

<u>Source</u>	<b>Destination</b>		<u>Amount</u>
Municipal Road	Hatch		\$417.00
Municipal & County	Hatch	THE STATE	\$130.61
		16 10 0 00	





Combined Fuel Tax Distribution Report

Revenue Period:

Jul-2012

### **Mesilla**

SourceDestinationAmountMunicipal RoadMesilla\$417.00

\$417.00





Combined Fuel Tax Distribution Report

Revenue Period:

Jul-2012

\$2,753.12

### **Sunland Park**

<u>Source</u>	<u>Destination</u>	<u>Amount</u>
Municipal Road	Sunland Park	\$1,090.25
Municipal & County	Sunland Park	\$1,662.87
	1000	@\`C.\



Combined Fuel Tax Distribution Report

Revenue Period:

Jul-2012

### **Anthony**

SourceDestinationAmountMunicipal RoadAnthony\$417.00

\$417.00





Combined Fuel Tax Distribution Report

Revenue Period:

Jul-2012

### **Grant County**

SourceDestinationAmountCounty RoadGrant County\$11,792.79Municipal & County\$914.30

\$12,707.09





Combined Fuel Tax Distribution Report

Revenue Period:

Jul-2012

### **Silver City**

SourceDestinationAmountMunicipal & CountySilver City\$11,999.20Municipal RoadSilver City\$5,414.73

\$17,413.93





Combined Fuel Tax Distribution Report

Revenue Period:

Jul-2012

### **Bayard**

<u>Source</u>	<u>Destination</u>		<u>Amount</u>
Municipal & County	Bayard		\$569.80
Municipal Road	Bayard	THE STATE	\$560.61

\$1,130.41





Combined Fuel Tax Distribution Report

Revenue Period:

Jul-2012

### Santa Clara

<u>Source</u>	<b>Destination</b>		<u>Amount</u>
Municipal Road	Santa Clara		\$417.00
Municipal & County	Santa Clara	THE STATE	\$275.84







Combined Fuel Tax Distribution Report

Revenue Period:

Jul-2012

### **Hurley**

<u>Source</u>	<b>Destination</b>		<u>Amount</u>
Municipal & County	Hurley		\$255.55
Municipal Road	Hurley	THE STATE	\$417.00







Combined Fuel Tax Distribution Report

Revenue Period:

Jul-2012

### **Colfax County**

<u>Source</u>	<b>Destination</b>		<u>Amount</u>
County Road	Colfax County		\$8,692.43
Municipal & County	Colfax County	THE STATE	\$469.53

\$9,161.96





Combined Fuel Tax Distribution Report

Revenue Period:

Jul-2012

#### **Raton**

SourceDestinationAmountMunicipal & CountyRaton\$8,272.74Municipal RoadRaton\$4,603.08

\$12,875.82





Combined Fuel Tax Distribution Report

Revenue Period:

Jul-2012

\$551.53

#### **Maxwell**

<u>Source</u>	<b>Destination</b>		<u>Amount</u>
Municipal Road	Maxwell		\$417.00
Municipal & County	Maxwell	THE STATE	\$134.53






Combined Fuel Tax Distribution Report

Revenue Period:

Jul-2012

### **Springer**

<u>Source</u>	<b>Destination</b>		<u>Amount</u>
Municipal Road	Springer		\$1,354.07
Municipal & County	Springer	THE STATE	\$5,066.89





Combined Fuel Tax Distribution Report

Revenue Period:

Jul-2012

#### **Cimarron**

<u>Source</u>	<u>Destination</u>		<u>Amount</u>
Municipal Road	Cimarron		\$690.63
Municipal & County	Cimarron	THE STATE	\$4,210.02

\$4,900.65





Combined Fuel Tax Distribution Report

Revenue Period:

Jul-2012

### **Eagle Nest**

SourceDestinationAmountMunicipal & CountyEagle Nest\$767.25Municipal RoadEagle Nest\$417.00

\$1,184.25





Combined Fuel Tax Distribution Report

Revenue Period:

Jul-2012

### **Angel Fire**

<u>Source</u>	<b>Destination</b>		<u>Amount</u>
Municipal Road	Angel Fire		\$609.02
Municipal & County	Angel Fire	THE STATE	\$1,788.27

\$2,397.29





Combined Fuel Tax Distribution Report

Revenue Period:

Jul-2012

### **QuayCounty**

Source Destination Amount

Municipal & County QuayCounty

County Road QuayCounty

\$15,454.77

\$15,562.46

\$107.69





Combined Fuel Tax Distribution Report

Revenue Period:

Jul-2012

#### **Tucumcari**

Source De Municipal & County Tu

Municipal Road

**Destination** 

Tucumcari

Tucumcari

**Amount** 

\$14,004.71

\$7,640.35

\$21,645.06





Combined Fuel Tax Distribution Report

Revenue Period:

Jul-2012

### San Jon

SourceDestinationAmountMunicipal & CountySan Jon\$1,496.20Municipal RoadSan Jon\$787.82

\$2,284.02





Combined Fuel Tax Distribution Report

Revenue Period:

Jul-2012

#### <u>Logan</u>

<u>Source</u>	<u>Destination</u>		<u>Amount</u>
Municipal Road	Logan		\$887.30
Municipal & County	Logan	THE STATE	\$1,561.09

\$2,448.39





Combined Fuel Tax Distribution Report

Revenue Period:

Jul-2012

#### **House**

<u>Source</u>	<u>Destination</u>		<u>Amount</u>
Municipal Road	House		\$417.00
Municipal & County	House	THE STATE	\$17.30







Combined Fuel Tax Distribution Report

Revenue Period:

Jul-2012

### **Roosevelt County**

SourceDestinationAmountCounty RoadRoosevelt County\$16,537.15Municipal & CountyRoosevelt County\$2,247.71

\$18,784.86





Combined Fuel Tax Distribution Report

Revenue Period:

Jul-2012

### **Portales**

<u>Source</u>	<b>Destination</b>		<u>Amount</u>
Municipal Road	Portales		\$5,570.50
Municipal & County	Portales	THE STATE	\$8,304.54

\$13,875.04





Combined Fuel Tax Distribution Report

Revenue Period:

Jul-2012

#### <u>Elida</u>

SourceDestinationAmountMunicipal & CountyElida\$584.59Municipal RoadElida\$417.00

\$1,001.59





Combined Fuel Tax Distribution Report

Revenue Period:

Jul-2012

#### **Dora**

<u>Source</u>	<b>Destination</b>		<u>Amount</u>
Municipal Road	Dora		\$417.00
Municipal & County	Dora	THE STATE	\$65.37

\$482.37





Combined Fuel Tax Distribution Report

Revenue Period:

Jul-2012

### **Causey**

<u>Source</u>	<b>Destination</b>		<u>Amount</u>
Municipal Road	Causey		\$417.00
Municipal & County	Causey	THE STATE	\$2.68

\$419.68





Combined Fuel Tax Distribution Report

Revenue Period:

Jul-2012

### **Floyd**

<u>Source</u>	<b>Destination</b>		<u>Amount</u>
Municipal & County	Floyd		\$5.07
Municipal Road	Floyd	THE STATE	\$417.00

\$422.07





Combined Fuel Tax Distribution Report

Revenue Period:

Jul-2012

### **San Miguel County**

<u>Source</u>	<u>Destination</u>	<u>Amount</u>
County Road	San Miguel County	\$9,870.93
Municipal & County	San Miguel County	\$1,391.76

\$11,262.69





Combined Fuel Tax Distribution Report

Revenue Period:

Jul-2012

### Las Vegas

<u>Source</u>	<u>Destination</u>		<u>Amount</u>
Municipal Road	Las Vegas		\$10,935.58
Municipal & County	Las Vegas	THE STATE	\$17,362.92

\$28,298.50





Combined Fuel Tax Distribution Report

Revenue Period:

Jul-2012

#### **Pecos**

<u>Source</u>	<b>Destination</b>		<u>Amount</u>
Municipal Road	Pecos		\$614.60
Municipal & County	Pecos	THE STATE	\$1,134.90

\$1,749.50





Combined Fuel Tax Distribution Report

Revenue Period:

Jul-2012

### **McKinley County**

SourceDestinationAmountMunicipal & CountyMcKinley County\$12,661.74County RoadMcKinley County\$19,566.49

\$32,228.23





Combined Fuel Tax Distribution Report

Revenue Period:

Jul-2012

### <u>Gallup</u>

SourceDestinationAmountMunicipal & CountyGallup\$55,338.79Municipal RoadGallup\$34,405.17

\$89,743.96





Combined Fuel Tax Distribution Report

Revenue Period:

Jul-2012

### **Valencia County**

SourceDestinationAmountCounty RoadValencia County\$16,766.50Municipal & CountyValencia County\$3,717.88

\$20,484.38





Combined Fuel Tax Distribution Report

Revenue Period:

Jul-2012

#### <u>Belen</u>

<u>Source</u>	<b>Destination</b>	Amount	
Municipal & County	Belen	\$	6,276.40
Municipal Road	Belen	THE STATE	54,833.31

\$11,109.71





Combined Fuel Tax Distribution Report

Revenue Period:

Jul-2012

### **Los Lunas**

<u>Source</u>	<u>Destination</u>		<u>Amount</u>
Municipal Road	Los Lunas	0.00	\$16,180.92
Municipal & County	Los Lunas	THE STATE	\$24,308.30

\$40,489.22





Combined Fuel Tax Distribution Report

Revenue Period:

Jul-2012

### Peralta (City)

SourceDestinationAmountMunicipal RoadPeralta (City)\$417.00

\$417.00





Combined Fuel Tax Distribution Report

Revenue Period:

Jul-2012

### **Bosque Farms**

<u>Source</u>	<u>Destination</u>		<u>Amount</u>
Municipal Road	Bosque Farms		\$919.51
Municipal & County	Bosque Farms	THE STATE	\$939.88

\$1,859.39





Municipal & County

### **New Mexico Taxation and Revenue Department**

Combined Fuel Tax Distribution Report

Revenue Period:

Jul-2012

### **Otero County**

SourceDestinationAmountCounty RoadOtero County\$26,906.96

Otero County \$673.88

\$27,580.84





Combined Fuel Tax Distribution Report

Revenue Period:

Jul-2012

### <u>Alamogordo</u>

SourceDestinationAmountMunicipal & CountyAlamogordo\$21,919.52Municipal RoadAlamogordo\$13,522.08

\$35,441.60





Combined Fuel Tax Distribution Report

Revenue Period:

Jul-2012

### Cloudcroft

<u>Source</u>	<b>Destination</b>		<u>Amount</u>
Municipal Road	Cloudcroft		\$564.92
Municipal & County	Cloudcroft	THE STATE	\$890.66

\$1,455.58





Combined Fuel Tax Distribution Report

Revenue Period:

Jul-2012

### <u>Tularosa</u>

<u>Source</u>	<b>Destination</b>		<u>Amount</u>
Municipal Road	Tularosa		\$1,602.25
Municipal & County	Tularosa	THE STATE	\$2,766.80





Combined Fuel Tax Distribution Report

Revenue Period:

Jul-2012

### **San Juan County**

<u>Source</u>	<u>Destination</u>		<u>Amount</u>
County Road	San Juan County		\$27,533.50
Municipal & County	San Juan County	THE STATE	\$33,997.03

\$61,530.53





Combined Fuel Tax Distribution Report

Revenue Period:

Jul-2012

### **Farmington**

SourceDestinationAmountMunicipal & CountyFarmington\$26,110.54Municipal RoadFarmington\$19,374.83

\$45,485.37





Combined Fuel Tax Distribution Report

Revenue Period:

Jul-2012

#### **Aztec**

<u>Source</u>	<u>Destination</u>		<u>Amount</u>
Municipal Road	Aztec		\$5,050.22
Municipal & County	Aztec	THE STATE	\$7,848.67

\$12,898.89





Combined Fuel Tax Distribution Report

Revenue Period:

Jul-2012

#### **Bloomfield**

SourceDestinationAmountMunicipal RoadBloomfield\$6,531.58Municipal & CountyBloomfield\$15,603.72

\$22,135.30





Combined Fuel Tax Distribution Report

Revenue Period:

Jul-2012

### **Rio Arriba County**

<u>Source</u>	<u>Destination</u>		<u>Amount</u>
County Road	Rio Arriba County		\$14,628.70
Municipal & County	Rio Arriba County	THE STATE	\$1,054.20

\$15,682.90





Combined Fuel Tax Distribution Report

Revenue Period:

Jul-2012

#### **Chama**

<u>Source</u>	<b>Destination</b>		<u>Amount</u>
Municipal Road	Chama		\$990.13
Municipal & County	Chama	WHE STATE	\$2,071.32

\$3,061.45





Combined Fuel Tax Distribution Report

Revenue Period:

Jul-2012

### **Espanola (Rio Arriba)**

<u>Source</u>	<u>Destination</u>		<u>Amount</u>
Municipal & County	Espanola (Rio Arriba)	0.77	\$17,347.75
Municipal Road	Espanola (Rio Arriba)	THE STATE	\$10,963.43

\$28,311.18





Combined Fuel Tax Distribution Report

Revenue Period:

Jul-2012

### **Union County**

<u>Source</u>	<u>Destination</u>		<u>Amount</u>
Municipal & County	Union County		\$361.04
County Road	Union County	THE STATE	\$13,467.72
Union County	Finance Authority	18 A B B S	-\$13,828.76

\$0.00



Combined Fuel Tax Distribution Report

Revenue Period:

Jul-2012

\$4,752.99

### **Clayton**

<u>Source</u>	<b>Destination</b>	<u>Amount</u>
Municipal Road	Clayton	\$1,929.72
Municipal & County	Clayton	\$2,823.27
		3 (2)





Combined Fuel Tax Distribution Report

Revenue Period:

Jul-2012

### **Des Moines**

<u>Source</u>	<b>Destination</b>		<u>Amount</u>
Municipal Road	Des Moines		\$417.00
Municipal & County	Des Moines	THE STATE	\$122.48

\$539.48





Combined Fuel Tax Distribution Report

Revenue Period:

Jul-2012

### **Grenville**

SourceDestinationAmountMunicipal & CountyGrenville\$25.95Municipal RoadGrenville\$417.00

\$442.95





Combined Fuel Tax Distribution Report

Revenue Period:

Jul-2012

#### **Folsom**

<u>Source</u>	<u>Destination</u>		<u>Amount</u>
Municipal Road	Folsom		\$417.00
Municipal & County	Folsom	WHE STATE	\$6.75

\$423.75





Combined Fuel Tax Distribution Report

Revenue Period:

Jul-2012

### **Luna County**

Source Destination Amount

County Road Luna County \$23,878.79

Municipal & County Luna County \$712.87





Combined Fuel Tax Distribution Report

Revenue Period:

Jul-2012

### **Deming**

Source Destination

Municipal & County Deming

Municipal Road Deming

<u>Amount</u>

\$14,188.52

\$8,924.30

\$23,112.82





Combined Fuel Tax Distribution Report

Revenue Period:

Jul-2012

\$719.40

### **Columbus**

<u>Source</u>	<b>Destination</b>		<u>Amount</u>
Municipal & County	Columbus		\$302.40
Municipal Road	Columbus	THE STATE	\$417.00





Combined Fuel Tax Distribution Report

Revenue Period:

Jul-2012

### **Taos County**

SourceDestinationAmountMunicipal & CountyTaos County\$1,737.55County RoadTaos County\$10,359.05

\$12,096.60





Combined Fuel Tax Distribution Report

Revenue Period:

Jul-2012

\$23,004.86

### Taos (City)

<u>Source</u>	<b>Destination</b>		<u>Amount</u>
Municipal & County	Taos (City)		\$14,844.37
Municipal Road	Taos (City)	THE STATE	\$8,160.49



Combined Fuel Tax Distribution Report

Revenue Period:

Jul-2012

**Amount** 

#### **Questa**

Source Destination

Municipal & County Questa

Municipal Road Questa

\$1,638.52

\$1,007.64

\$630.88





Combined Fuel Tax Distribution Report

Revenue Period:

Jul-2012

### **Red River**

<u>Source</u>	<b>Destination</b>		<u>Amount</u>
Municipal & County	Red River		\$443.43
Municipal Road	Red River	THE STATE	\$417.00

\$860.43





Combined Fuel Tax Distribution Report

Revenue Period:

Jul-2012

### **Taos Ski Valley**

<u>Amount</u>		<u>Destination</u>	<u>Source</u>
\$417.00		Taos Ski Valley	Municipal Road
\$36.10	THE STATE	Taos Ski Valley	Municipal & County





Combined Fuel Tax Distribution Report

Revenue Period:

Jul-2012

### **Sierra County**

SourceDestinationAmountMunicipal & CountySierra County\$2,639.92County RoadSierra County\$7,647.63

\$10,287.55





Combined Fuel Tax Distribution Report

Revenue Period:

Jul-2012

\$5,123.66

### **Truth or Consequences**

<u>Source</u>	<u>Destination</u>	<u>Amount</u>	
Municipal & County	Truth or Consequences	\$2,945.30	
Municipal Road	Truth or Consequences	\$2,178.36	THE STATE
	16.7		6 6 6 6 6



Municipal Road

### **New Mexico Taxation and Revenue Department**

Combined Fuel Tax Distribution Report

Revenue Period:

Jul-2012

### **Williamsburg**

SourceDestinationAmountMunicipal & CountyWilliamsburg\$819.80

Williamsburg \$417.00

\$1,236.80





Combined Fuel Tax Distribution Report

Revenue Period:

Jul-2012

### **Elephant Butte**

<u>Amount</u>		<u>Destination</u>	<u>Source</u>
\$633.20		Elephant Butte	Municipal Road
\$1,408.34	THE STATE	Elephant Butte	Municipal & County

\$2,041.54





Combined Fuel Tax Distribution Report

Revenue Period:

Jul-2012

\$11,865.60

### **Torrance County**

<u>Amount</u>		<u>Destination</u>	<u>Source</u>
\$942.94		Torrance County	Municipal & County
\$13,065.87	THE STATE	Torrance County	County Road
-\$2,143.21	/8/ACA (%)	Finance Authority	Torrance County



Combined Fuel Tax Distribution Report

Revenue Period:

Jul-2012

### **Mountainair**

SourceDestinationAmountMunicipal RoadMountainair\$782.00Municipal & CountyMountainair\$806.35

\$1,588.35





Combined Fuel Tax Distribution Report

Revenue Period:

Jul-2012

### **Moriarty**

Source

Municipal & County

Municipal Road

<u>Destination</u>

Moriarty

Moriarty

<u>Amount</u>

\$12,547.99

\$7,940.49

\$20,488.48





Combined Fuel Tax Distribution Report

Revenue Period:

Jul-2012

### **Willard**

SourceDestinationAmountMunicipal RoadWillard\$417.00

\$417.00





Combined Fuel Tax Distribution Report

Revenue Period:

Jul-2012

### **Encino**

<u>Source</u>	<b>Destination</b>		<u>Amount</u>
Municipal & County	Encino		\$218.43
Municipal Road	Encino	THE STATE	\$417.00







Combined Fuel Tax Distribution Report

Revenue Period:

Jul-2012

### **Estancia**

<u>Source</u>	<b>Destination</b>		<u>Amount</u>
Municipal Road	Estancia		\$771.40
Municipal & County	Estancia	THE STATE	\$1,013.92

\$1,785.32





Combined Fuel Tax Distribution Report

Revenue Period:

Jul-2012

### **Hidalgo County**

Source Destination

County Road Hidalgo County

Municipal & County Hidalgo County

**Amount** 

\$7,929.98

\$608.77

\$8,538.75





Combined Fuel Tax Distribution Report

Revenue Period:

Jul-2012

### **Lordsburg**

<u>Source</u>	<u>Destination</u>		<u>Amount</u>
Municipal Road	Lordsburg		\$6,599.77
Municipal & County	Lordsburg	THE STATE	\$11,057.94

\$17,657.71





Combined Fuel Tax Distribution Report

Revenue Period:

Jul-2012

### <u>Virden</u>

SourceDestinationAmountMunicipal RoadVirden\$417.00

\$417.00





Combined Fuel Tax Distribution Report


Revenue Period:

Jul-2012

### **Guadalupe County**

<u>Source</u>	<u>Destination</u>		<u>Amount</u>
County Road	Guadalupe County		\$10,031.71
Municipal & County	Guadalupe County	THE STATE	\$2,425.74

\$12,457.45





Combined Fuel Tax Distribution Report

Revenue Period:

Jul-2012

### Santa Rosa

Source <u>Destination</u> <u>Amount</u>

Municipal & County Santa Rosa

Municipal Road Santa Rosa

\$10,627.37

\$5,818.81

\$16,446.18





Combined Fuel Tax Distribution Report

Revenue Period:

Jul-2012

### **Vaughn**

SourceDestinationAmountMunicipal & CountyVaughn\$1,573.65Municipal RoadVaughn\$1,015.87

\$2,589.52





Combined Fuel Tax Distribution Report

Revenue Period:

Jul-2012

**Amount** 

### **Socorro County**

<u>Source</u> <u>Destination</u>

County Road Socorro County \$16,412.54

Municipal & County \$897.66

\$17,310.20





Combined Fuel Tax Distribution Report

Revenue Period:

Jul-2012

#### Socorro (City)

<u>Source</u>	<b>Destination</b>		<u>Amount</u>
Municipal Road	Socorro (City)		\$6,702.85
Municipal & County	Socorro (City)	THE STATE	\$9,114.41

\$15,817.26





Combined Fuel Tax Distribution Report

Revenue Period:

Jul-2012

#### **Magdalena**

<u>Source</u>	<u>Destination</u>		<u>Amount</u>
Municipal Road	Magdalena		\$417.00
Municipal & County	Magdalena	THE STATE	\$511.29

\$928.29





Combined Fuel Tax Distribution Report

Revenue Period:

Jul-2012

#### **Lincoln County**

<u>Source</u>	<u>Destination</u>		<u>Amount</u>
County Road	Lincoln County		\$11,595.89
Municipal & County	Lincoln County	THE STATE	\$1,955.36

\$13,551.25





Combined Fuel Tax Distribution Report

Revenue Period:

Jul-2012

#### **Ruidoso**

Source	<u>Destination</u>	<u>Amount</u>
Municipal Road	Ruidoso	\$4,257.40
Municipal & County	Ruidoso	\$7,295.85
Ruidoso	Finance Authority	-\$8,697.00
	/5/H73/48/2017	\$2,856.25



Combined Fuel Tax Distribution Report

Revenue Period:

Jul-2012

#### **Capitan**

<u>Source</u>	<u>Destination</u>		<u>Amount</u>
Municipal & County	Capitan		\$931.70
Municipal Road	Capitan	THE STATE	\$523.38

\$1,455.08





Combined Fuel Tax Distribution Report

Revenue Period:

Jul-2012

#### **Carrizozo**

<u>Source</u>	<u>Destination</u>		<u>Amount</u>
Municipal Road	Carrizozo		\$912.93
Municipal & County	Carrizozo	THE STATE	\$1,298.73

\$2,211.66





Combined Fuel Tax Distribution Report

Revenue Period:

Jul-2012

#### **Corona**

SourceDestinationAmountMunicipal & CountyCorona\$63.12Municipal RoadCorona\$417.00

\$480.12





Combined Fuel Tax Distribution Report

Revenue Period:

Jul-2012

\$652.93

\$417.00

#### **Ruidoso Downs**

Source Destination

Municipal & County Ruidoso Downs

Municipal Road Ruidoso Downs

\$1,069.93



Combined Fuel Tax Distribution Report

Revenue Period:

Jul-2012

\$3,339.78

#### **De Baca County**

Source	<b>Destination</b>		<u>Amount</u>
County Road	De Baca County		\$9,387.19
Municipal & County	De Baca County	THE STATE	\$123.44
De Baca County	Finance Authority	8/ACA94	-\$6,170.85
		A LIMAN CONTRACTOR OF THE PARTY	



Combined Fuel Tax Distribution Report

Revenue Period:

Jul-2012

#### **Fort Sumner**

Source **Destination Amount** Municipal & County

Fort Sumner

\$1,500.17 Municipal Road Fort Sumner \$763.41

\$2,263.58





Combined Fuel Tax Distribution Report

Revenue Period:

Jul-2012

#### **Catron County**

SourceDestinationAmountCounty RoadCatron County\$10,784.55Municipal & CountyCatron County\$383.99

\$11,168.54





Combined Fuel Tax Distribution Report

Revenue Period:

Jul-2012

#### **Reserve**

<u>Source</u>	<u>Destination</u>		<u>Amount</u>
Municipal Road	Reserve		\$417.00
Municipal & County	Reserve	THE STATE	\$647.23

\$1,064.23





Combined Fuel Tax Distribution Report

Revenue Period:

Jul-2012

#### **Sandoval County**

Source Destination Amount

County Road Sandoval County \$35,874.69

Municipal & County \$andoval County \$609.80

\$36,484.49





Combined Fuel Tax Distribution Report

Revenue Period:

Jul-2012

#### **Bernalillo City**

SourceDestinationAmountMunicipal RoadBernalillo City\$10,615.97Municipal & CountyBernalillo City\$16,218.96

\$26,834.93





Combined Fuel Tax Distribution Report

Revenue Period:

Jul-2012

#### **Jemez Springs**

SourceDestinationAmountMunicipal RoadJemez Springs\$417.00

\$417.00





Combined Fuel Tax Distribution Report

Revenue Period:

Jul-2012

#### <u>Cuba</u>

<u>Source</u>	<b>Destination</b>	<u>Amount</u>		<u>Amount</u>
Municipal & County	Cuba	\$3,614.0		\$3,614.60
Municipal Road	Cuba	\$2,292.0	THE STATE	\$2,292.08
Cuba	Finance Authority	-\$1,308.0	(4 A Q A 9)	-\$1,308.00
	/.	<del></del>	/5/A5 1 1 2 \	\$4,598.68



Combined Fuel Tax Distribution Report

Revenue Period:

Jul-2012

#### San Ysidro

SourceDestinationAmountMunicipal RoadSan Ysidro\$619.94Municipal & CountySan Ysidro\$1,047.83

\$1,667.77





Combined Fuel Tax Distribution Report

Revenue Period:

Jul-2012

\$432.73

#### **Corrales (Sandoval)**

<u>Source</u>	<b>Destination</b>		<u>Amount</u>
Municipal Road	Corrales (Sandoval)		\$417.00
Municipal & County	Corrales (Sandoval)	THE STATE	\$15.73
	,	6 0 0 0	





Combined Fuel Tax Distribution Report

Revenue Period:

Jul-2012

#### Rio Rancho (Sandoval)

<u>Source</u>	<u>Destination</u>		<u>Amount</u>
Municipal & County	Rio Rancho (Sandoval)		\$25,665.72
Municipal Road	Rio Rancho (Sandoval)	THE STATE	\$15,705.75

\$41,371.47



Combined Fuel Tax Distribution Report

Revenue Period:

Jul-2012

#### **Mora County**

<u>Source</u>	<b>Destination</b>		<u>Amount</u>
Municipal & County	Mora County		\$1,273.25
County Road	Mora County	THE STATES	\$5,724.21
Mora County	Finance Authority	5 A G A SA	-\$4,155.00
	/	/A-32 (A-32)	£2.942.46



Combined Fuel Tax Distribution Report

Revenue Period:

Jul-2012

#### **Wagon Mound**

<u>Source</u> Municipal & County

Municipal Road

**Destination** 

Wagon Mound

Wagon Mound

**Amount** 

\$1,212.15

\$656.03

\$1,868.18





Combined Fuel Tax Distribution Report

Revenue Period:

Jul-2012

#### **Harding County**

Source

Municipal & County

County Road

Destination

**Harding County** 

**Harding County** 

**Amount** 

\$82.75

\$6,496.30

\$6,579.05






Combined Fuel Tax Distribution Report

Revenue Period:

Jul-2012

#### **Roy**

Source	<b>Destination</b>		<u>Amount</u>
Municipal & County	Roy		\$28.74
Municipal Road	Roy	THE STATE	\$417.00
		16 10 0 0 0 O	





Combined Fuel Tax Distribution Report

Revenue Period:

Jul-2012

#### **Mosquero (Harding)**

<u>Amount</u>		<u>Destination</u>	<u>Source</u>
\$55.96		Mosquero (Harding)	Municipal & County
\$417.00	THE STATE	Mosquero (Harding)	Municipal Road

\$472.96





Combined Fuel Tax Distribution Report

Revenue Period:

Jul-2012

#### **Los Alamos City/County**

<u>Source</u>	<u>Destination</u>	<u>Amount</u>	
County Road	Los Alamos City/County	\$4,103.03	0.77
Municipal & County	Los Alamos City/County	\$11,564.20	THE STATE
Municipal Road	Los Alamos City/County	\$4,245.90	4 A B A S
	/2	\$19,913.13	3/A3 (A) (2)



Combined Fuel Tax Distribution Report

Revenue Period:

Jul-2012

#### **Cibola County**

<u>Source</u>	<u>Destination</u>		<u>Amount</u>
County Road	Cibola County		\$9,695.02
Municipal & County	Cibola County	THE STATE	\$4,511.17

\$14,206.19





Combined Fuel Tax Distribution Report

Revenue Period:

Jul-2012

#### <u>Milan</u>

SourceDestinationAmountMunicipal & CountyMilan\$9,404.00Municipal RoadMilan\$6,325.31

\$15,729.31





Combined Fuel Tax Distribution Report

Revenue Period:

Jul-2012

#### **Grants**

<u>Source</u>	<b>Destination</b>		<u>Amount</u>
Municipal & County	Grants		\$4,445.66
Municipal Road	Grants	THE STATE	\$3,257.18

\$7,702.84





Combined Fuel Tax Distribution Report

Revenue Period:

Jul-2012

#### Payments - FID

<u>Source</u>	<b>Destination</b>		<u>Amount</u>
Payments - FID	Cash		-\$86.78
Cash	Payments - FID	THE STATE	\$95,708.57
General Fund - FID	Payments - FID	4 A Q A (%)	\$281,120.37
Payments - FID	General Fund - FID	7/F/SERENZ\	-\$45,913.35
Payments - FID	Refunds - FID	1 HID-457888 121	-\$288,773.98
	(0		\$42,054.83



Combined Fuel Tax Distribution Report

Revenue Period:

Jul-2012

#### **General Fund - FID**

<u>Amount</u>		<b>Destination</b>	<u>Source</u>
-\$281,120.37		Payments - FID	General Fund - FID
\$45,913.35	THE STATE	General Fund - FID	Payments - FID
\$418.00	4 A Q A SA	General Fund - FID	Refunds - FID
-\$12,737.00	3/H3/4/2\	Refunds - FID	General Fund - FID
-\$247,526.02		1	



Combined Fuel Tax Distribution Report

Revenue Period:

Jul-2012

#### **Refunds - FID**

<u>Source</u>	<u>Destination</u>		<u>Amount</u>
Refunds - FID	General Fund - FID		-\$418.00
General Fund - FID	Refunds - FID	THE STATE	\$12,737.00
Payments - FID	Refunds - FID	18 A B A S	\$288,773.98

\$301,092.98



Combined Fuel Tax Distribution Report

Revenue Period:

Jul-2012

