
TAXATION REVENUE Combined Fuel Tax Distribution Report



Combined Fuel Tax Distribution Report


TAXATION

M

&


EXICO

UΕ






Combined Fuel Tax Distribution Report



TAXATION REVENUE **Combined Fuel Tax Distribution Report** 



Combined Fuel Tax Distribution Report


TAXATION

M

&

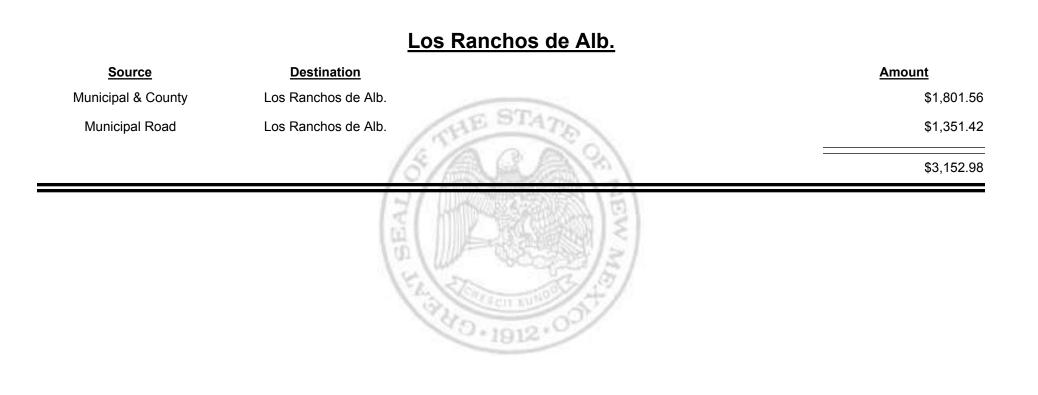
EXICO

UE






**Combined Fuel Tax Distribution Report** 



Combined Fuel Tax Distribution Report

Revenue Period: Jun-2018



TAXATION REVENUE



**Combined Fuel Tax Distribution Report** 

Revenue Period: Jun-2018

# Source Destination Amount Municipal Road Edgewood (Bernalillo) \$417.00 \$417.00 \$417.00

Combined Fuel Tax Distribution Report


TAXATION

M


&

EXICO


UE



TAXATION REVENUE Combined Fuel Tax Distribution Report



TAXATION REVENUE Combined Fuel Tax Distribution Report




Combined Fuel Tax Distribution Report

TAXATION

UE

MEXICO

&




Combined Fuel Tax Distribution Report

TAXATION


UE

MEXICO

&



TAXATION REVENUE **Combined Fuel Tax Distribution Report** 




Combined Fuel Tax Distribution Report

TAXATION

&


UE

MEXICO






Combined Fuel Tax Distribution Report





Combined Fuel Tax Distribution Report



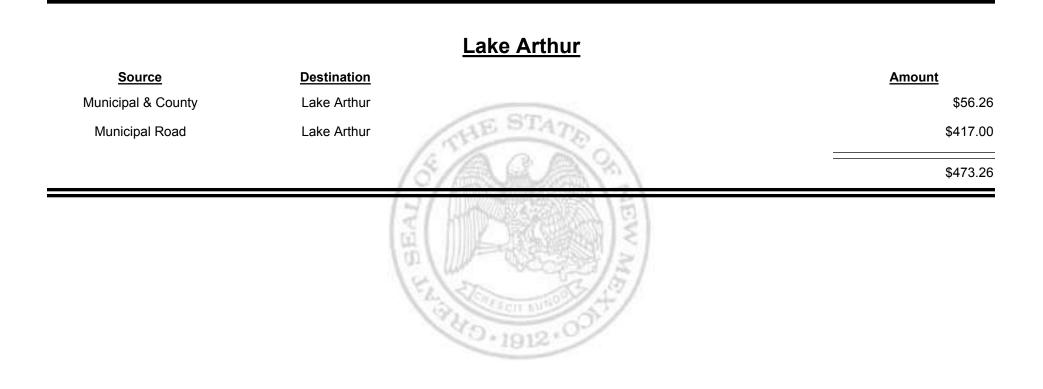
Combined Fuel Tax Distribution Report

TAXATION

&

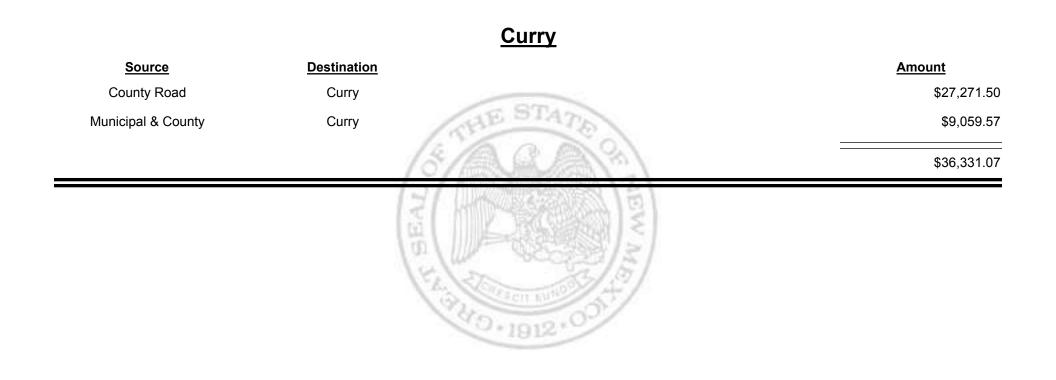
UE

MEXICO






Combined Fuel Tax Distribution Report






Combined Fuel Tax Distribution Report




Combined Fuel Tax Distribution Report






TAXATION REVENUE Combined Fuel Tax Distribution Report



TAXATION REVENUE Combined Fuel Tax Distribution Report



Combined Fuel Tax Distribution Report


TAXATION

M

&


EXICO

UE






Combined Fuel Tax Distribution Report




TAXATION &

Combined Fuel Tax Distribution Report




Combined Fuel Tax Distribution Report





TAXATION &

Combined Fuel Tax Distribution Report




Combined Fuel Tax Distribution Report

TAXATION

&


UE

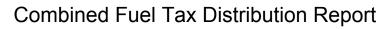
MEXICO





Combined Fuel Tax Distribution Report






TAXATION

M

&

EXICO

UE



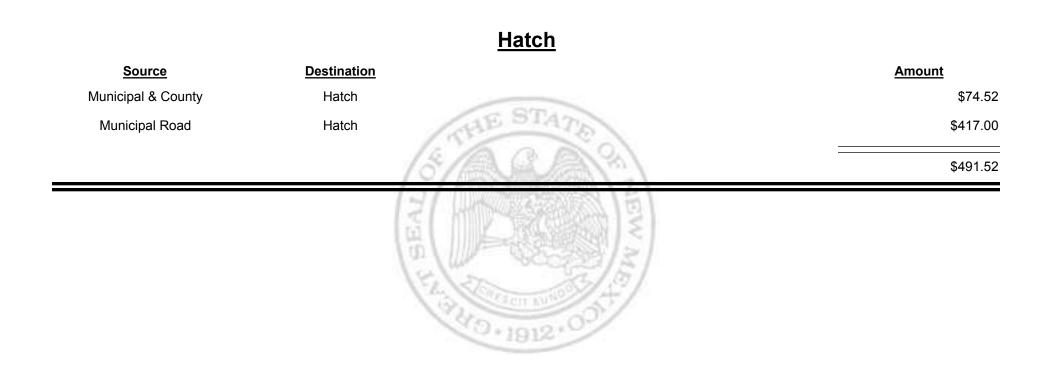
Combined Fuel Tax Distribution Report

TAXATION


&

UE

MEXICO



TAXATION REVENUE Combined Fuel Tax Distribution Report



Combined Fuel Tax Distribution Report


TAXATION

M

&


EXICO

UΕ





Combined Fuel Tax Distribution Report






Combined Fuel Tax Distribution Report



Combined Fuel Tax Distribution Report

Revenue Period: Jun-2018



TAXATION REVENUE


Combined Fuel Tax Distribution Report

TAXATION

&

UE

MEXICO




Combined Fuel Tax Distribution Report

TAXATION

&

UE

MEXICO




Combined Fuel Tax Distribution Report

TAXATION

&


UE

MEXICO





**Combined Fuel Tax Distribution Report** 




Combined Fuel Tax Distribution Report

TAXATION

&

UE

MEXICO




Combined Fuel Tax Distribution Report

TAXATION


&

UE


MEXICO



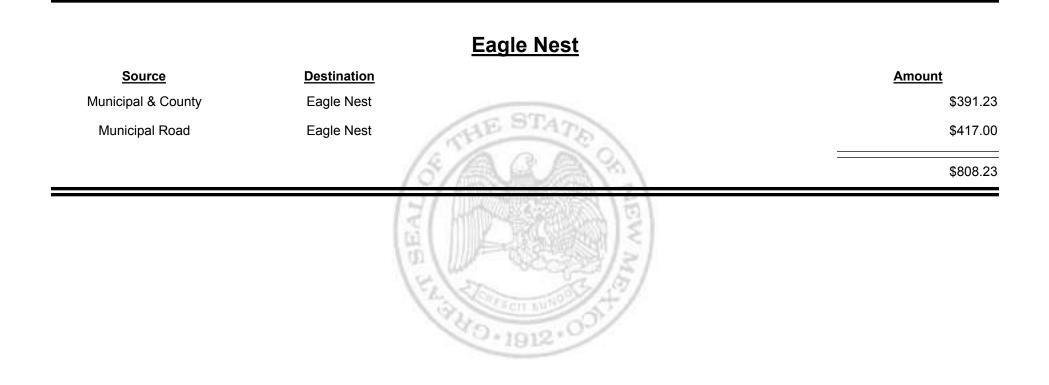
TAXATION REVENUE Combined Fuel Tax Distribution Report



TAXATION REVENUE Combined Fuel Tax Distribution Report




Combined Fuel Tax Distribution Report





TAXATION REVENUE Combined Fuel Tax Distribution Report



Combined Fuel Tax Distribution Report


TAXATION

M

&

EXICO

UE




Combined Fuel Tax Distribution Report

TAXATION

&


UE

MEXICO



Combined Fuel Tax Distribution Report

Revenue Period: Jun-2018



TAXATION

M

&

EXICO

UE


Combined Fuel Tax Distribution Report

**TAXATION** 

UE

MEXICO

&




Combined Fuel Tax Distribution Report

TAXATION

UE


MEXICO

&






Combined Fuel Tax Distribution Report



TAXATION &

Combined Fuel Tax Distribution Report




Combined Fuel Tax Distribution Report

TAXATION


&

UE

MEXICO




Combined Fuel Tax Distribution Report



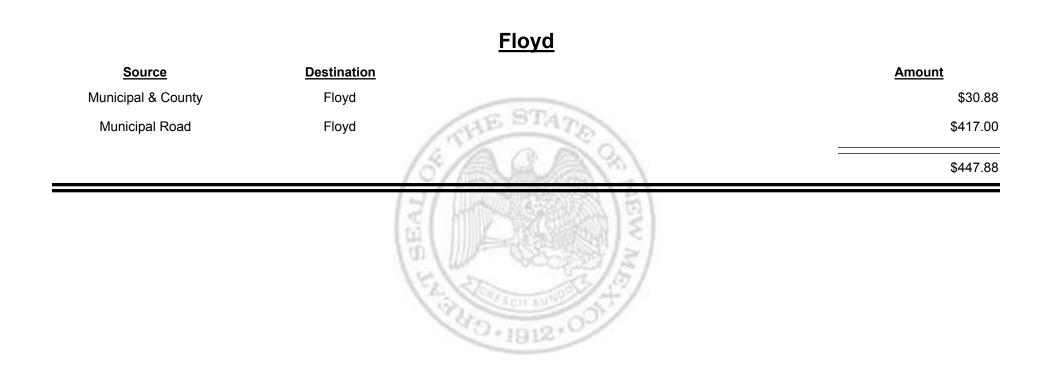




Combined Fuel Tax Distribution Report




TAXATION REVENUE Combined Fuel Tax Distribution Report





**Combined Fuel Tax Distribution Report** 



Combined Fuel Tax Distribution Report


TAXATION

M

&


EXICO

UE






Combined Fuel Tax Distribution Report





**Combined Fuel Tax Distribution Report** 




Combined Fuel Tax Distribution Report

TAXATION


&

UE

MEXICO




TAXATION REVENUE **Combined Fuel Tax Distribution Report** 






Combined Fuel Tax Distribution Report



TAXATION &

Combined Fuel Tax Distribution Report



Combined Fuel Tax Distribution Report


TAXATION

M

&

EXICO

UE



Combined Fuel Tax Distribution Report


TAXATION

M

&


EXICO

UE






Combined Fuel Tax Distribution Report





Combined Fuel Tax Distribution Report




Combined Fuel Tax Distribution Report

TAXATION

UE

MEXICO

&



Combined Fuel Tax Distribution Report


TAXATION

M

&


EXICO

UE




TAXATION &

Combined Fuel Tax Distribution Report





**Combined Fuel Tax Distribution Report** 




Combined Fuel Tax Distribution Report

TAXATION

&


UE

MEXICO





Combined Fuel Tax Distribution Report



Combined Fuel Tax Distribution Report


TAXATION

M

&

EXICO

UΕ




Combined Fuel Tax Distribution Report

TAXATION

&


UE

MEXICO






**Combined Fuel Tax Distribution Report** 



Combined Fuel Tax Distribution Report

Revenue Period: Jun-2018



TAXATION REVENUE




**Combined Fuel Tax Distribution Report** 

Revenue Period: Jun-2018

# SourceDestinationMunicipal & CountyEspanola (Rio Arriba & Santa<br/>Fe)\$18,917.58Municipal RoadEspanola (Rio Arriba & Santa<br/>Fe)\$11,932.70Source\$30,850.28

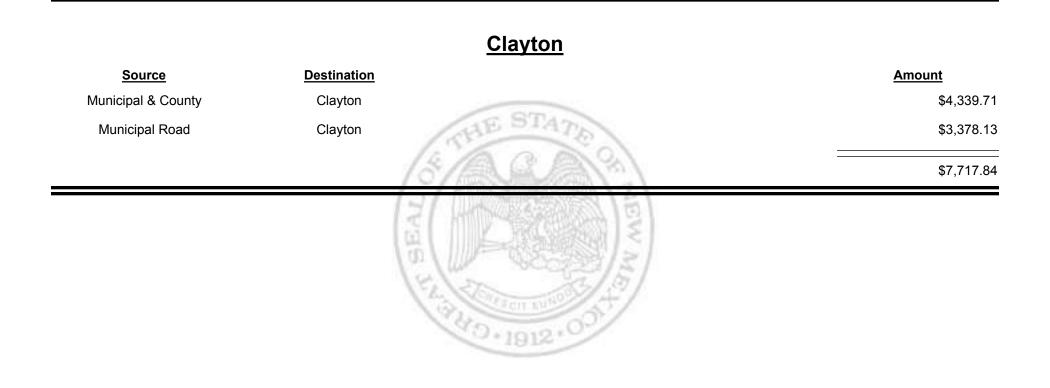


**Combined Fuel Tax Distribution Report** 




TAXATION &

Combined Fuel Tax Distribution Report







Combined Fuel Tax Distribution Report



TAXATION REVENUE Combined Fuel Tax Distribution Report



TAXATION REVENUE Combined Fuel Tax Distribution Report




Combined Fuel Tax Distribution Report

TAXATION


&

UE

MEXICO



TAXATION REVENUE Combined Fuel Tax Distribution Report



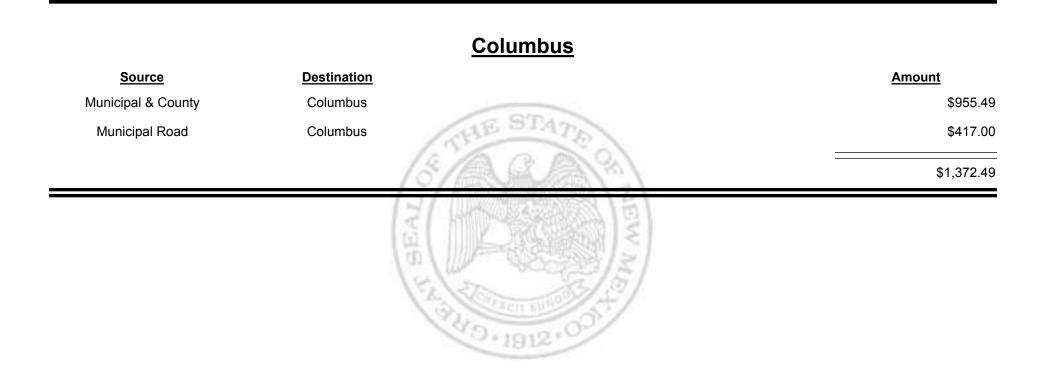
Combined Fuel Tax Distribution Report

TAXATION

&


UE

MEXICO



Combined Fuel Tax Distribution Report

Revenue Period: Jun-2018



& UΕ EXICO M

TAXATION

Combined Fuel Tax Distribution Report


TAXATION

M

&

EXICO

UE




Combined Fuel Tax Distribution Report

TAXATION

&

UE

MEXICO



Combined Fuel Tax Distribution Report


TAXATION

M

&

EXICO

UE

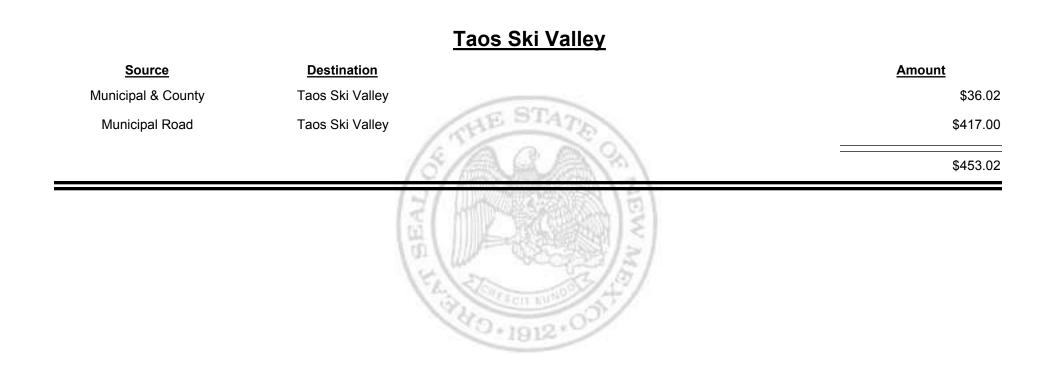


TAXATION & REVENUE

EXICO


M

**Combined Fuel Tax Distribution Report** 





**Combined Fuel Tax Distribution Report** 






Combined Fuel Tax Distribution Report

Revenue Period: Jun-2018

# Source Destination Municipal & County Truth or Consequences Municipal Road Truth or Consequences \$6,851.56



Combined Fuel Tax Distribution Report



Combined Fuel Tax Distribution Report


TAXATION

M

&


EXICO

UE





Combined Fuel Tax Distribution Report




Combined Fuel Tax Distribution Report

TAXATION

&

UΕ

MEXICO



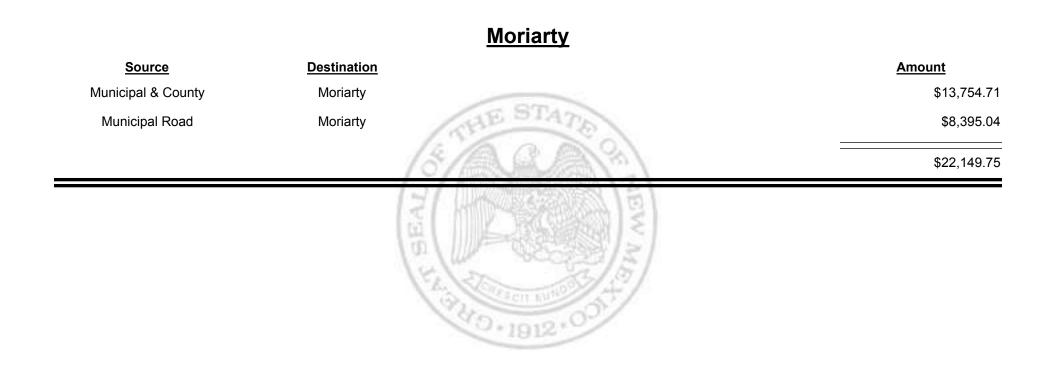
Combined Fuel Tax Distribution Report

TAXATION

&

UE

MEXICO




Combined Fuel Tax Distribution Report

TAXATION


UE

MEXICO

&



TAXATION REVENUE Combined Fuel Tax Distribution Report



TAXATION &

Combined Fuel Tax Distribution Report



Combined Fuel Tax Distribution Report


TAXATION

M

&

EXICO

UE



Combined Fuel Tax Distribution Report


TAXATION

M

&


EXICO

UE



Combined Fuel Tax Distribution Report


Revenue Period: Jun-2018



TAXATION REVENUE



Combined Fuel Tax Distribution Report



Combined Fuel Tax Distribution Report


TAXATION

M

&

UΕ

EXICO




Combined Fuel Tax Distribution Report

TAXATION

UE


MEXICO

&





**Combined Fuel Tax Distribution Report** 



Combined Fuel Tax Distribution Report


TAXATION

M

&

EXICO

UΕ



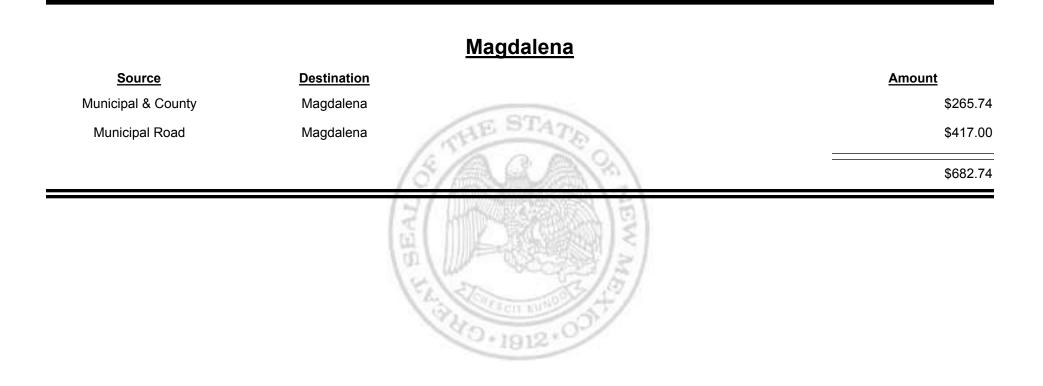
Combined Fuel Tax Distribution Report

TAXATION

UE

MEXICO

&



Combined Fuel Tax Distribution Report


TAXATION

M

&


EXICO

JE




TAXATION &

Combined Fuel Tax Distribution Report




TAXATION & REVENUE Combined Fuel Tax Distribution Report






Combined Fuel Tax Distribution Report




TAXATION & REVENUE Combined Fuel Tax Distribution Report






Combined Fuel Tax Distribution Report






**Combined Fuel Tax Distribution Report** 




TAXATION & REVENUE Combined Fuel Tax Distribution Report







**Combined Fuel Tax Distribution Report** 



TAXATION REVENUE Combined Fuel Tax Distribution Report



TAXATION REVENUE **Combined Fuel Tax Distribution Report** 



Combined Fuel Tax Distribution Report


TAXATION

M


&

UΕ

EXICO




TAXATION REVENUE Combined Fuel Tax Distribution Report




TAXATION &

Combined Fuel Tax Distribution Report





**Combined Fuel Tax Distribution Report** 



Combined Fuel Tax Distribution Report

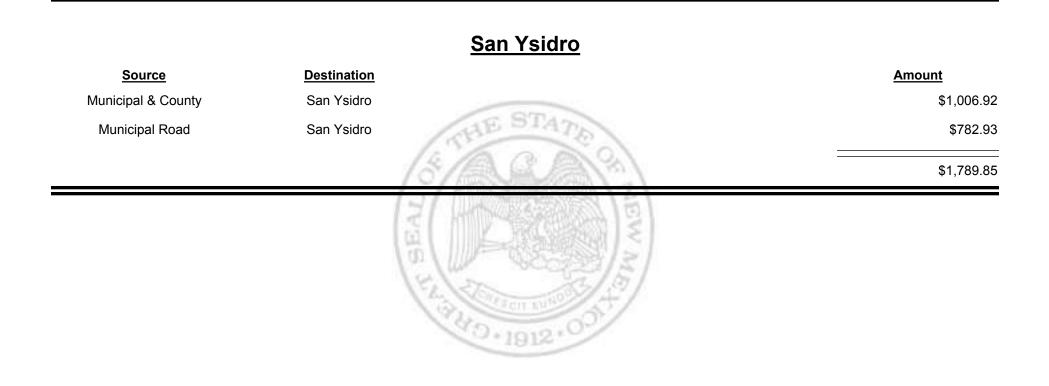
TAXATION

M

&

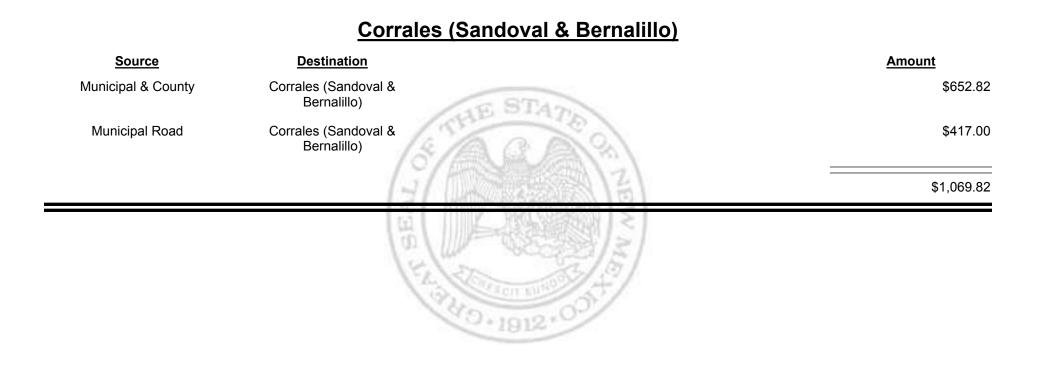
EXICO

UΕ





**Combined Fuel Tax Distribution Report** 





Combined Fuel Tax Distribution Report


Revenue Period: Jun-2018

### Rio Rancho (Sandoval & Bernalillo)


<u>Source</u>	<b>Destination</b>	Amount	
Municipal & County	Rio Rancho (Sandoval & Bernalillo)	\$37,356.9	.94
Municipal Road	Rio Rancho (Sandoval & Bernalillo)	\$25,237.9	.96
	(1	\$62,594.9	.90
	BE		_



**Combined Fuel Tax Distribution Report** 




TAXATION REVENUE Combined Fuel Tax Distribution Report



Combined Fuel Tax Distribution Report

Revenue Period: Jun-2018



ЕХІСО

&

UΕ

TAXATION

M

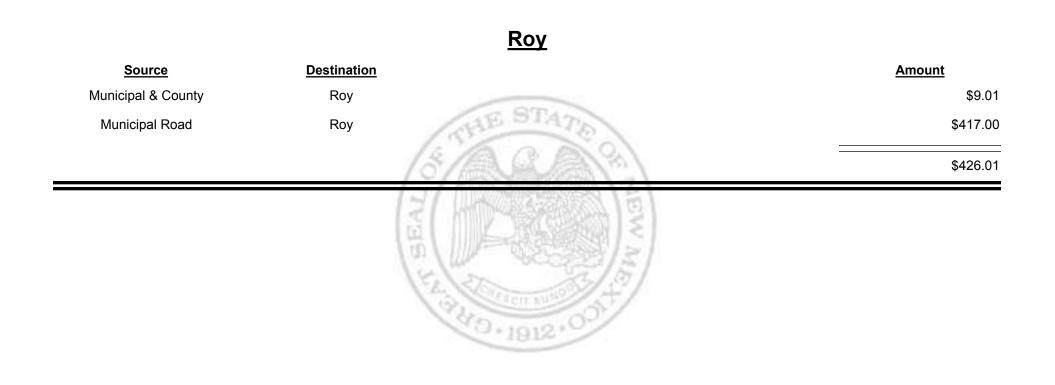
Combined Fuel Tax Distribution Report

TAXATION

UE


MEXICO

&





Combined Fuel Tax Distribution Report





Combined Fuel Tax Distribution Report


Revenue Period: Jun-2018

### Los Alamos City/County


Source	Destination		Amount
County Road	Los Alamos City/County		\$4,582.71
Municipal & County	Los Alamos City/County	ESTATE	\$17,400.61
Municipal Road	Los Alamos City/County	1 a (%)	\$6,029.79
	GT ALL	(A) (A)	\$28,013.11
	A DE	× 1912.00	



**Combined Fuel Tax Distribution Report** 




Combined Fuel Tax Distribution Report







Combined Fuel Tax Distribution Report





Combined Fuel Tax Distribution Report

	Payments	
Source	<u>Destination</u>	Amount
Payments - FID	Cash	-\$524.02
Cash	Payments - FID	\$777,144.08
General Fund - FID	Payments - FID	\$33,977.86
Payments - FID	General Fund - FID	-\$1,154,274.49
Payments - FID	Refunds - FID	-\$150,776.81
	181	-\$494,453.38



Combined Fuel Tax Distribution Report

	<u>General Fund - FID</u>	
<u>Source</u>	Destination	Amount
General Fund - FID	Payments - FID	-\$33,977.86
Payments - FID	General Fund - FID	\$1,154,274.49
Refunds - FID	General Fund - FID	\$209.00
General Fund - FID	Refunds - FID	-\$18,822.00
		\$1,101,683.63
	1 1 1 1 1 1 1 1 1 1 1 1 1 1 1 1 1 1 1	



Combined Fuel Tax Distribution Report

	<u>Refunds - FID</u>	
<u>Source</u>	Destination	Amount
Refunds - FID	General Fund - FID	-\$209.00
Payments - FID	Refunds - FID	\$150,776.81
General Fund - FID	Refunds - FID	\$18,822.00
	(马/他家子教)马)	\$169,389.81
	HIGH WARDS	



Combined Fuel Tax Distribution Report

		Payments - FTA
<u>Source</u>	<b>Destination</b>	Amount
Cash	Payments - FTA	\$24,424.22
Foreign Jurisdictions - FTA	Payments - FTA	\$478.58
General Fund - FTA	Payments - FTA	\$636.12
Local Government Road (SF) - FTA	Payments - FTA	\$594.21
State Road (SF) - FTA	Payments - FTA	\$3,670.88
Payments - FTA	Foreign Jurisdictions - FTA	-\$18,881.05
Payments - FTA	General Fund - FTA	-\$4,350.27
Payments - FTA	Local Government Road (SF) - FTA	-\$528.29
Payments - FTA	Refunds - FTA	-\$707.81
Payments - FTA	State Road (SF) - FTA	-\$8,432.12
		-\$3,095.53




Combined Fuel Tax Distribution Report

Revenue Period: Jun-2018

# Source Destination Amount Foreign Jurisdictions - FTA Payments - FTA -\$478.58 Payments - FTA Foreign Jurisdictions - FTA \$18.881.05 1



Combined Fuel Tax Distribution Report






Combined Fuel Tax Distribution Report

Revenue Period: Jun-2018


## Source Destination Local Government Road (SF) - FTA -\$594.21 Payments - FTA Local Government Road (SF) - FTA -FTA -S58.29

TAXATION REVENUE Combined Fuel Tax Distribution Report





Combined Fuel Tax Distribution Report





Combined Fuel Tax Distribution Report

