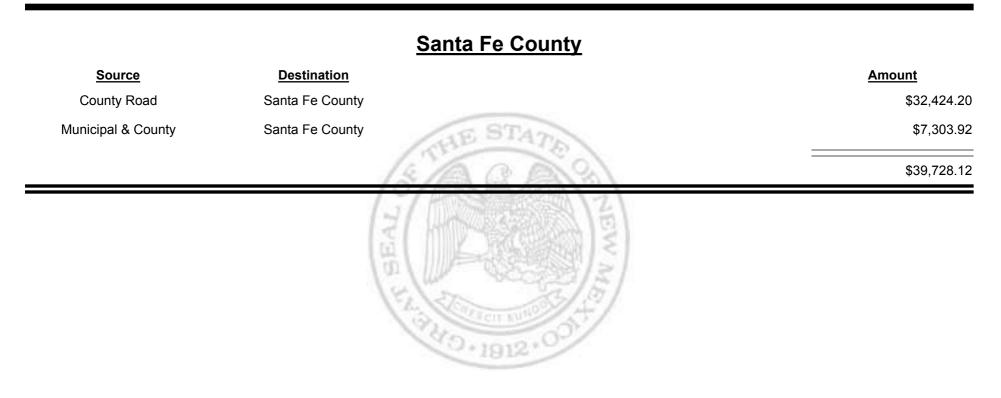



Combined Fuel Tax Distribution Report






Combined Fuel Tax Distribution Report






Combined Fuel Tax Distribution Report






Combined Fuel Tax Distribution Report



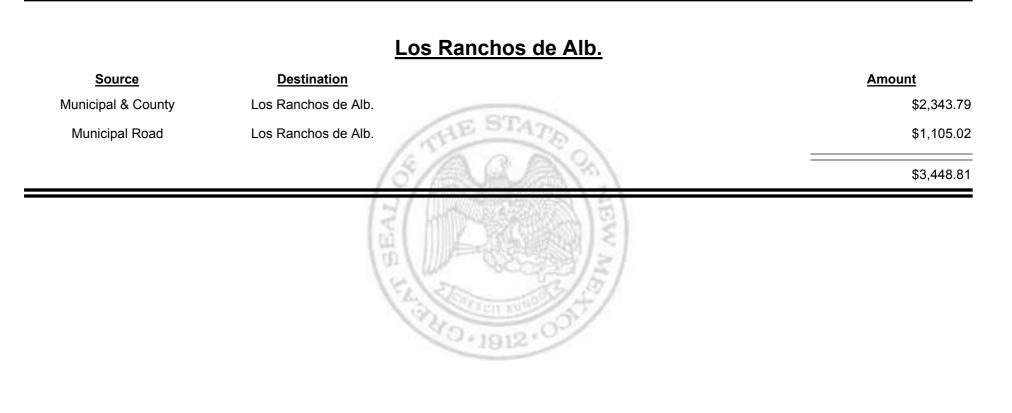


Combined Fuel Tax Distribution Report






Combined Fuel Tax Distribution Report






Combined Fuel Tax Distribution Report






Combined Fuel Tax Distribution Report






Combined Fuel Tax Distribution Report






Combined Fuel Tax Distribution Report






Combined Fuel Tax Distribution Report






Combined Fuel Tax Distribution Report






Combined Fuel Tax Distribution Report






Combined Fuel Tax Distribution Report






Combined Fuel Tax Distribution Report



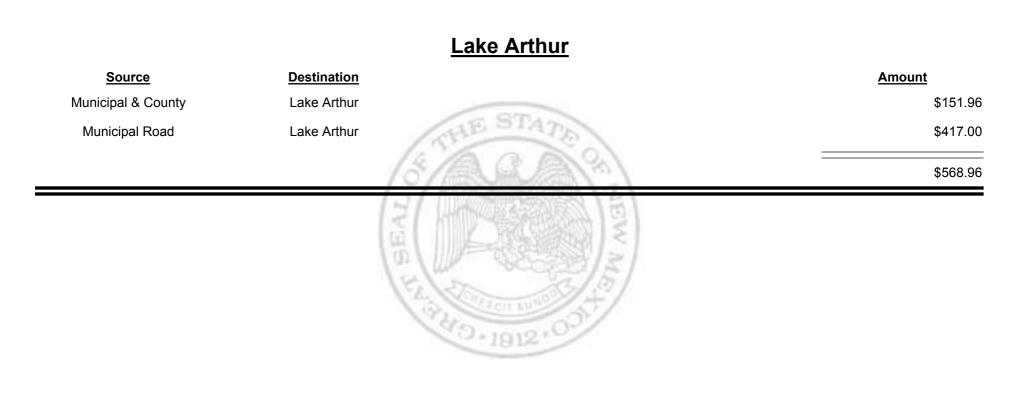


Combined Fuel Tax Distribution Report






Combined Fuel Tax Distribution Report






Combined Fuel Tax Distribution Report






Combined Fuel Tax Distribution Report



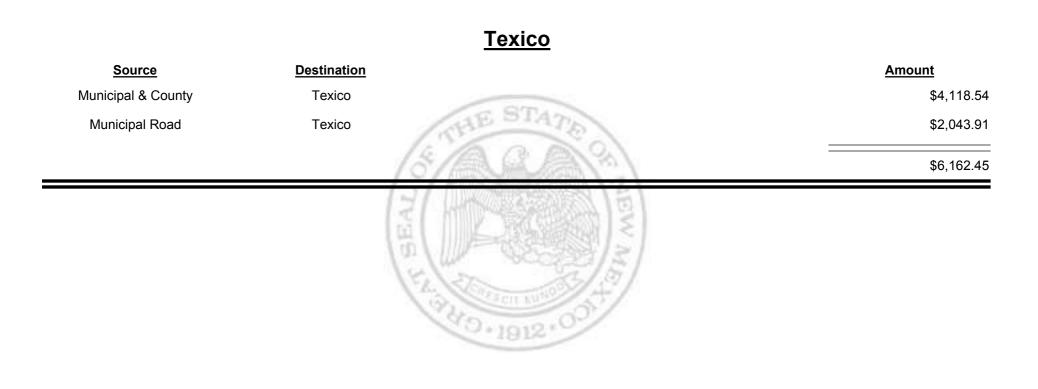


Combined Fuel Tax Distribution Report






Combined Fuel Tax Distribution Report






Combined Fuel Tax Distribution Report






Combined Fuel Tax Distribution Report






Combined Fuel Tax Distribution Report






Combined Fuel Tax Distribution Report






Combined Fuel Tax Distribution Report






Combined Fuel Tax Distribution Report






Combined Fuel Tax Distribution Report






Combined Fuel Tax Distribution Report






Combined Fuel Tax Distribution Report






Combined Fuel Tax Distribution Report






Combined Fuel Tax Distribution Report






Combined Fuel Tax Distribution Report






Combined Fuel Tax Distribution Report






Combined Fuel Tax Distribution Report






Combined Fuel Tax Distribution Report






Combined Fuel Tax Distribution Report






Combined Fuel Tax Distribution Report






Combined Fuel Tax Distribution Report






Combined Fuel Tax Distribution Report






Combined Fuel Tax Distribution Report






Combined Fuel Tax Distribution Report






Combined Fuel Tax Distribution Report






Combined Fuel Tax Distribution Report






Combined Fuel Tax Distribution Report






Combined Fuel Tax Distribution Report






Combined Fuel Tax Distribution Report






Combined Fuel Tax Distribution Report






Combined Fuel Tax Distribution Report






Combined Fuel Tax Distribution Report






Combined Fuel Tax Distribution Report






Combined Fuel Tax Distribution Report






Combined Fuel Tax Distribution Report






Combined Fuel Tax Distribution Report






Combined Fuel Tax Distribution Report



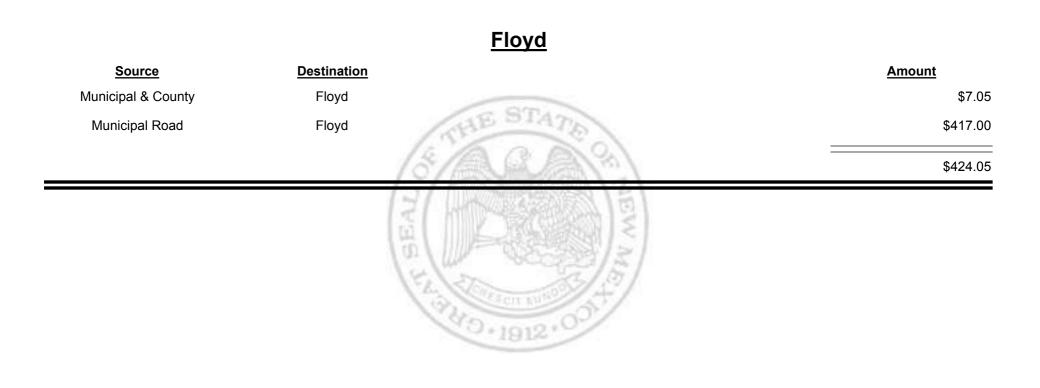


Combined Fuel Tax Distribution Report






Combined Fuel Tax Distribution Report






Combined Fuel Tax Distribution Report






Combined Fuel Tax Distribution Report






Combined Fuel Tax Distribution Report






Combined Fuel Tax Distribution Report






Combined Fuel Tax Distribution Report






Combined Fuel Tax Distribution Report






Combined Fuel Tax Distribution Report






Combined Fuel Tax Distribution Report






Combined Fuel Tax Distribution Report






Combined Fuel Tax Distribution Report






Combined Fuel Tax Distribution Report






Combined Fuel Tax Distribution Report






Combined Fuel Tax Distribution Report






Combined Fuel Tax Distribution Report






Combined Fuel Tax Distribution Report






Combined Fuel Tax Distribution Report






Combined Fuel Tax Distribution Report






Combined Fuel Tax Distribution Report



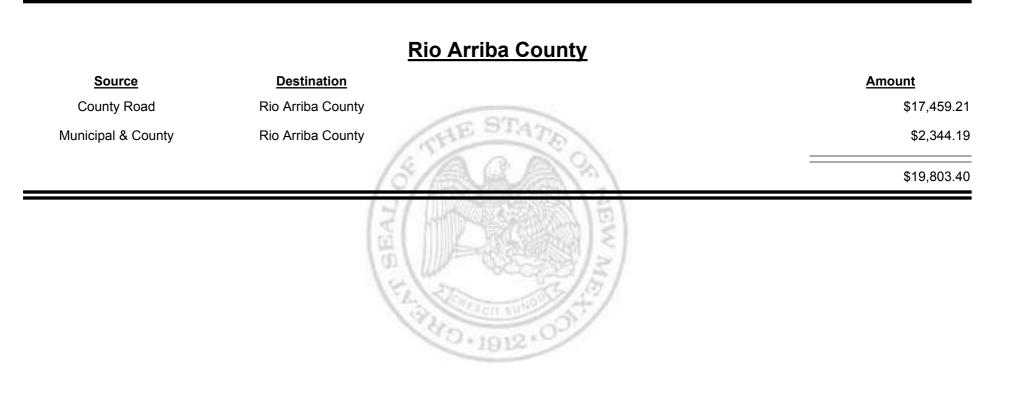


Combined Fuel Tax Distribution Report






Combined Fuel Tax Distribution Report





Combined Fuel Tax Distribution Report






Combined Fuel Tax Distribution Report

Revenue Period: Jun-2015

Source Destination Amount Municipal & County Espanola (Rio Arriba & Santa Fe) \$17,423.54 Municipal Road Espanola (Rio Arriba & Santa Fe) \$11,823.28 Support Road Espanola (Rio Arriba & Santa Fe) \$29,246.82

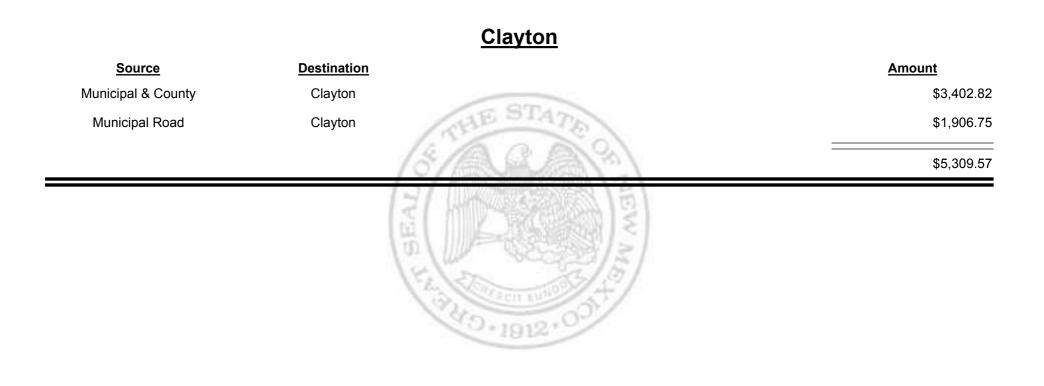


Combined Fuel Tax Distribution Report






Combined Fuel Tax Distribution Report



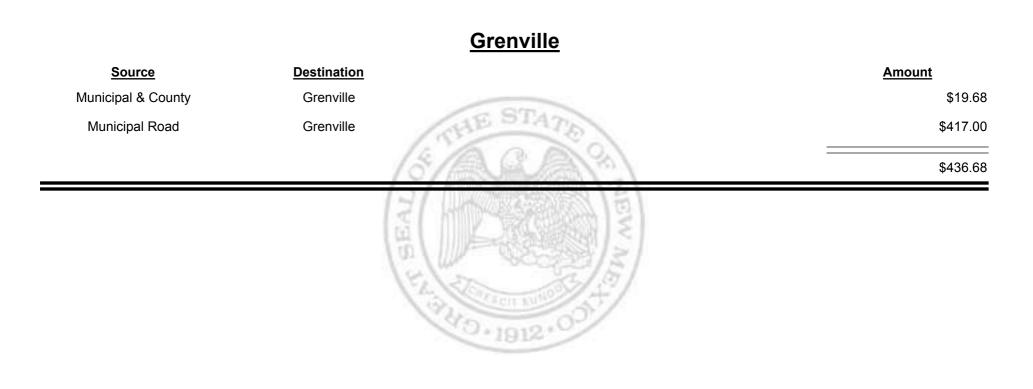


Combined Fuel Tax Distribution Report






Combined Fuel Tax Distribution Report






Combined Fuel Tax Distribution Report






Combined Fuel Tax Distribution Report






Combined Fuel Tax Distribution Report






Combined Fuel Tax Distribution Report






Combined Fuel Tax Distribution Report






Combined Fuel Tax Distribution Report



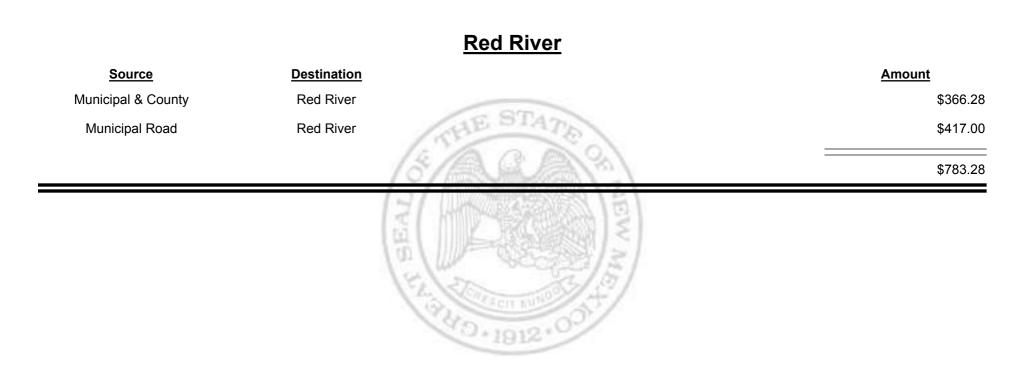


Combined Fuel Tax Distribution Report






Combined Fuel Tax Distribution Report






Combined Fuel Tax Distribution Report





Combined Fuel Tax Distribution Report






Combined Fuel Tax Distribution Report






Combined Fuel Tax Distribution Report






Combined Fuel Tax Distribution Report






Combined Fuel Tax Distribution Report






Combined Fuel Tax Distribution Report






Combined Fuel Tax Distribution Report






Combined Fuel Tax Distribution Report






Combined Fuel Tax Distribution Report






Combined Fuel Tax Distribution Report






Combined Fuel Tax Distribution Report






Combined Fuel Tax Distribution Report






Combined Fuel Tax Distribution Report






Combined Fuel Tax Distribution Report






Combined Fuel Tax Distribution Report






Combined Fuel Tax Distribution Report






Combined Fuel Tax Distribution Report






Combined Fuel Tax Distribution Report






Combined Fuel Tax Distribution Report






Combined Fuel Tax Distribution Report






Combined Fuel Tax Distribution Report






Combined Fuel Tax Distribution Report






Combined Fuel Tax Distribution Report



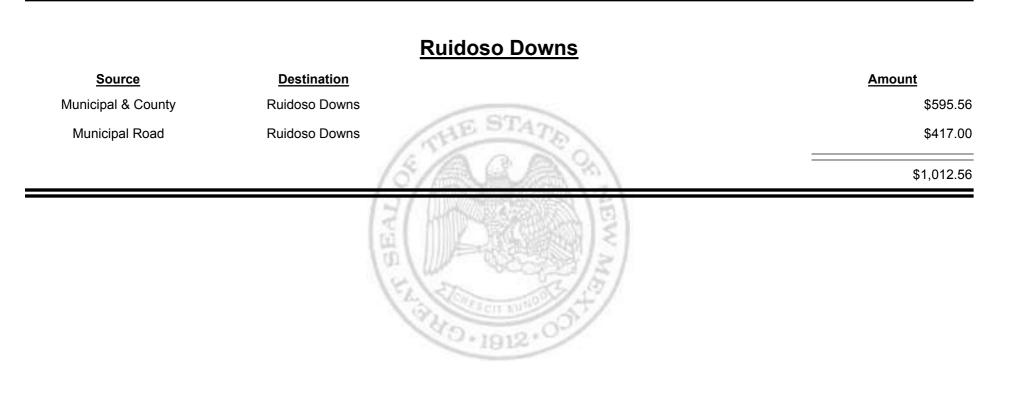


Combined Fuel Tax Distribution Report






Combined Fuel Tax Distribution Report






Combined Fuel Tax Distribution Report






Combined Fuel Tax Distribution Report






Combined Fuel Tax Distribution Report






Combined Fuel Tax Distribution Report






Combined Fuel Tax Distribution Report






Combined Fuel Tax Distribution Report






Combined Fuel Tax Distribution Report



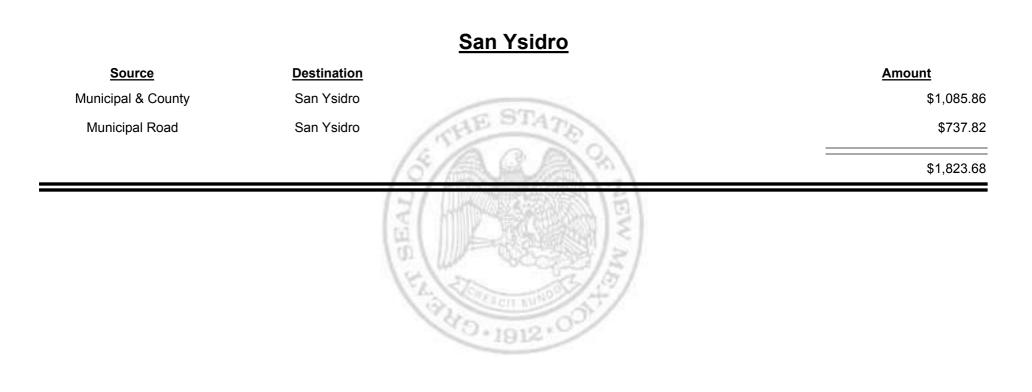


Combined Fuel Tax Distribution Report



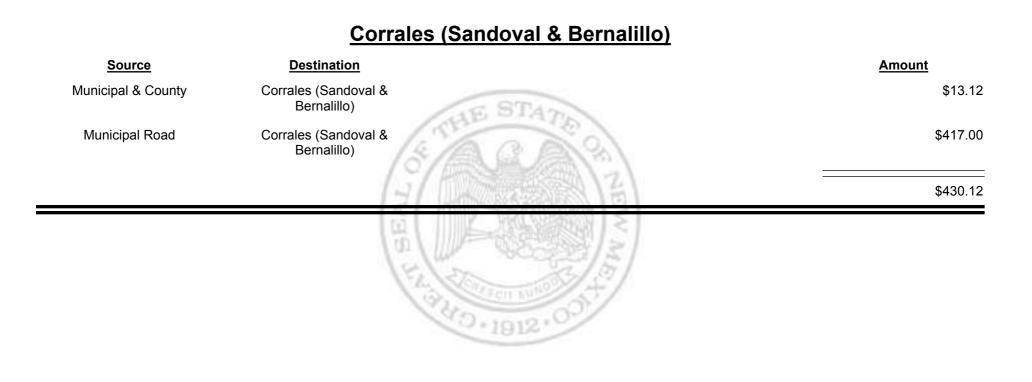


Combined Fuel Tax Distribution Report





Combined Fuel Tax Distribution Report





Combined Fuel Tax Distribution Report

Revenue Period: Jun-2015

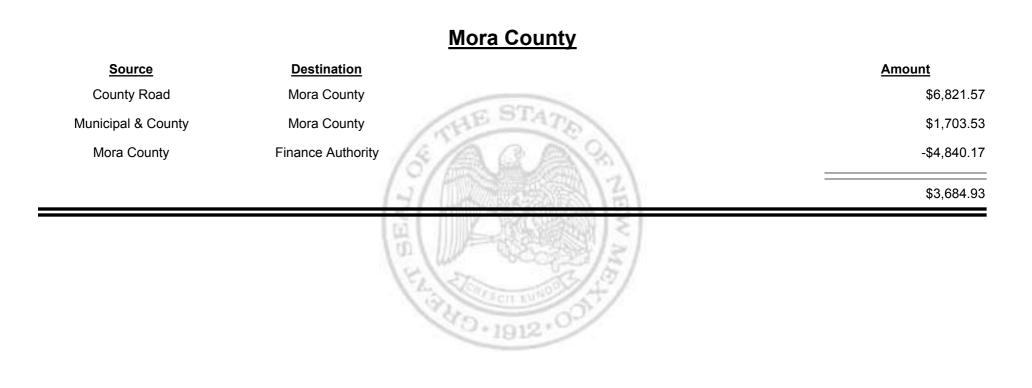
<u> Rio Rancho (Sandoval & Bernalillo)</u>

<u>Source</u>	Destination	Amount
Municipal & County	Rio Rancho (Sandoval & Bernalillo)	\$31,741.53
Municipal Road	Rio Rancho (Sandoval & Bernalillo)	\$19,993.06
Rio Rancho (Sandoval & Bernalillo)	Finance Authority	-\$13,307.74
	(日 (日)	\$38,426.85
	(E)	Tracer NUMPERS

0.1912




Combined Fuel Tax Distribution Report






Combined Fuel Tax Distribution Report






Combined Fuel Tax Distribution Report






Combined Fuel Tax Distribution Report





Combined Fuel Tax Distribution Report






Combined Fuel Tax Distribution Report

Revenue Period: Jun-2015

Los Alamos City/County Source Destination Amount County Road Los Alamos City/County \$5,226.70 HE ST **Municipal & County** Los Alamos City/County \$18,749.80 Los Alamos City/County Municipal Road \$6,967.44 \$30,943.94 90.1912·




Combined Fuel Tax Distribution Report






Combined Fuel Tax Distribution Report





Combined Fuel Tax Distribution Report






Combined Fuel Tax Distribution Report

		Payments - FID	
Source	Destination		Amount
Payments - FID	Cash		-\$2,026.84
Cash	Payments - FID	THE STATE	\$1,100,118.72
General Fund - FID	Payments - FID	5 A Q A S	\$21,471.74
Refunds - FID	Payments - FID	THE REAL VIL	\$969.00
Payments - FID	General Fund - FID		-\$2,059,700.55
Payments - FID	Refunds - FID		-\$135,458.36
	1	EL TO BIE	-\$1,074,626.29
		9.0.1912.0°	




Combined Fuel Tax Distribution Report





Combined Fuel Tax Distribution Report






Combined Fuel Tax Distribution Report

0	Destination	Payments - FTA
<u>Source</u>	Destination	Amount
Cash	Payments - FTA	\$16,687.32
External - FTA	Payments - FTA	\$4,190.38
Foreign Jurisdictions - FTA	Payments - FTA	\$109.70
General Fund - FTA	Payments - FTA	\$1,340.19
Local Government Road (SF) - FTA	Payments - FTA	\$166.86
State Road (SF) - FTA	Payments - FTA	\$1,271.63
Payments - FTA	Foreign Jurisdictions - FTA	-\$8,116.12
Payments - FTA	General Fund - FTA	-\$2,638.85
Payments - FTA	Local Government Road (SF) - FTA	-\$923.47
Payments - FTA	Refunds - FTA	-\$2,777.93
Payments - FTA	State Road (SF) - FTA	-\$13,164.72
		-\$3,855.01




Combined Fuel Tax Distribution Report






Combined Fuel Tax Distribution Report






Combined Fuel Tax Distribution Report






Combined Fuel Tax Distribution Report






Combined Fuel Tax Distribution Report





Combined Fuel Tax Distribution Report





Combined Fuel Tax Distribution Report

<u>Amount</u>		Destination	Source
\$173,842.0		Payments - FTJ	Cash
\$1,019.2	THE STATE	Payments - FTJ	Local Government Road (SF) - FTJ
\$9,687.2	10/ALANON	Payments - FTJ	State Road (SF) - FTJ
-\$16,694.3	(SF)	Local Government Road (- FTJ	Payments - FTJ
-\$10,766.7		Refunds - FTJ	Payments - FTJ
-\$158,666.2	12 3 3 5	State Road (SF) - FTJ	Payments - FTJ
-\$1,578.7	Contract and the state		




Combined Fuel Tax Distribution Report






Combined Fuel Tax Distribution Report





Combined Fuel Tax Distribution Report





Combined Fuel Tax Distribution Report

