

Combined Fuel Tax Distribution Report

Revenue Period:

Apr-2018

Santa Fe County

<u>Source</u>

County Road

Municipal & County

<u>Destination</u>
Santa Fe County

Santa Fe County

Amount

\$34,829.14

\$6,773.94

\$41,603.08





Combined Fuel Tax Distribution Report

Revenue Period:

Apr-2018

Santa Fe (City)

SourceDestinationAmountMunicipal & CountySanta Fe (City)\$73,869.40Municipal RoadSanta Fe (City)\$53,026.20

\$126,895.60





Combined Fuel Tax Distribution Report

Revenue Period:

Apr-2018

Edgewood

Source

Municipal & County

Municipal Road

<u>Destination</u> Edgewood

Edgewood

<u>Amount</u>

\$7,529.76

\$5,712.19

\$13,241.95





Combined Fuel Tax Distribution Report

Revenue Period:

Apr-2018

Bernalillo County

SourceDestinationAmountCounty RoadBernalillo County\$132,969.11Municipal & CountyBernalillo County\$6,512.63

\$139,481.74





Municipal Road

Combined Fuel Tax Distribution Report

Revenue Period:

Apr-2018

<u>Albuquerque</u>

SourceDestinationMunicipal & CountyAlbuquerque

Albuquerque

<u>Amount</u>

\$427,024.37

\$225,150.71

\$652,175.08





Combined Fuel Tax Distribution Report

Revenue Period:

Apr-2018

\$3,094.77

Los Ranchos de Alb.

<u>Source</u>	Destination		<u>Amount</u>
Municipal & County	Los Ranchos de Alb.		\$1,707.39
Municipal Road	Los Ranchos de Alb.	THE STATE	\$1,387.38
		6 6 0 00	





Combined Fuel Tax Distribution Report

Revenue Period:

Apr-2018

Tijeras

Source

Municipal & County

Municipal Road

Destination

Tijeras

Tijeras

<u>Amount</u>

\$676.85

\$417.00

\$1,093.85





Combined Fuel Tax Distribution Report

Revenue Period:

Apr-2018

Edgewood (Bernalillo)

<u>Source</u> Municipal Road **Destination**

Edgewood (Bernalillo)

Amount

\$417.00

\$417.00





Combined Fuel Tax Distribution Report

Revenue Period:

Apr-2018

Eddy County

SourceDestinationAmountCounty RoadEddy County\$34,249.70Municipal & CountyEddy County\$4,743.80

\$38,993.50





Combined Fuel Tax Distribution Report

Revenue Period:

Apr-2018

Carlsbad

Source Destination Municipal & County Municipal Road Carlsbad

Carlsbad

Amount

\$46,753.38

\$27,444.39

\$74,197.77





Combined Fuel Tax Distribution Report

Revenue Period:

Apr-2018

Artesia

<u>Source</u> Municipal & County

Municipal Road

<u>Destination</u> Artesia

Artesia

<u>Amount</u>

\$16,337.80

\$10,856.97

\$27,194.77





Combined Fuel Tax Distribution Report

Revenue Period:

Apr-2018

<u>Hope</u>

<u>Source</u>	Destination		<u>Amount</u>
Municipal & County	Норе		\$18.25
Municipal Road	Норе	THE STATE	\$417.00
		16 10 0 000	





Combined Fuel Tax Distribution Report

Revenue Period:

Apr-2018

Loving

<u>Source</u>	Destination		<u>Amount</u>
Municipal & County	Loving		\$5,171.96
Municipal Road	Loving	THE STATE	\$2,723.08
		/4/A Q A 8/	\$7,895.04





Combined Fuel Tax Distribution Report

Revenue Period:

Apr-2018

Chaves County

SourceDestinationAmountCounty RoadChaves County\$31,862.47Municipal & CountyChaves County\$1,869.85

\$33,732.32





Combined Fuel Tax Distribution Report

Revenue Period:

Apr-2018

\$66,517.58

Roswell

<u>Source</u>	Destination		<u>Amount</u>
Municipal & County	Roswell		\$38,924.11
Municipal Road	Roswell	THE STATE	\$27,593.47





Combined Fuel Tax Distribution Report

Revenue Period:

Apr-2018

Dexter

SourceDestinationAmountMunicipal & CountyDexter\$1,101.52Municipal RoadDexter\$845.10

\$1,946.62





Combined Fuel Tax Distribution Report

Revenue Period:

Apr-2018

Hagerman

Source Destination

Municipal & County Hagerman

Municipal Road Hagerman

Amount

\$1,090.96

\$718.17

\$1,809.13





Combined Fuel Tax Distribution Report

Revenue Period:

Apr-2018

Lake Arthur

SourceDestinationAmountMunicipal & CountyLake Arthur\$42.67Municipal RoadLake Arthur\$417.00

\$459.67





Combined Fuel Tax Distribution Report

Revenue Period:

Apr-2018

Curry

SourceDestinationAmountCounty RoadCurry\$27,964.62Municipal & CountyCurry\$1,822.28

\$29,786.90





Combined Fuel Tax Distribution Report

Revenue Period:

Apr-2018

Clovis

Source	<u>Destination</u>		<u>Amount</u>
Municipal & County	Clovis		\$28,900.67
Municipal Road	Clovis	THE STATE	\$16,700.82

\$45,601.49





Combined Fuel Tax Distribution Report

Revenue Period:

Apr-2018

Grady

SourceDestinationAmountMunicipal RoadGrady\$417.00

\$417.00





Combined Fuel Tax Distribution Report

Revenue Period:

Apr-2018

Texico

<u>Source</u>	<u>Destination</u>		<u>Amount</u>
Municipal & County	Texico		\$1,892.13
Municipal Road	Texico	THE STATE	\$1,892.78
		/8/A Q A\%\	\$3,784.91





Combined Fuel Tax Distribution Report

Revenue Period:

Apr-2018

<u>Melrose</u>

SourceDestinationAmountMunicipal & CountyMelrose\$990.04Municipal RoadMelrose\$657.65

\$1,647.69





Combined Fuel Tax Distribution Report

Revenue Period:

Apr-2018

Lea County

SourceDestinationAmountCounty RoadLea County\$33,444.06Municipal & CountyLea County\$705.47

\$34,149.53





Combined Fuel Tax Distribution Report

Revenue Period:

Apr-2018

Hobbs

SourceDestinationAmountMunicipal & CountyHobbs\$44,242.68Municipal RoadHobbs\$28,001.58

\$72,244.26





Combined Fuel Tax Distribution Report

Revenue Period:

Apr-2018

Eunice

<u>Source</u>	<u>Destination</u>		<u>Amount</u>
Municipal & County	Eunice		\$5,023.30
Municipal Road	Eunice	THE STATE	\$2,317.71
		/4/A Q A (%)	\$7,341.01





Combined Fuel Tax Distribution Report

Revenue Period:

Apr-2018

<u>Jal</u>

<u>Source</u>	Destination		<u>Amount</u>
Municipal & County	Jal		\$6,680.51
Municipal Road	Jal	THE STATE	\$3,143.63
		/8/A Q A (%)	\$9,824.14





Combined Fuel Tax Distribution Report

Revenue Period:

Apr-2018

Lovington

Source

Municipal & County

Municipal Road

DestinationLovington

Lovington

<u>Amount</u>

\$10,011.03

\$7,317.36

\$17,328.39





Combined Fuel Tax Distribution Report

Revenue Period:

Apr-2018

\$4,047.83

Tatum

<u>Destination</u>		<u>Amount</u>
Tatum		\$2,266.75
Tatum	THE STATE	\$1,781.08
	Tatum	Tatum





Combined Fuel Tax Distribution Report

Revenue Period:

Apr-2018

Dona Ana County

<u>Source</u>	Destination		<u>Amount</u>
County Road	Dona Ana County		\$45,354.82
Municipal & County	Dona Ana County	THE STATE	\$9,202.56





Combined Fuel Tax Distribution Report

Revenue Period:

Apr-2018

Las Cruces

Source Destination

Municipal & County Las Cruces

Municipal Road Las Cruces

Amount

\$93,187.52

\$53,639.57

\$146,827.09





Combined Fuel Tax Distribution Report

Revenue Period:

Apr-2018

Hatch

SourceDestinationAmountMunicipal & CountyHatch\$69.53Municipal RoadHatch\$417.00

\$486.53





Combined Fuel Tax Distribution Report

Revenue Period:

Apr-2018

<u>Mesilla</u>

SourceDestinationAmountMunicipal & CountyMesilla\$1.53Municipal RoadMesilla\$417.00

\$418.53





Combined Fuel Tax Distribution Report

Revenue Period:

Apr-2018

\$6,598.51

Sunland Park

<u>Source</u>	Destination		<u>Amount</u>
Municipal & County	Sunland Park		\$4,051.05
Municipal Road	Sunland Park	THE STATES	\$2,547.46
		16 60 00 000	





Combined Fuel Tax Distribution Report

Revenue Period:

Apr-2018

Anthony

SourceDestinationAmountMunicipal & CountyAnthony\$18.63Municipal RoadAnthony\$417.00







Combined Fuel Tax Distribution Report

Revenue Period:

Apr-2018

Grant County

SourceDestinationAmountCounty RoadGrant County\$15,206.12Municipal & County\$1,096.50

\$16,302.62





Combined Fuel Tax Distribution Report

Revenue Period:

Apr-2018

Silver City

SourceDestinationAmountMunicipal & CountySilver City\$14,522.43Municipal RoadSilver City\$8,184.78

\$22,707.21





Combined Fuel Tax Distribution Report

Revenue Period:

Apr-2018

Bayard

SourceDestinationAmountMunicipal & CountyBayard\$846.28Municipal RoadBayard\$417.00

\$1,263.28





Combined Fuel Tax Distribution Report

Revenue Period:

Apr-2018

Santa Clara

Source E Municipal Road S

<u>Destination</u>

Santa Clara

<u>Amount</u>

\$417.00

\$417.00





Combined Fuel Tax Distribution Report

Revenue Period:

Apr-2018

Hurley

Source	<u>Destination</u>		<u>Amount</u>
Municipal & County	Hurley		\$103.36
Municipal Road	Hurley	THE STATE	\$417.00
		18 A G A S	\$520.36



Combined Fuel Tax Distribution Report

Revenue Period:

Apr-2018

Colfax County

<u>Source</u>	Destination		<u>Amount</u>
County Road	Colfax County		\$12,594.51
Municipal & County	Colfax County	THE STATE	\$67.51

\$12,662.02





Combined Fuel Tax Distribution Report

Revenue Period:

Apr-2018

Raton

SourceDestinationAmountMunicipal & CountyRaton\$16,144.90Municipal RoadRaton\$5,867.16

\$22,012.06





Combined Fuel Tax Distribution Report

Revenue Period:

Apr-2018

\$724.12

Maxwell

<u>Source</u>	Destination		<u>Amount</u>
Municipal & County	Maxwell		\$307.12
Municipal Road	Maxwell	THE STATE	\$417.00





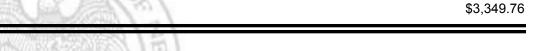
Combined Fuel Tax Distribution Report

Revenue Period:

Apr-2018

Springer

<u>Source</u>	Destination		<u>Amount</u>
Municipal & County	Springer		\$1,220.51
Municipal Road	Springer	HE STATE	\$2,129.25
		16 0 0 0 0	





Combined Fuel Tax Distribution Report

Revenue Period:

Apr-2018

Cimarron

SourceDestinationAmountMunicipal & CountyCimarron\$809.25Municipal RoadCimarron\$2,263.01

\$3,072.26





Combined Fuel Tax Distribution Report

Revenue Period:

Apr-2018

\$735.93

Eagle Nest

<u>Source</u>	Destination		<u>Amount</u>
Municipal & County	Eagle Nest		\$318.93
Municipal Road	Eagle Nest	THE STATE	\$417.00





Combined Fuel Tax Distribution Report

Revenue Period:

Apr-2018

Angel Fire

<u>Source</u>	<u>Destination</u>		<u>Amount</u>
Municipal & County	Angel Fire		\$1,606.53
Municipal Road	Angel Fire	THE STATE	\$1,352.75
		/4/A Q A %\	\$2,959.28





Combined Fuel Tax Distribution Report

Revenue Period:

Apr-2018

QuayCounty

SourceDestinationAmountCounty RoadQuayCounty\$20,398.72Municipal & CountyQuayCounty\$597.57

\$20,996.29





Combined Fuel Tax Distribution Report

Revenue Period:

Apr-2018

Tucumcari

Source

Municipal & County

Municipal Road

<u>Destination</u> Tucumcari

Tucumcari

<u>Amount</u>

\$15,116.17

\$10,295.71

\$25,411.88





Combined Fuel Tax Distribution Report

Revenue Period:

Apr-2018

San Jon

<u>Source</u>	Destination		<u>Amount</u>
Municipal & County	San Jon		\$1,241.46
Municipal Road	San Jon	THE STATE	\$836.85







Combined Fuel Tax Distribution Report

Revenue Period:

Apr-2018

<u>Logan</u>

<u>Source</u>	Destination		<u>Amount</u>
Municipal & County	Logan		\$1,824.48
Municipal Road	Logan	THE STATE	\$1,274.47
		(3/A Q A)%\	\$3,098.95





Combined Fuel Tax Distribution Report

Revenue Period:

Apr-2018

House

SourceDestinationAmountMunicipal RoadHouse\$417.00

\$417.00





Combined Fuel Tax Distribution Report

Revenue Period:

Apr-2018

Roosevelt County

SourceDestinationAmountCounty RoadRoosevelt County\$20,946.27Municipal & CountyRoosevelt County\$931.38

\$21,877.65





Combined Fuel Tax Distribution Report

Revenue Period:

Apr-2018

Portales

<u>Source</u> Municipal & County

Municipal Road

Destination

Portales

Portales

<u>Amount</u>

\$16,208.10

\$7,509.72

\$23,717.82





Combined Fuel Tax Distribution Report

Revenue Period:

Apr-2018

<u>Elida</u>

<u>Source</u>	<u>Destination</u>		<u>Amount</u>
Municipal & County	Elida		\$570.70
Municipal Road	Elida	THE STATE	\$417.00
		(4 A C A %)	\$987.70





Combined Fuel Tax Distribution Report

Revenue Period:

Apr-2018

Dora

Source	<u>Destination</u>		<u>Amount</u>
Municipal & County	Dora		\$520.28
Municipal Road	Dora	THE STATE	\$417.00
		(\$ A C A %)	\$937.28





Combined Fuel Tax Distribution Report

Revenue Period:

Apr-2018

Causey

SourceDestinationAmountMunicipal & CountyCausey\$11.36Municipal RoadCausey\$417.00

\$428.36





Combined Fuel Tax Distribution Report

Revenue Period:

Apr-2018

\$439.13

Floyd

Source	<u>Destination</u>		<u>Amount</u>
Municipal & County	Floyd		\$22.13
Municipal Road	Floyd	THE STATE	\$417.00





Combined Fuel Tax Distribution Report

Revenue Period:

Apr-2018

San Miguel County

<u>Source</u>	Destination		<u>Amount</u>
County Road	San Miguel County		\$12,833.46
Municipal & County	San Miguel County	THE STATE	\$1,682.54

\$14,516.00





Combined Fuel Tax Distribution Report

Revenue Period:

Apr-2018

Las Vegas

SourceDestinationAmountMunicipal & CountyLas Vegas\$20,829.52Municipal RoadLas Vegas\$13,000.14

\$33,829.66





Combined Fuel Tax Distribution Report

Revenue Period:

Apr-2018

Pecos

<u>Source</u>	Destination		<u>Amount</u>
Municipal & County	Pecos		\$582.77
Municipal Road	Pecos	THE STATE	\$529.25

\$1,112.02





Combined Fuel Tax Distribution Report

Revenue Period:

Apr-2018

McKinley County

<u>Source</u>	Destination		<u>Amount</u>
County Road	McKinley County		\$29,355.04
Municipal & County	McKinley County	THE STATE	\$17,758.19

\$47,113.23



Combined Fuel Tax Distribution Report

Revenue Period:

Apr-2018

<u>Gallup</u>

SourceDestinationAmountMunicipal & CountyGallup\$62,908.32Municipal RoadGallup\$46,577.46

\$109,485.78





Combined Fuel Tax Distribution Report

Revenue Period:

Apr-2018

Valencia County

SourceDestinationAmountCounty RoadValencia County\$20,593.46Municipal & CountyValencia County\$1,863.99

\$22,457.45





Combined Fuel Tax Distribution Report

Revenue Period:

Apr-2018

Rio Communities

<u>Source</u>	Destination		<u>Amount</u>
Municipal & County	Rio Communities		\$2,493.10
Municipal Road	Rio Communities	THE STATE	\$1,368.98
		(8/A Q A %)	\$3,862.08





Combined Fuel Tax Distribution Report

Revenue Period:

Apr-2018

<u>Belen</u>

SourceDestinationAmountMunicipal & CountyBelen\$9,381.52Municipal RoadBelen\$5,735.90

\$15,117.42





Combined Fuel Tax Distribution Report

Revenue Period:

Apr-2018

Los Lunas

SourceDestinationAmountMunicipal & CountyLos Lunas\$26,852.70Municipal RoadLos Lunas\$20,373.08

\$47,225.78





Combined Fuel Tax Distribution Report

Revenue Period:

Apr-2018

Peralta (City)

<u>Source</u>	Destination		<u>Amount</u>
Municipal & County	Peralta (City)		\$1,852.19
Municipal Road	Peralta (City)	THE STATE	\$417.00
		1. 10 0 00	





Combined Fuel Tax Distribution Report

Revenue Period:

Apr-2018

Bosque Farms

<u>Source</u>	<u>Destination</u>		<u>Amount</u>
Municipal & County	Bosque Farms		\$2,977.99
Municipal Road	Bosque Farms	THE STATE	\$1,947.20





Combined Fuel Tax Distribution Report

Revenue Period:

Apr-2018

Otero County

SourceDestinationAmountCounty RoadOtero County\$34,746.76Municipal & CountyOtero County\$3,755.75

\$38,502.51





Combined Fuel Tax Distribution Report

Revenue Period:

Apr-2018

<u>Alamogordo</u>

SourceDestinationAmountMunicipal & CountyAlamogordo\$28,794.84Municipal RoadAlamogordo\$15,924.82

\$44,719.66





Combined Fuel Tax Distribution Report

Revenue Period:

Apr-2018

Cloudcroft

SourceDestinationAmountMunicipal & CountyCloudcroft\$1,012.60Municipal RoadCloudcroft\$867.99

\$1,880.59





Combined Fuel Tax Distribution Report

Revenue Period:

Apr-2018

<u>Tularosa</u>

SourceDestinationAmountMunicipal & CountyTularosa\$3,449.11Municipal RoadTularosa\$1,138.54







Combined Fuel Tax Distribution Report

Revenue Period:

Apr-2018

San Juan County

<u>Source</u>	Destination		<u>Amount</u>
County Road	San Juan County		\$34,749.70
Municipal & County	San Juan County	THE STATE	\$49,226.92

\$83,976.62





Combined Fuel Tax Distribution Report

Revenue Period:

Apr-2018

Farmington

Source

Municipal & County

Municipal Road

<u>Destination</u> Farmington

Farmington

<u>Amount</u>

\$19,427.34

\$17,524.45

\$36,951.79





Combined Fuel Tax Distribution Report

Revenue Period:

Apr-2018

Aztec

SourceDestinationAmountMunicipal & CountyAztec\$8,203.70Municipal RoadAztec\$6,375.47

\$14,579.17





Combined Fuel Tax Distribution Report

Revenue Period:

Apr-2018

Bloomfield

Source Destination

Municipal & County Bloomfield

Municipal Road Bloomfield

Amount

\$11,919.98

\$8,331.77

\$20,251.75





Combined Fuel Tax Distribution Report

Revenue Period:

Apr-2018

\$8,237.01

Kirtland

<u>Source</u>	Destination		<u>Amount</u>
Municipal & County	Kirtland		\$4,942.20
Municipal Road	Kirtland	THE STATE	\$3,294.81
		16 10 0 m O.	





Combined Fuel Tax Distribution Report

Revenue Period:

Apr-2018

Rio Arriba County

SourceDestinationAmountCounty RoadRio Arriba County\$18,946.25Municipal & CountyRio Arriba County\$2,497.52

\$21,443.77





Combined Fuel Tax Distribution Report

Revenue Period:

Apr-2018

Chama

<u>Source</u>	Destination		<u>Amount</u>
Municipal & County	Chama		\$1,538.45
Municipal Road	Chama	THE STATE	\$1,409.90
		(\$ A Q A %)	\$2,948.35





Combined Fuel Tax Distribution Report

Revenue Period: Apr-2018

Espanola (Rio Arriba & Santa Fe)

<u>Source</u>	<u>Destination</u>	<u>Amount</u>	
Municipal & County	Espanola (Rio Arriba & Santa Fe)	\$17,999.37	STATE
Municipal Road	Espanola (Rio Arriba & Santa Fe)	\$12,250.25	
	1.11	\$30 249 62	/ / / / / / / / / / / / / / / / / / /



Combined Fuel Tax Distribution Report

Revenue Period:

Apr-2018

Union County

<u>Source</u>	<u>Destination</u>		<u>Amount</u>
County Road	Union County		\$18,294.37
Municipal & County	Union County	THE STATE	\$394.71
Union County	Finance Authority	4 A B A 96	-\$6,711.00

\$11,978.08



Combined Fuel Tax Distribution Report

Revenue Period:

Apr-2018

Clayton

SourceDestinationAmountMunicipal & CountyClayton\$5,519.57Municipal RoadClayton\$3,468.02

\$8,987.59





Combined Fuel Tax Distribution Report

Revenue Period:

Apr-2018

Amount

Des Moines

SourceDestinationMunicipal & CountyDes MoinesMunicipal RoadDes Moines

\$1,292.21

\$875.21

\$417.00





Combined Fuel Tax Distribution Report

Revenue Period:

Apr-2018

Amount

Grenville

Source Destination

Municipal & County Grenville

Municipal Road Grenville

\$448.72

\$31.72

\$417.00





Combined Fuel Tax Distribution Report

Revenue Period:

Apr-2018

Folsom

SourceDestinationAmountMunicipal & CountyFolsom\$32.32Municipal RoadFolsom\$417.00

\$449.32





Combined Fuel Tax Distribution Report

Revenue Period:

Apr-2018

Luna County

SourceDestinationAmountCounty RoadLuna County\$31,071.63

\$31,071.63





Combined Fuel Tax Distribution Report

Revenue Period:

Apr-2018

Deming

SourceDestinationAmountMunicipal & CountyDeming\$22,047.53Municipal RoadDeming\$10,035.38

\$32,082.91





Combined Fuel Tax Distribution Report

Revenue Period:

Apr-2018

Columbus

SourceDestinationAmountMunicipal & CountyColumbus\$1,126.93Municipal RoadColumbus\$417.00

\$1,543.93





Combined Fuel Tax Distribution Report

Revenue Period:

Apr-2018

Taos County

SourceDestinationAmountCounty RoadTaos County\$12,832.80Municipal & CountyTaos County\$5,503.62

\$18,336.42





Combined Fuel Tax Distribution Report

Revenue Period:

Apr-2018

\$20,062.56

Taos (City)

<u>Source</u>	Destination		<u>Amount</u>
Municipal & County	Taos (City)		\$11,594.23
Municipal Road	Taos (City)	THE STATES	\$8,468.33
		1: 6 0 000	





Combined Fuel Tax Distribution Report

Revenue Period:

Apr-2018

Questa

Source

Municipal & County

Municipal Road

DestinationQuesta

Questa

<u>Amount</u>

\$1,685.82

\$853.58

\$2,539.40





Combined Fuel Tax Distribution Report

Revenue Period:

Apr-2018

Red River

<u>Source</u>	Destination		<u>Amount</u>
Municipal & County	Red River		\$478.63
Municipal Road	Red River	THE STATE	\$417.00
		1: 1m a m 0	





Combined Fuel Tax Distribution Report

Revenue Period:

Apr-2018

Taos Ski Valley

<u>Source</u>	Destination		<u>Amount</u>
Municipal & County	Taos Ski Valley		\$37.40
Municipal Road	Taos Ski Valley	THE STATE	\$417.00





Combined Fuel Tax Distribution Report

Revenue Period:

Apr-2018

Sierra County

SourceDestinationAmountCounty RoadSierra County\$10,211.59Municipal & CountySierra County\$256.39

\$10,467.98





Combined Fuel Tax Distribution Report

Revenue Period:

Apr-2018

Truth or Consequences

<u>Source</u>	<u>Destination</u>	<u>Amount</u>	
Municipal & County	Truth or Consequences	\$4,530).59
Municipal Road	Truth or Consequences	\$1,946	5.93
	13	\$6,477	 7.52





Combined Fuel Tax Distribution Report

Revenue Period:

Apr-2018

Williamsburg

<u>Source</u>	<u>Destination</u>		<u>Amount</u>
Municipal & County	Williamsburg		\$1,024.33
Municipal Road	Williamsburg	THE STATE	\$1,186.97
		/4/A G A %\	\$2,211.30





Combined Fuel Tax Distribution Report

Revenue Period:

Apr-2018

Elephant Butte

Source Municipal & County

Municipal Road

Destination

Elephant Butte

Elephant Butte

Amount

\$1,057.55

\$417.00

\$1,474.55





Combined Fuel Tax Distribution Report

Revenue Period:

Apr-2018

Torrance County

SourceDestinationAmountCounty RoadTorrance County\$17,478.19Municipal & CountyTorrance County\$14.31

\$17,492.50





Combined Fuel Tax Distribution Report

Revenue Period:

Apr-2018

Mountainair

SourceDestinationAmountMunicipal & CountyMountainair\$995.70Municipal RoadMountainair\$726.57

\$1,722.27





Combined Fuel Tax Distribution Report

Revenue Period:

Apr-2018

Moriarty

Source

Municipal & County

Municipal Road

<u>Destination</u> Moriarty

Moriarty

<u>Amount</u>

\$15,178.07

\$8,618.45

\$23,796.52





Combined Fuel Tax Distribution Report

Revenue Period:

Apr-2018

Willard

SourceDestinationAmountMunicipal RoadWillard\$417.00

\$417.00





Combined Fuel Tax Distribution Report

Revenue Period:

Apr-2018

Encino

SourceDestinationAmountMunicipal & CountyEncino\$1,711.58Municipal RoadEncino\$1,137.56

\$2,849.14





Combined Fuel Tax Distribution Report

Revenue Period:

Apr-2018

Estancia

SourceDestinationAmountMunicipal & CountyEstancia\$1,338.29Municipal RoadEstancia\$951.55

\$2,289.84





Municipal & County

Combined Fuel Tax Distribution Report

Revenue Period:

Apr-2018

Hidalgo County

SourceDestinationCounty RoadHidalgo County

Hidalgo County

<u>Amount</u>

\$10,041.75

\$726.74

\$10,768.49





Municipal Road

Combined Fuel Tax Distribution Report

Revenue Period:

Apr-2018

Lordsburg

Source Destination

Municipal & County Lordsburg

Lordsburg

<u>Amount</u> \$13,467.92

\$8,116.35

\$21,584.27





Combined Fuel Tax Distribution Report

Revenue Period:

Apr-2018

<u>Virden</u>

SourceDestinationAmountMunicipal RoadVirden\$417.00

\$417.00





Combined Fuel Tax Distribution Report

Revenue Period:

Apr-2018

Guadalupe County

<u>Source</u>	<u>Destination</u>		<u>Amount</u>
County Road	Guadalupe County		\$15,077.26
Municipal & County	Guadalupe County	WHE STATE	\$3,622.96

\$18,700.22



Combined Fuel Tax Distribution Report

Revenue Period:

Apr-2018

Santa Rosa

Source Destination

Municipal & County Santa Rosa

Municipal Road Santa Rosa

<u>Amount</u>

\$14,303.33

\$9,618.87

\$23,922.20





Combined Fuel Tax Distribution Report

Revenue Period:

Apr-2018

Vaughn

SourceDestinationAmountMunicipal & CountyVaughn\$3,181.58Municipal RoadVaughn\$1,794.82

\$4,976.40





Combined Fuel Tax Distribution Report

Revenue Period:

Apr-2018

Socorro County

SourceDestinationAmountCounty RoadSocorro County\$22,911.84Municipal & CountySocorro County\$4,512.78

\$27,424.62





Combined Fuel Tax Distribution Report

Revenue Period:

Apr-2018

Socorro (City)

<u>Source</u>	Destination		<u>Amount</u>
Municipal & County	Socorro (City)		\$8,710.98
Municipal Road	Socorro (City)	THE STATE	\$6,643.96
		1. 16 0 0 0	





Combined Fuel Tax Distribution Report

Revenue Period:

Apr-2018

Magdalena

SourceDestinationAmountMunicipal & CountyMagdalena\$272.58Municipal RoadMagdalena\$417.00

\$689.58





Combined Fuel Tax Distribution Report

Revenue Period:

Apr-2018

Lincoln County

SourceDestinationAmountCounty RoadLincoln County\$15,467.94Municipal & CountyLincoln County\$3,362.81

\$18,830.75





Combined Fuel Tax Distribution Report

Revenue Period:

Apr-2018

Ruidoso

SourceDestinationAmountMunicipal & CountyRuidoso\$8,469.36Municipal RoadRuidoso\$5,767.81

\$14,237.17





Combined Fuel Tax Distribution Report

Revenue Period:

Apr-2018

Capitan

Source

Municipal & County

Municipal Road

DestinationCapitan

Capitan

<u>Amount</u>

\$1,008.69

\$768.10

\$1,776.79





Combined Fuel Tax Distribution Report

Revenue Period:

Apr-2018

Carrizozo

<u>Source</u>	Destination		<u>Amount</u>
Municipal & County	Carrizozo		\$1,963.94
Municipal Road	Carrizozo	THE STATE	\$1,358.61
		/4/A Q A %\	\$3,322.55






Combined Fuel Tax Distribution Report

Revenue Period:

Apr-2018

Corona

SourceDestinationAmountMunicipal & CountyCorona\$370.82Municipal RoadCorona\$417.00





Combined Fuel Tax Distribution Report

Revenue Period:

Apr-2018

\$907.33

Ruidoso Downs

<u>Source</u>	Destination		<u>Amount</u>
Municipal & County	Ruidoso Downs		\$490.33
Municipal Road	Ruidoso Downs	HE STATE	\$417.00
		16 10 0 0 0 0 0 0 0 0 0 0 0 0 0 0 0 0 0	





Combined Fuel Tax Distribution Report

Revenue Period:

Apr-2018

\$5,501.49

De Baca County

<u>Source</u>	Destination		<u>Amount</u>
County Road	De Baca County		\$11,551.47
Municipal & County	De Baca County	THE STATE	\$120.87
De Baca County	Finance Authority	5 A G A (%)	-\$6,170.85



Combined Fuel Tax Distribution Report

Revenue Period:

Apr-2018

Fort Sumner

<u>Source</u>	Destination		<u>Amount</u>
Municipal & County	Fort Sumner		\$1,751.89
Municipal Road	Fort Sumner	CHE STATE	\$1,163.70
		16 10 0 0 0 O	

\$2,915.59





Combined Fuel Tax Distribution Report

Revenue Period:

Apr-2018

Catron County

SourceDestinationAmountCounty RoadCatron County\$14,159.39Municipal & CountyCatron County\$1,108.75

\$15,268.14





Combined Fuel Tax Distribution Report

Revenue Period:

Apr-2018

\$601.25

Reserve

<u>Source</u>	<u>Destination</u>		<u>Amount</u>
Municipal & County	Reserve		\$184.25
Municipal Road	Reserve	THE STATE	\$417.00
		16 10 0 00	





Combined Fuel Tax Distribution Report

Revenue Period:

Apr-2018

Sandoval County

SourceDestinationAmountCounty RoadSandoval County\$45,602.10Municipal & CountySandoval County\$614.96

\$46,217.06





Combined Fuel Tax Distribution Report

Revenue Period:

Apr-2018

Bernalillo City

SourceDestinationAmountMunicipal & CountyBernalillo City\$21,346.59Municipal RoadBernalillo City\$13,276.03

\$34,622.62





Combined Fuel Tax Distribution Report

Revenue Period:

Apr-2018

Jemez Springs

<u>Source</u> Municipal Road **Destination**

Jemez Springs

Amount

\$417.00

\$417.00





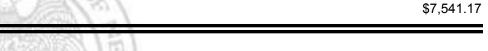
Combined Fuel Tax Distribution Report

Revenue Period:

Apr-2018

<u>Cuba</u>

<u>Source</u>	Destination		<u>Amount</u>
Municipal & County	Cuba		\$4,407.36
Municipal Road	Cuba	THE STATE	\$3,133.81
		16 A A A A A	





Combined Fuel Tax Distribution Report

Revenue Period:

Apr-2018

Edgewood (Sandoval)

<u>Source</u> Municipal Road **Destination**

Edgewood (Sandoval)

Amount

\$417.00

\$417.00





Combined Fuel Tax Distribution Report

Revenue Period:

Apr-2018

Amount

San Ysidro

Source Destination

Municipal & County San Ysidro

Municipal Road San Ysidro

\$1,187.84

\$803.78

\$1,991.62





Combined Fuel Tax Distribution Report

Revenue Period:

Apr-2018

Corrales (Sandoval & Bernalillo)

<u>Source</u>	<u>Destination</u>		<u>Amount</u>
Municipal & County	Corrales (Sandoval & Bernalillo)	STATE	\$690.08
Municipal Road	Corrales (Sandoval & Bernalillo)	5 A Q A SA	\$417.00
	/	5//12/2012/	\$1,107.08



Combined Fuel Tax Distribution Report

Revenue Period:

Apr-2018

Rio Rancho (Sandoval & Bernalillo)

<u>Source</u>	Destination	<u>Amount</u>
Municipal & County	Rio Rancho (Sandoval & Bernalillo)	\$35,823.11
Municipal Road	Rio Rancho (Sandoval & Bernalillo)	\$25,909.60
	/ 1	\$61.722.71



Combined Fuel Tax Distribution Report

Revenue Period:

Apr-2018

Mora County

<u>Source</u>	<u>Destination</u>	<u>Amount</u>
County Road	Mora County	\$7,465.62
Municipal & County	Mora County	\$1,765.28
Mora County	Finance Authority	-\$4,840.17
	/5/ATS	\$4,390.73



Combined Fuel Tax Distribution Report

Revenue Period:

Apr-2018

Wagon Mound

SourceDestinationAmountMunicipal & CountyWagon Mound\$1,917.76Municipal RoadWagon Mound\$1,120.12

\$3,037.88





Municipal & County

Combined Fuel Tax Distribution Report

Revenue Period:

Apr-2018

Harding County

SourceDestinationCounty RoadHarding County

Harding County

<u>Amount</u>

\$8,522.03

\$248.88

\$8,770.91





Combined Fuel Tax Distribution Report

Revenue Period:

Apr-2018

Roy

<u>Source</u>	<u>Destination</u>		<u>Amount</u>
Municipal & County	Roy		\$4.68
Municipal Road	Roy	THE STATE	\$417.00
		16 6 0 000	





Combined Fuel Tax Distribution Report

Revenue Period:

Apr-2018

Mosquero (Harding & San Miguel)

<u>Amount</u>		<u>Destination</u>	<u>Source</u>
\$30.42	STATE	Mosquero (Harding & San Miguel)	Municipal & County
\$417.00		Mosquero (Harding & San Miguel)	Municipal Road
\$447.40	/ HIVE THE THE THE THE THE THE THE THE THE TH	/ 1	



Combined Fuel Tax Distribution Report

Revenue Period:

Apr-2018

Los Alamos City/County

<u>Source</u>	Destination	<u>Amount</u>	<u>Amount</u>	
County Road	Los Alamos City/County	\$4,58	\$4,5	82.71
Municipal & County	Los Alamos City/County	\$19,77	\$19,7	70.80
Municipal Road	Los Alamos City/County	\$6,19	\$6,~	90.25
	/5	\$30.54	\$30.	43.76



Combined Fuel Tax Distribution Report

Revenue Period:

Apr-2018

Cibola County

SourceDestinationAmountCounty RoadCibola County\$12,693.07Municipal & CountyCibola County\$4,081.44

\$16,774.51





Combined Fuel Tax Distribution Report

Revenue Period:

Apr-2018

<u>Milan</u>

SourceDestinationAmountMunicipal & CountyMilan\$5,626.92Municipal RoadMilan\$5,804.70

\$11,431.62





Combined Fuel Tax Distribution Report

Revenue Period:

Apr-2018

Grants

Source

Municipal & County

Municipal Road

DestinationGrants

Grants

<u>Amount</u>

\$7,972.55

\$4,894.11

\$12,866.66





Combined Fuel Tax Distribution Report

Revenue Period:

Apr-2018

Payments - FID

<u>Source</u>	<u>Destination</u>	<u>Amount</u>
Cash	Payments - FID	\$5,327,201.66
General Fund - FID	Payments - FID	\$944.00
Refunds - FID	Payments - FID	\$5.68
Payments - FID	General Fund - FID	-\$4,466,903.23
Payments - FID	Refunds - FID	-\$212,161.63
	(1)	\$649,086.48



Combined Fuel Tax Distribution Report

Revenue Period:

Apr-2018

General Fund - FID

<u>Amount</u>		Destination	<u>Source</u>
-\$944.00		Payments - FID	General Fund - FID
\$4,466,903.23	THE STATE	General Fund - FID	Payments - FID
-\$21,547.39	18 A Q A SA	Refunds - FID	General Fund - FID

\$4,444,411.84



Combined Fuel Tax Distribution Report

Revenue Period: Apr-2018

Refunds - FID

<u>Amount</u>		Destination	<u>Source</u>
-\$5.68		Payments - FID	Refunds - FID
\$212,161.63	THE STATE	Refunds - FID	Payments - FID
\$21,547.39	/8/ACAN 9/1	Refunds - FID	General Fund - FID

\$233,703.34



Combined Fuel Tax Distribution Report

Revenue Period:

Apr-2018

Payments - FTA

<u>Source</u>	<u>Destination</u>	<u>Amount</u>
Cash	Payments - FTA	\$140,004.66
Foreign Jurisdictions - FTA	Payments - FTA	\$786.56
General Fund - FTA	Payments - FTA	\$5,011.82
Local Government Road (SF) - FTA	Payments - FTA	\$23,033.08
State Road (SF) - FTA	Payments - FTA	\$211,569.55
Payments - FTA	Foreign Jurisdictions - FTA	-\$319,715.08
Payments - FTA	General Fund - FTA	-\$2,900.87
Payments - FTA	Local Government Road (SF) - FTA	-\$819.82
Payments - FTA	Refunds - FTA	-\$564.73
Payments - FTA	State Road (SF) - FTA	-\$10,779.87
		\$45,625.30



Combined Fuel Tax Distribution Report

Revenue Period:

Apr-2018

Foreign Jurisdictions - FTA

SourceDestinationAmountForeign Jurisdictions - FTAPayments - FTA-\$786.56

Payments - FTA Foreign Jurisdictions - FTA

\$318,928.52

\$319,715.08



Combined Fuel Tax Distribution Report

Revenue Period:

Apr-2018

General Fund - FTA

<u>Source</u>

<u>Destination</u>

<u>Amount</u>

General Fund - FTA

Payments - FTA

-\$5,011.82 \$2,900.87

Payments - FTA

General Fund - FTA

-\$2,110.95





Combined Fuel Tax Distribution Report

Revenue Period:

Local Government Road (SF) - FTA

Source Destination Amount

Local Government Road (SF) - FTA

Payments - FTA

Payments - FTA

-\$23,033.08

Apr-2018

1 17

Local Government Road (SF)

- FTA

\$819.82

-\$22,213.26



Combined Fuel Tax Distribution Report

Revenue Period:

Apr-2018

Refunds - FTA

<u>Source</u> Payments - FTA **Destination**

Refunds - FTA

Amount

\$564.73

\$564.73





Combined Fuel Tax Distribution Report

Revenue Period:

Apr-2018

State Road (SF) - FTA

<u>Source</u> State Road (SF) - FTA <u>Destination</u>
Payments - FTA

Payments - FTA

State Road (SF) - FTA

Amount

-\$211,569.55

\$10,779.87

-\$200,789.68





Combined Fuel Tax Distribution Report

Revenue Period:

Apr-2018

