

TAXATION REVENUE Combined Fuel Tax Distribution Report





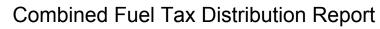
Combined Fuel Tax Distribution Report






Combined Fuel Tax Distribution Report



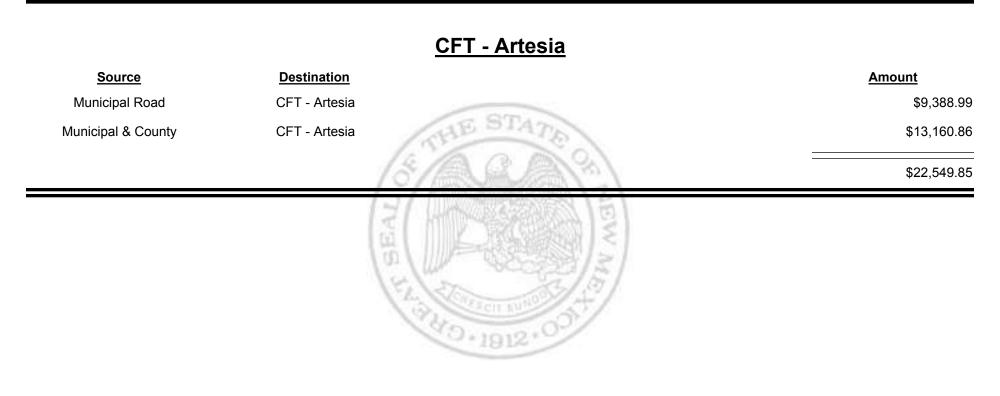






Combined Fuel Tax Distribution Report

Revenue Period: Mar-2019




NEW MEXICO

&

TAXATION

Combined Fuel Tax Distribution Report

Revenue Period: Mar-2019




& UE MEXICO

TAXATION



Combined Fuel Tax Distribution Report

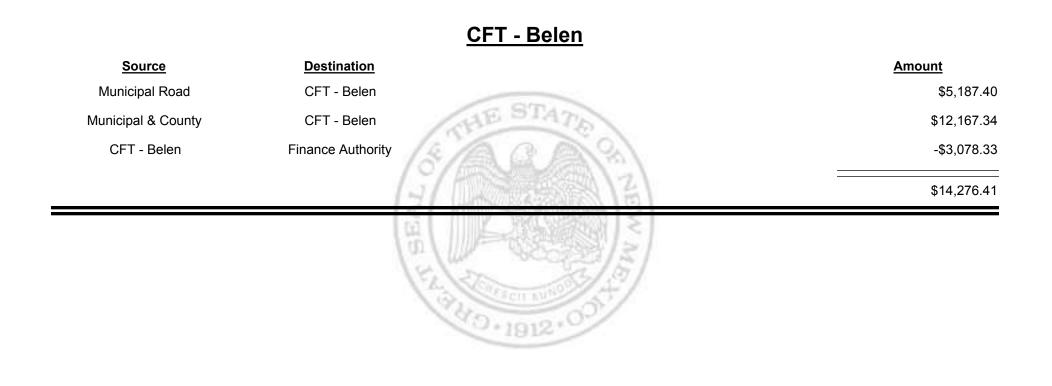


Combined Fuel Tax Distribution Report

TAXATION


&

EXICO






**Combined Fuel Tax Distribution Report** 






**Combined Fuel Tax Distribution Report** 





**Combined Fuel Tax Distribution Report** 






Combined Fuel Tax Distribution Report

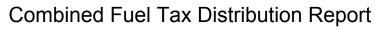
Revenue Period: Mar-2019

# Source Destination Amount Municipal Road CFT - Bosque Farms \$1,523.01 Municipal & County CFT - Bosque Farms \$2,428.85 33,951.86 \$3,951.86



Combined Fuel Tax Distribution Report






TAXATION

M

&

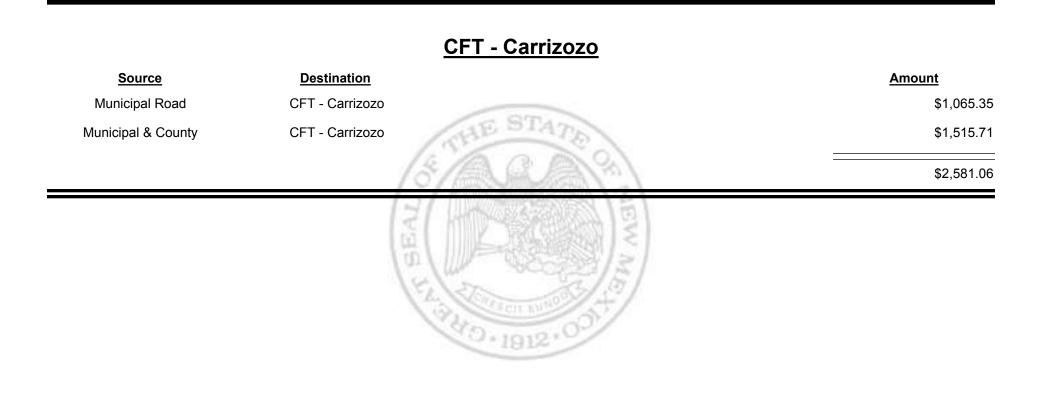
EXICO

UE



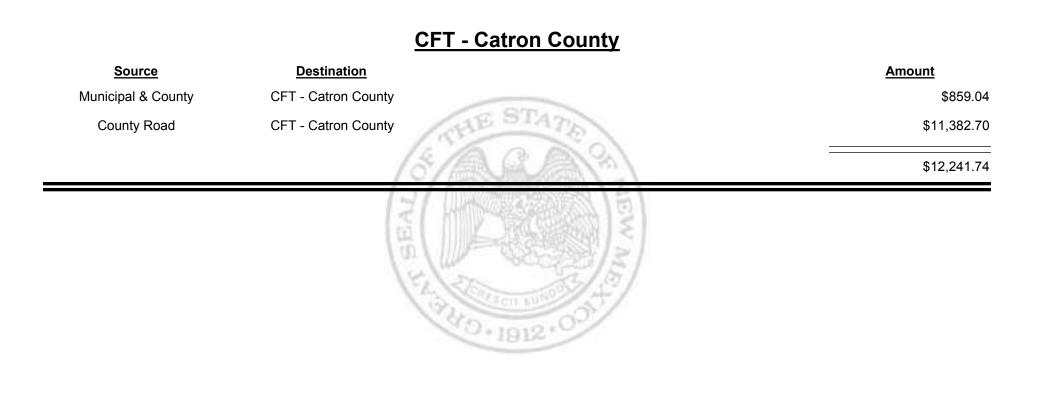


Combined Fuel Tax Distribution Report




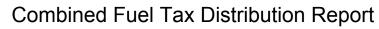


**Combined Fuel Tax Distribution Report** 




TAXATION REVENUE Combined Fuel Tax Distribution Report





Revenue Period: Mar-2019

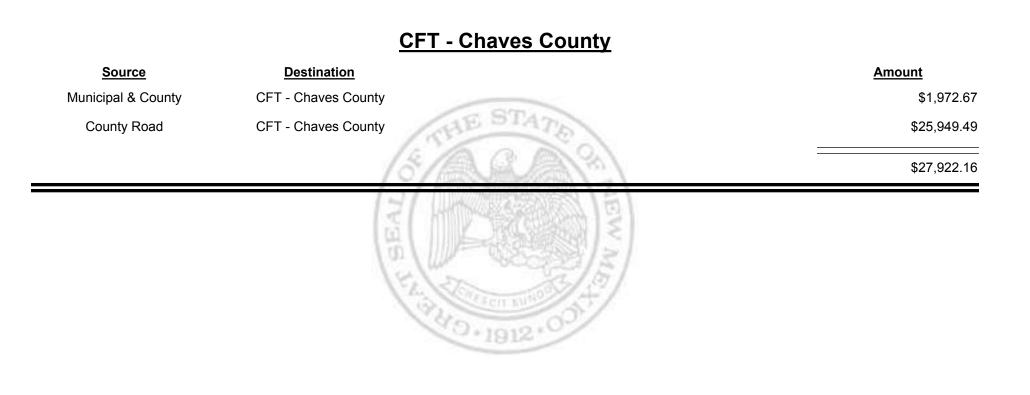


& UE EXICO M

TAXATION




Combined Fuel Tax Distribution Report



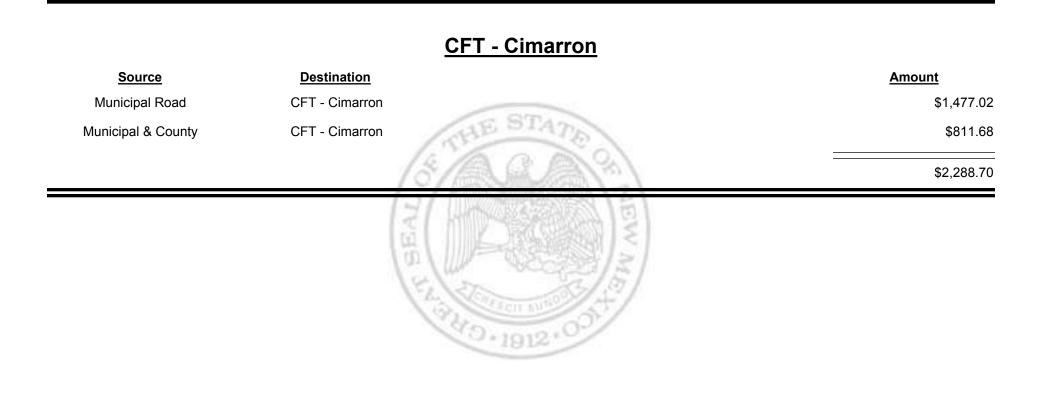


**Combined Fuel Tax Distribution Report** 






Combined Fuel Tax Distribution Report



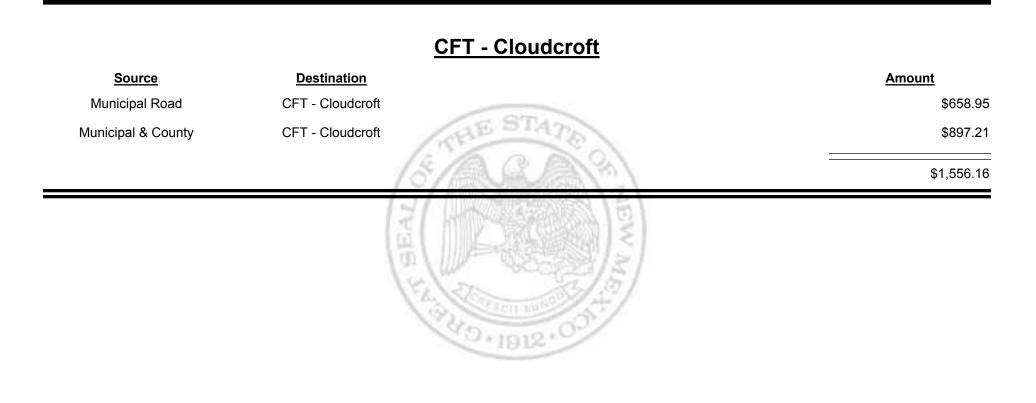


Combined Fuel Tax Distribution Report






**Combined Fuel Tax Distribution Report** 



Combined Fuel Tax Distribution Report

Revenue Period: Mar-2019




& UE EXICO M

TAXATION

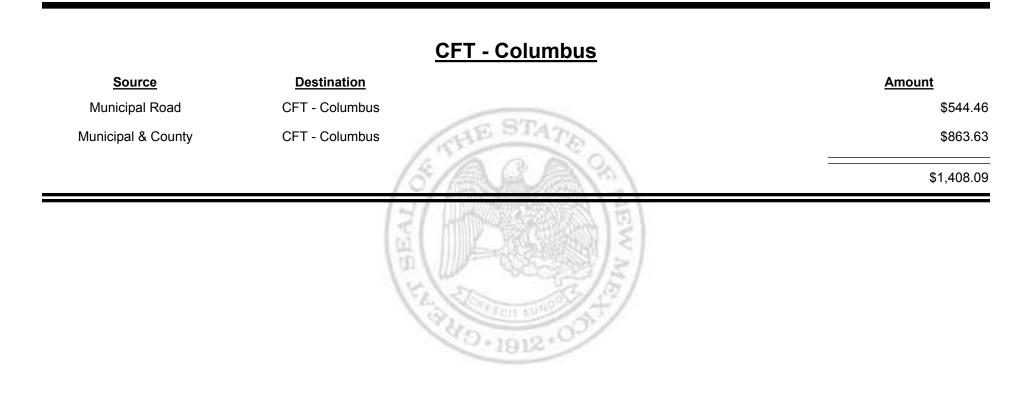


**Combined Fuel Tax Distribution Report** 



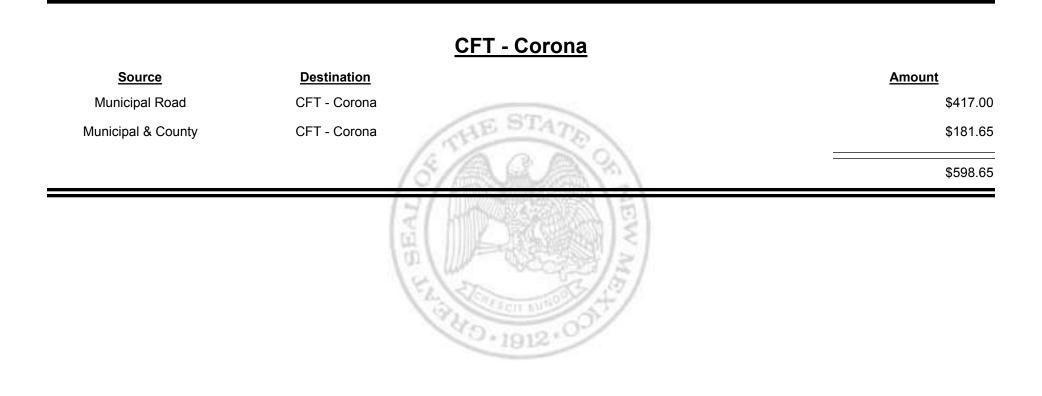


**Combined Fuel Tax Distribution Report** 





Combined Fuel Tax Distribution Report






**Combined Fuel Tax Distribution Report** 

Revenue Period: Mar-2019

### Source Destination Amount Municipal Road CFT - Corrales (Sandoval&Bernalillo) \$417.00 Municipal & County CFT - Corrales (Sandoval&Bernalillo) \$558.09 \$975.09 \$975.09

Combined Fuel Tax Distribution Report

Revenue Period: Mar-2019



TAXATION


&

UE

MEXICO

Combined Fuel Tax Distribution Report

Revenue Period: Mar-2019

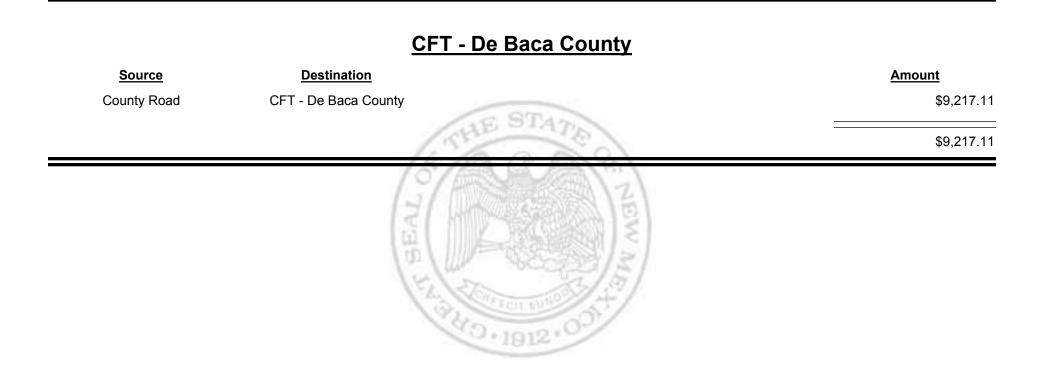


& UE MEXICO

TAXATION

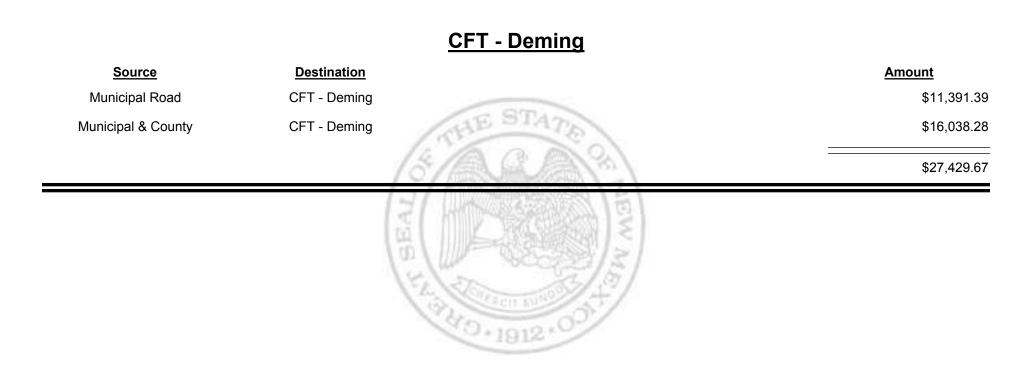


**Combined Fuel Tax Distribution Report** 



Combined Fuel Tax Distribution Report

Revenue Period: Mar-2019




& UE MEXICO

TAXATION




Combined Fuel Tax Distribution Report





Revenue Period: Mar-2019



& UE MEXICO

TAXATION




**Combined Fuel Tax Distribution Report** 

Revenue Period: Mar-2019

## Source Destination Municipal & County CFT - Dona Ana County County Road CFT - Dona Ana County State State

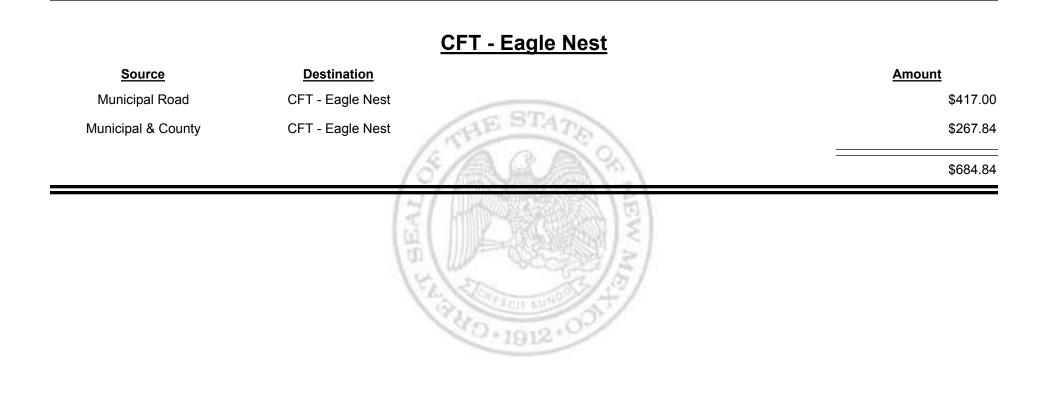
Combined Fuel Tax Distribution Report








Combined Fuel Tax Distribution Report



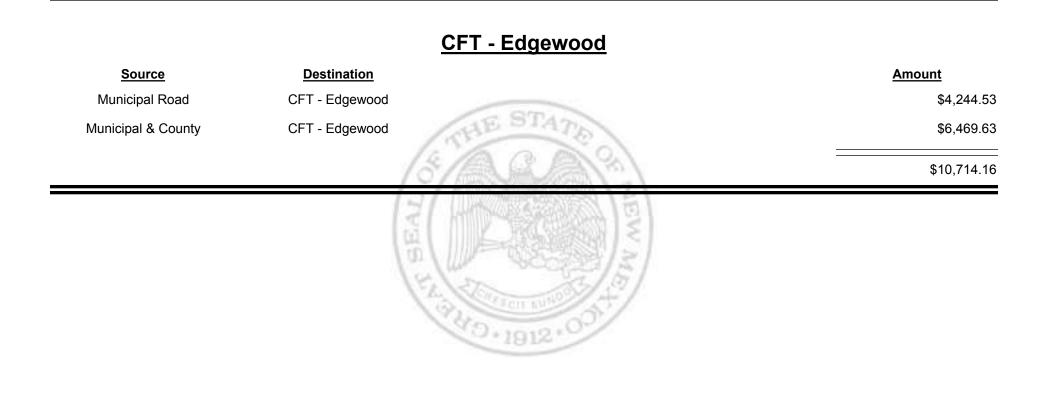


Combined Fuel Tax Distribution Report






Combined Fuel Tax Distribution Report



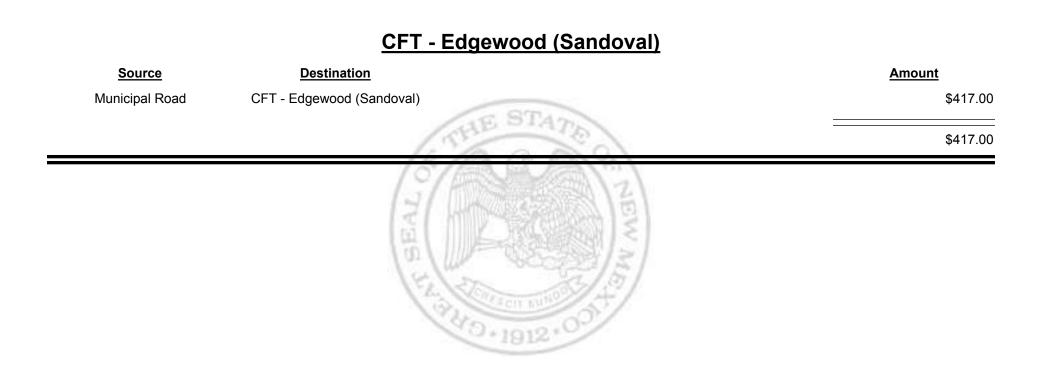


**Combined Fuel Tax Distribution Report** 





**Combined Fuel Tax Distribution Report** 






**Combined Fuel Tax Distribution Report** 

Revenue Period: Mar-2019

# SourceDestinationAnountMunicipal RoadCFT - Elephant Butte\$495.74Municipal & CountyCFT - Elephant Butte\$1,337.36

Combined Fuel Tax Distribution Report

Revenue Period: Mar-2019



TAXATION


&

UE

MEXICO

Combined Fuel Tax Distribution Report

Revenue Period: Mar-2019



TAXATION REVENUE



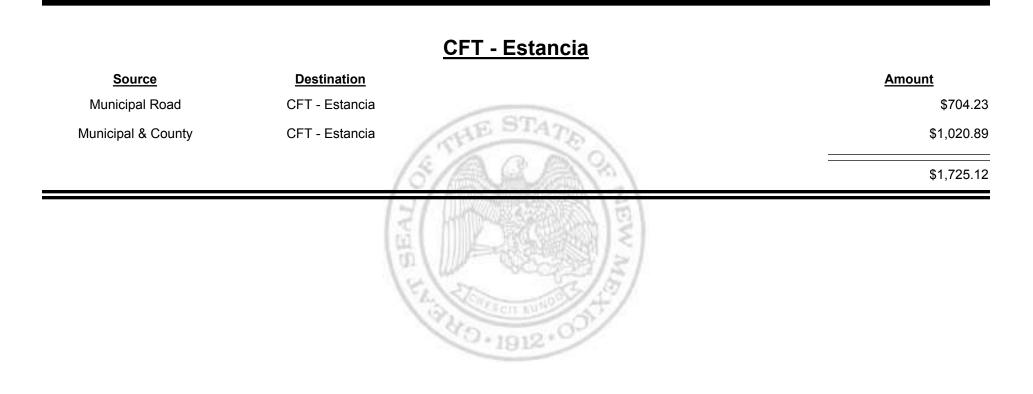
**Combined Fuel Tax Distribution Report** 

Revenue Period: Mar-2019

## Source Destination Amount Municipal Road CFT - Espanola (Rio Arriba&Santa Fe) \$9,545.08 Municipal & County CFT - Espanola (Rio Arriba&Santa Fe) \$13,420.55 \$22,965.63 \$22,965.63

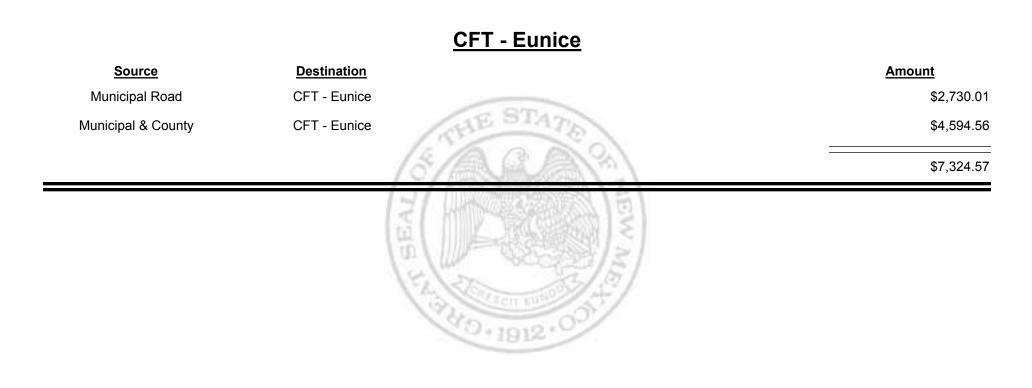


Combined Fuel Tax Distribution Report



Combined Fuel Tax Distribution Report

Revenue Period: Mar-2019




& UE MEXICO

TAXATION



**Combined Fuel Tax Distribution Report** 




Combined Fuel Tax Distribution Report

TAXATION

ENUE

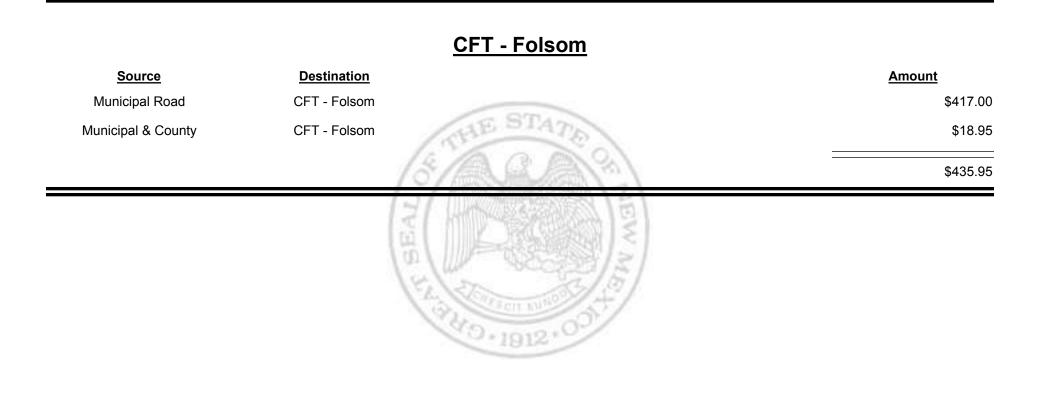
&

MEXICO



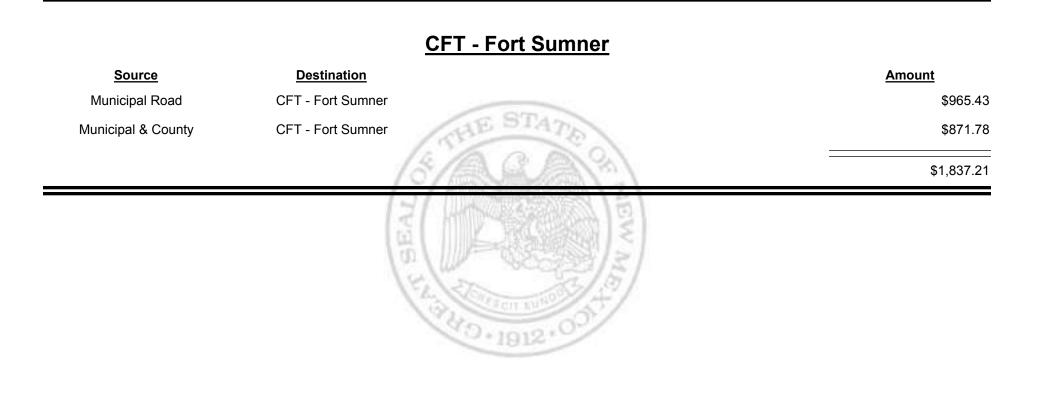


Combined Fuel Tax Distribution Report



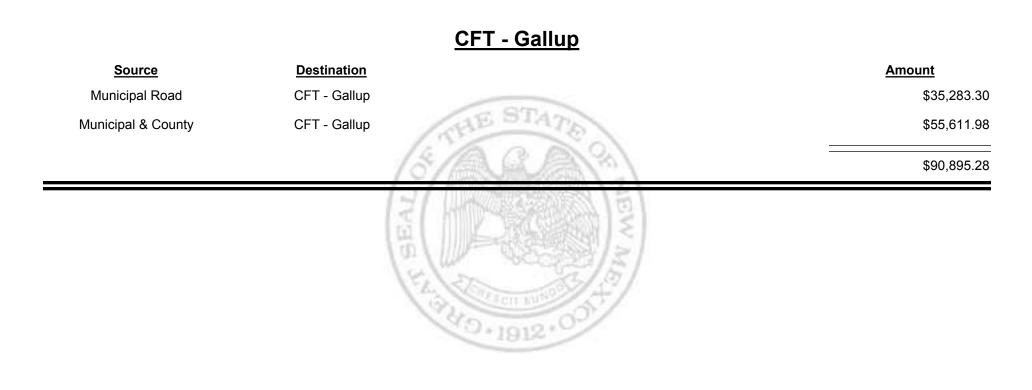


Combined Fuel Tax Distribution Report



Combined Fuel Tax Distribution Report

Revenue Period: Mar-2019






TAXATION

Combined Fuel Tax Distribution Report

Revenue Period: Mar-2019




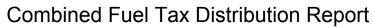



TAXATION



**Combined Fuel Tax Distribution Report** 










TAXATION &

Combined Fuel Tax Distribution Report





Combined Fuel Tax Distribution Report

Revenue Period: Mar-2019

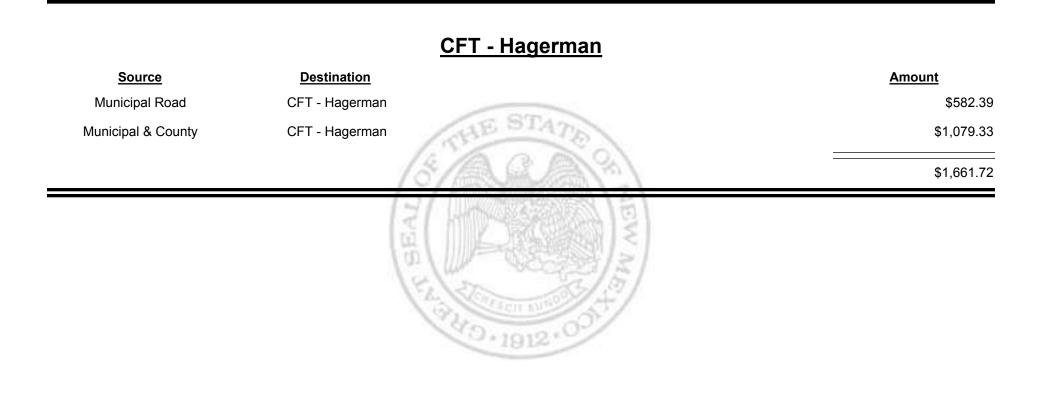
### CFT - Guadalupe County

| <u>Source</u>      | Destination  | <u>Amount</u> |
|--------------------|--|---------------|
| Municipal & County | CFT - Guadalupe County   | \$268.61      |
| County Road        | CFT - Guadalupe County   | \$11,423.30   |
|                    | (5/ALA 8) 8)   | \$11,691.91   |
|                    | ( Provident Prov |               |

32 0 · 1912 · 0

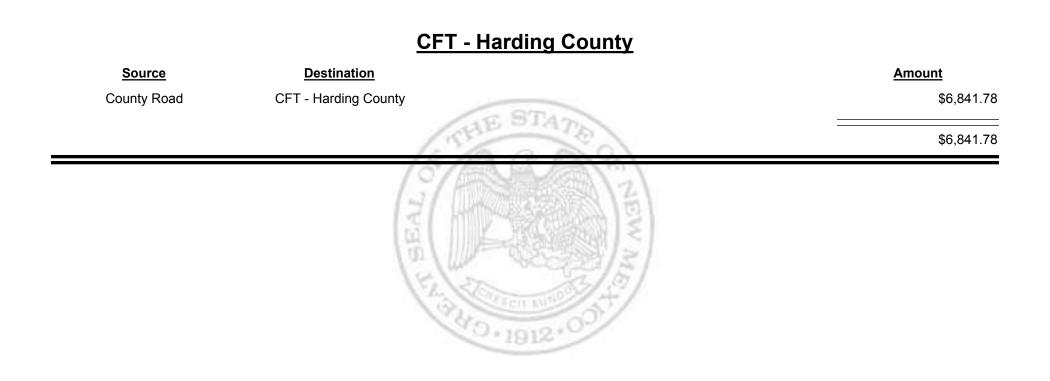


Combined Fuel Tax Distribution Report



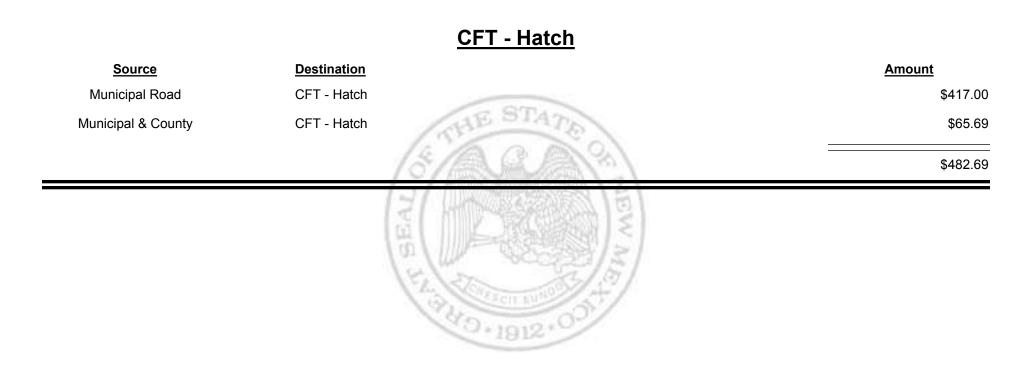


**Combined Fuel Tax Distribution Report** 



Combined Fuel Tax Distribution Report

Revenue Period: Mar-2019



NEW MEXICO

TAXATION

&




**Combined Fuel Tax Distribution Report** 

Revenue Period: Mar-2019

# SourceDestinationAmountMunicipal & CountyCFT - Hidalgo County\$7,802.34County RoadCFT - Hidalgo County\$8,339.36

Combined Fuel Tax Distribution Report


Revenue Period: Mar-2019



TAXATION REVENUE N E W M E X I C O

Combined Fuel Tax Distribution Report

Revenue Period: Mar-2019



TAXATION


&

UE

MEXICO

Combined Fuel Tax Distribution Report

TAXATION REVENUE




Combined Fuel Tax Distribution Report

TAXATION

NUE

MEXICO

&




Combined Fuel Tax Distribution Report

TAXATION

&


E

EXICO






**Combined Fuel Tax Distribution Report** 



Combined Fuel Tax Distribution Report

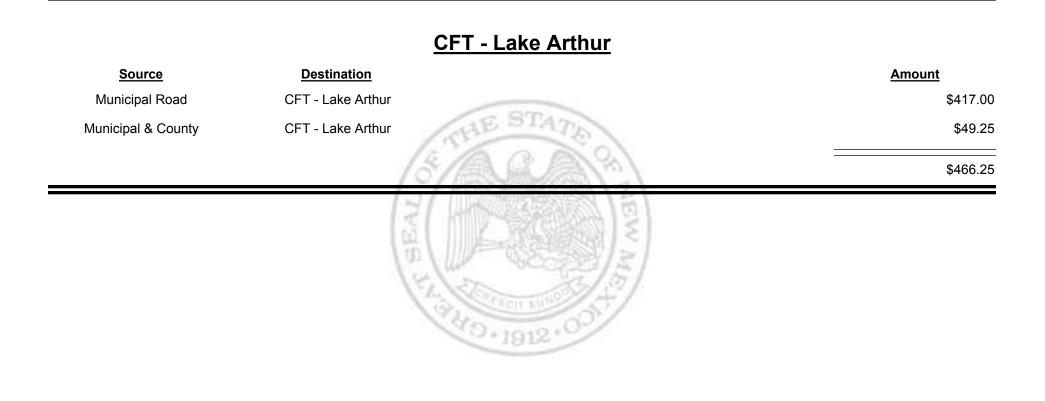
Revenue Period: Mar-2019



TAXATION REVENUE

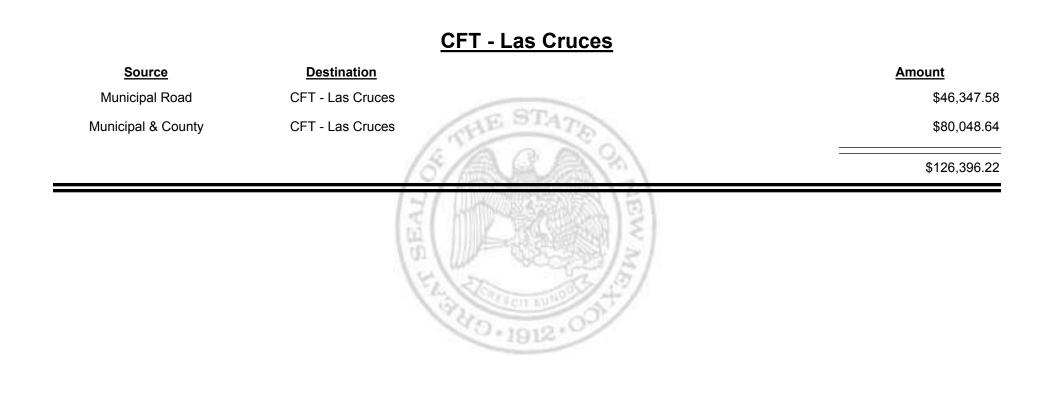


Combined Fuel Tax Distribution Report






Combined Fuel Tax Distribution Report



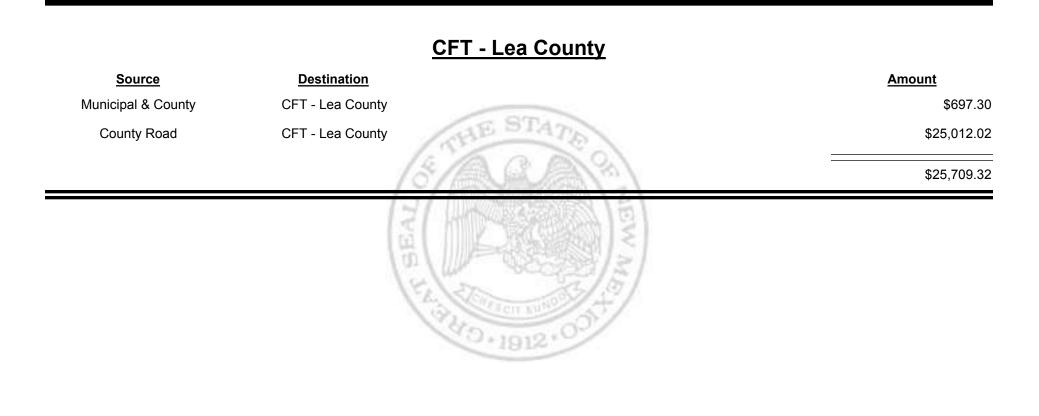


Combined Fuel Tax Distribution Report






Combined Fuel Tax Distribution Report






**Combined Fuel Tax Distribution Report** 



Combined Fuel Tax Distribution Report


Revenue Period: Mar-2019



TAXATION REVENUE

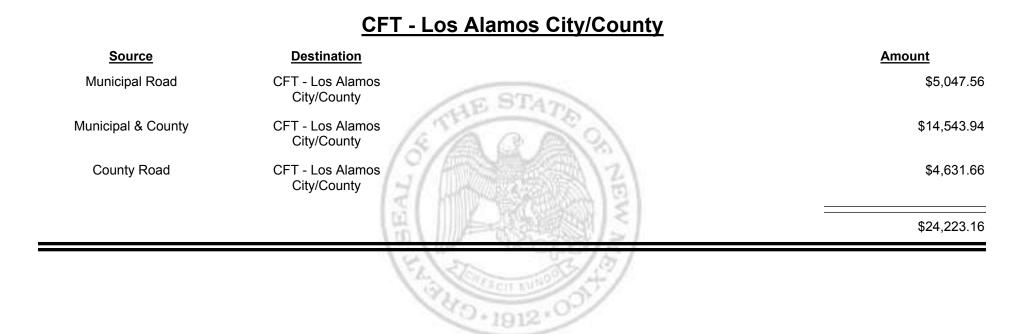


Combined Fuel Tax Distribution Report






**Combined Fuel Tax Distribution Report** 





Combined Fuel Tax Distribution Report






Combined Fuel Tax Distribution Report

Revenue Period: Mar-2019

### CFT - Los Ranchos de Alb.

| Source             | Destination               | Amount     |
|--------------------|---------------------------|------------|
| Municipal Road     | CFT - Los Ranchos de Alb. | \$981.99   |
| Municipal & County | CFT - Los Ranchos de Alb. | \$1,185.21 |
|                    | (5/ A. A. A. M.)          | \$2,167.20 |
|                    | ( Wall                    |            |


Combined Fuel Tax Distribution Report








Combined Fuel Tax Distribution Report



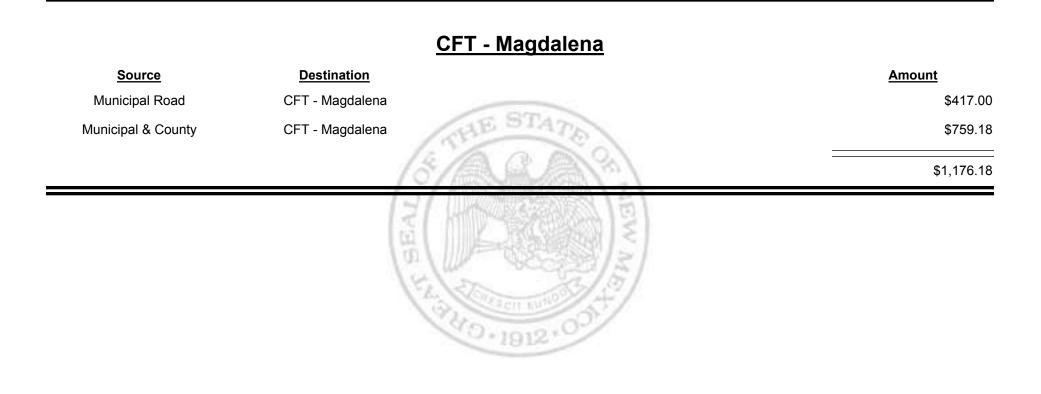


Combined Fuel Tax Distribution Report






Combined Fuel Tax Distribution Report



Combined Fuel Tax Distribution Report

Revenue Period: Mar-2019



TAXATION

&

UE

MEXICO



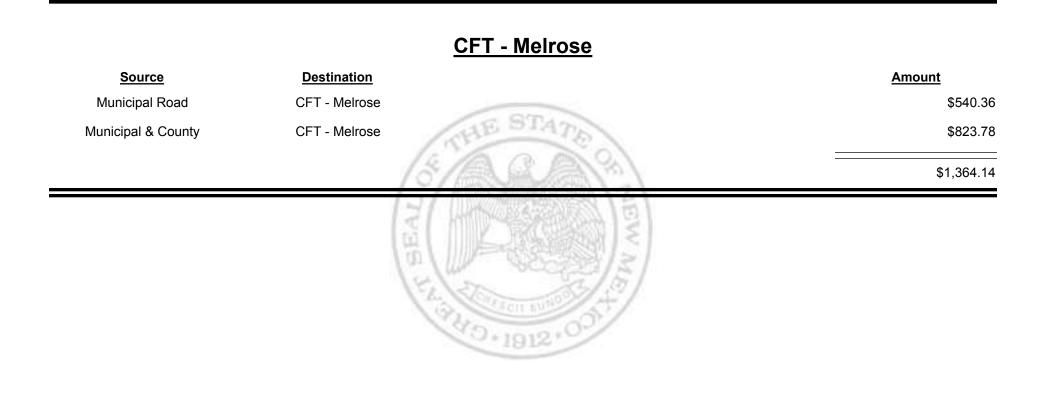
**Combined Fuel Tax Distribution Report** 


Revenue Period: Mar-2019

# Source Destination Anount Municipal & County CFT - McKinley County \$11,234.31 County Road CFT - McKinley County \$20,109.36 331,343.67 \$31,343.67



Combined Fuel Tax Distribution Report



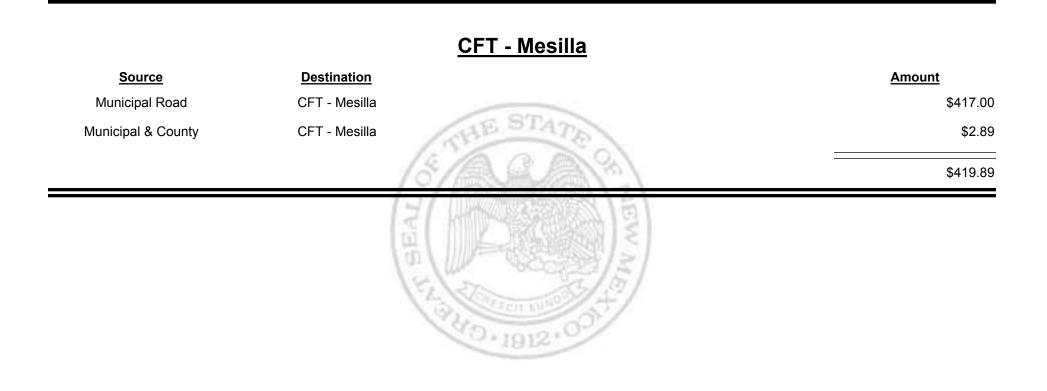


TAXATION

&


UE

MEXICO



Combined Fuel Tax Distribution Report

Revenue Period: Mar-2019



TAXATION

&

UE

MEXICO




Combined Fuel Tax Distribution Report

| <u>Source</u>      | Destination  | Amount     |
|--------------------|--|------------|
| Municipal & County | CFT - Mora County  | \$1,101.47 |
| County Road        | CFT - Mora County  | \$6,012.80 |
| CFT - Mora County  | Finance Authority  | -\$685.17  |
|                    | (5)(())()()()()()()()()()()()()()()()()  | \$6,429.10 |
|                    | HANNA THE REAL PROPERTY OF THE |            |

**Combined Fuel Tax Distribution Report** 

Revenue Period: Mar-2019




& UE MEXICO

TAXATION




Combined Fuel Tax Distribution Report



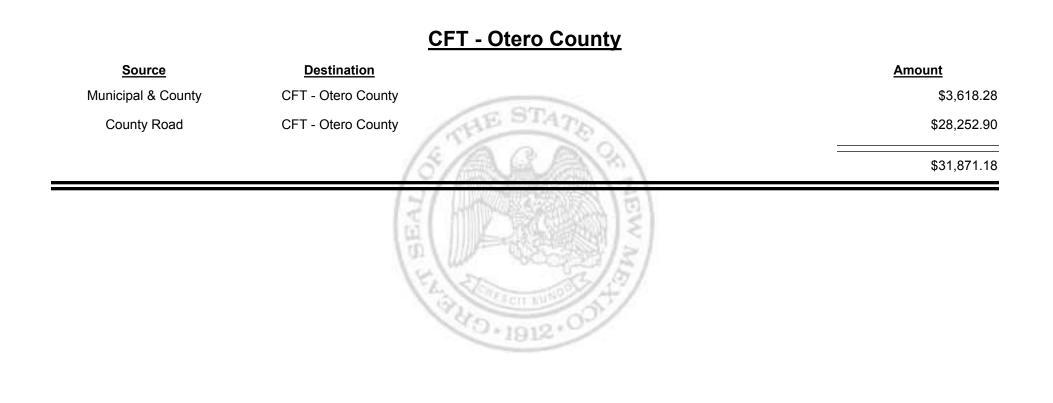


**Combined Fuel Tax Distribution Report** 






**Combined Fuel Tax Distribution Report** 



Combined Fuel Tax Distribution Report

Revenue Period: Mar-2019




& UE MEXICO

TAXATION



**Combined Fuel Tax Distribution Report** 




Combined Fuel Tax Distribution Report

TAXATION

&


UE

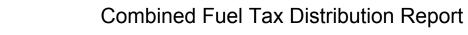
MEXICO





Combined Fuel Tax Distribution Report



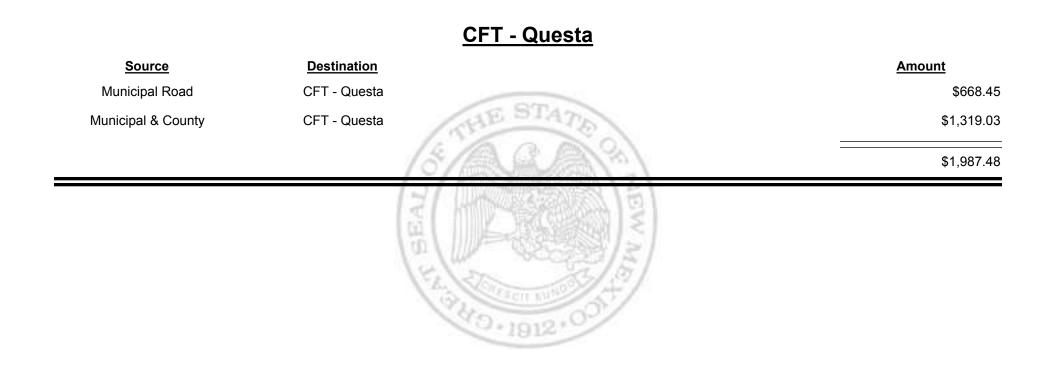


TAXATION

&

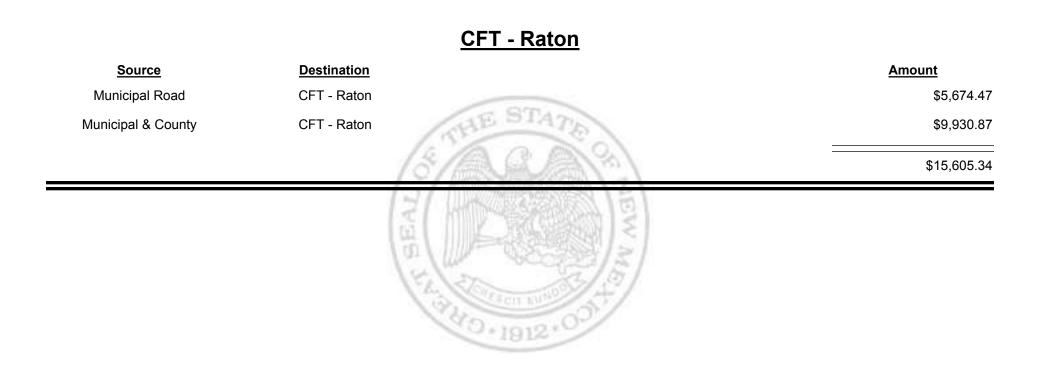
UE

MEXICO



Combined Fuel Tax Distribution Report


Revenue Period: Mar-2019



TAXATION REVENUE




Combined Fuel Tax Distribution Report





Combined Fuel Tax Distribution Report





Combined Fuel Tax Distribution Report

Revenue Period: Mar-2019

### <u> CFT - Rio Arriba County</u>

| <u>Source</u>      | Destination  | Amount      |
|--------------------|--|-------------|
| Municipal & County | CFT - Rio Arriba County                                    | \$2,268.29  |
| County Road        | CFT - Rio Arriba County                                    | \$15,437.32 |
|                    | 15/ALA %   | \$17,705.61 |
|                    | (a) (a) (a) (a) (a) (b) (b) (b) (b) (b) (b) (b) (b) (b) (b |             |

PAD - 1912 - 0



**Combined Fuel Tax Distribution Report** 

Revenue Period: Mar-2019

## SourceDestinationMunicipal RoadCFT - Rio CommunitiesMunicipal & CountyCFT - Rio Communities\$3,426.54




Combined Fuel Tax Distribution Report

| Source             | Destination<br>CFT - Rio                | <u>Amount</u> |
|--------------------|---|---------------|
| Municipal Road     | Rancho-Sandoval&Bernalillo              | \$20,579.     |
| Municipal & County | CFT - Rio<br>Rancho-Sandoval&Bernalillo | \$28,512.     |
|                    |   | \$49,092.     |
|                    | (a) (m - 9883999/2/                     |               |




**Combined Fuel Tax Distribution Report** 






Revenue Period: Mar-2019



TAXATION REVENUE

Combined Fuel Tax Distribution Report

Revenue Period: Mar-2019



NEW MEXICO

UE

&

TAXATION

Combined Fuel Tax Distribution Report


TAXATION

M

&

EXICO

UE





**Combined Fuel Tax Distribution Report** 

Revenue Period: Mar-2019

# Source Destination Amount Municipal Road CFT - Ruidoso Downs \$417.00 Municipal & County CFT - Ruidoso Downs \$428.54 \$845.54


Combined Fuel Tax Distribution Report

TAXATION

&

UE

MEXICO





**Combined Fuel Tax Distribution Report** 

Revenue Period: Mar-2019

## Source Destination Amount Municipal & County \$33,836.55 \$28,471.23 County Road CFT - San Juan County \$28,471.23 Source \$62,307.78



Combined Fuel Tax Distribution Report

Revenue Period: Mar-2019

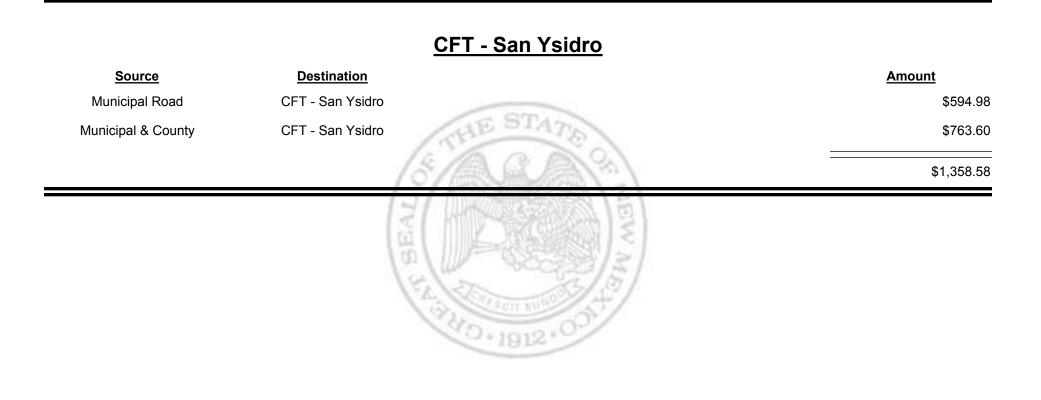
#### **CFT - San Miguel County**

| <u>Source</u>      | Destination                                 | Amount      |
|--------------------|---|-------------|
| Municipal & County | CFT - San Miguel County                     | \$882.87    |
| County Road        | CFT - San Miguel County                     | \$10,331.47 |
|                    | (5/A.A.A.)?)                                | \$11,214.34 |
|                    | E ( h C S S S S S S S S S S S S S S S S S S |             |





Combined Fuel Tax Distribution Report





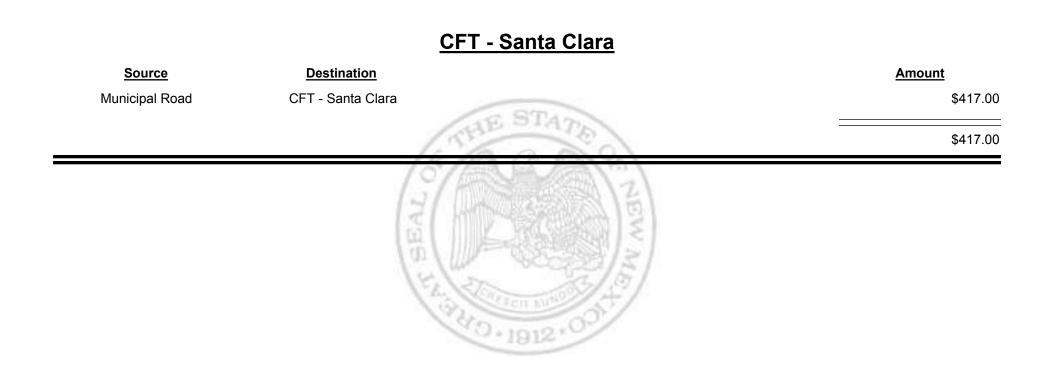
**Combined Fuel Tax Distribution Report** 

Revenue Period: Mar-2019

## Source Destination Amount Municipal & County CFT - Sandoval County \$357.17 County Road CFT - Sandoval County \$37,359.56 837,716.73 \$37,716.73




Combined Fuel Tax Distribution Report






**Combined Fuel Tax Distribution Report** 



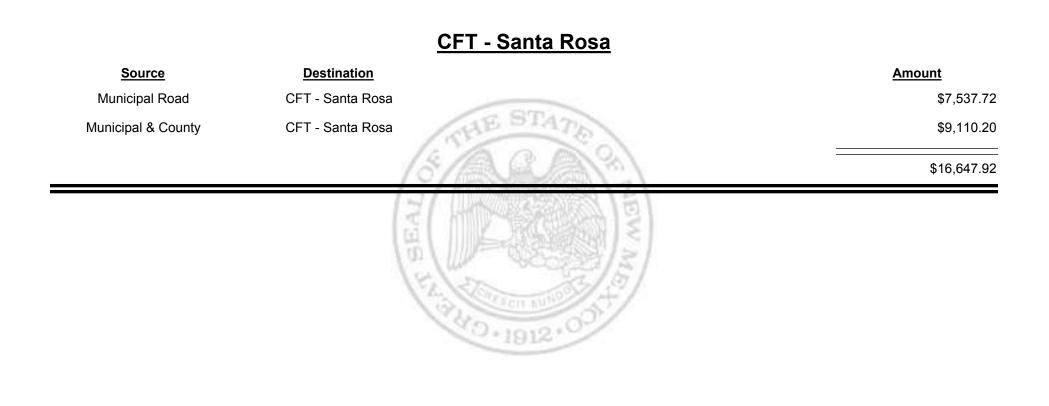


**Combined Fuel Tax Distribution Report** 






Combined Fuel Tax Distribution Report






**Combined Fuel Tax Distribution Report** 






Combined Fuel Tax Distribution Report






**Combined Fuel Tax Distribution Report** 






**Combined Fuel Tax Distribution Report** 






Combined Fuel Tax Distribution Report





Combined Fuel Tax Distribution Report






**Combined Fuel Tax Distribution Report** 



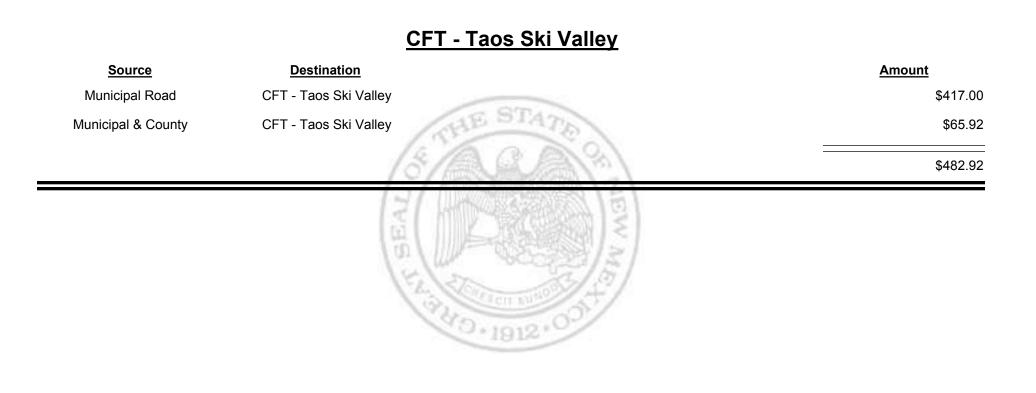


Combined Fuel Tax Distribution Report






**Combined Fuel Tax Distribution Report** 



Combined Fuel Tax Distribution Report

Revenue Period: Mar-2019



&


UE

MEXICO

TAXATION

Combined Fuel Tax Distribution Report

Revenue Period: Mar-2019




& UE MEXICO

TAXATION

Combined Fuel Tax Distribution Report

Revenue Period: Mar-2019



TAXATION REVENUE NEW MEXICO



**Combined Fuel Tax Distribution Report** 

Revenue Period: Mar-2019

## Source Destination Amount Municipal & County CFT - Torrance County \$2,173.86 County Road CFT - Torrance County \$13,526.08 \$15,699.94



Combined Fuel Tax Distribution Report

Revenue Period: Mar-2019


#### **CFT - Truth or Consequences**

| <u>Source</u>      | Destination  | Amount     |
|--------------------|--|------------|
| Municipal Road     | CFT - Truth or Consequences  | \$2,544.62 |
| Municipal & County | CFT - Truth or Consequences  | \$4,211.68 |
|                    | (5/A.A.A.)?)   | \$6,756.30 |
|                    | ( We want to be want t |            |


32 D + 1912 + 0



Combined Fuel Tax Distribution Report




TAXATION REVENUE Combined Fuel Tax Distribution Report





**Combined Fuel Tax Distribution Report** 

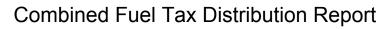




**Combined Fuel Tax Distribution Report** 

Revenue Period: Mar-2019

# Source Destination Amount Municipal & County CFT - Valencia County \$2,330.65 County Road CFT - Valencia County \$16,971.67 Support \$19,311.32




TAXATION

M

&


EXICO

UE



Combined Fuel Tax Distribution Report

Revenue Period: Mar-2019



TAXATION

UE

MEXICO

&



**Combined Fuel Tax Distribution Report** 

Revenue Period: Mar-2019

# Source Destination Anount Municipal Road CFT - Wagon Mound \$88.98 Municipal & County CFT - Wagon Mound \$1,330.02 Source Source \$2,214.00


Combined Fuel Tax Distribution Report

TAXATION

UE


MEXICO

&





Combined Fuel Tax Distribution Report





Combined Fuel Tax Distribution Report

Revenue Period: Mar-2019

Total: \$2,518,503.86

