



Combined Fuel Tax Distribution Report






Combined Fuel Tax Distribution Report






Combined Fuel Tax Distribution Report






Combined Fuel Tax Distribution Report



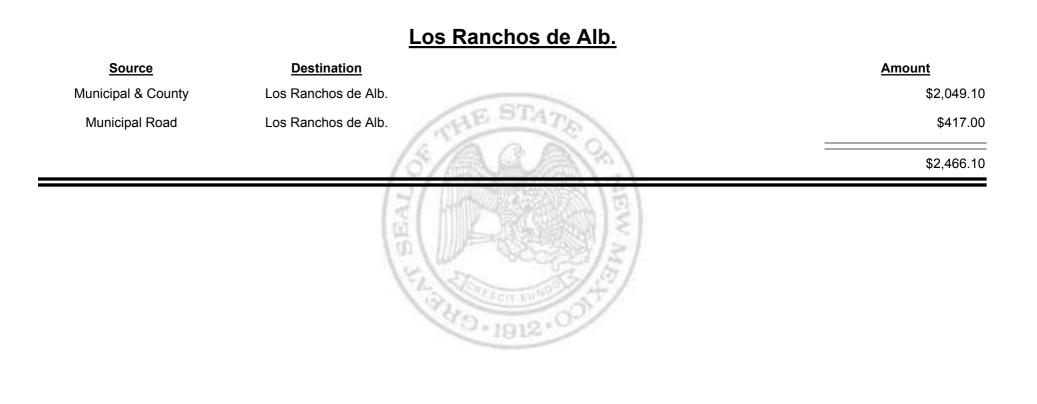


Combined Fuel Tax Distribution Report






Combined Fuel Tax Distribution Report






Combined Fuel Tax Distribution Report






Combined Fuel Tax Distribution Report






Combined Fuel Tax Distribution Report






Combined Fuel Tax Distribution Report






Combined Fuel Tax Distribution Report






Combined Fuel Tax Distribution Report






Combined Fuel Tax Distribution Report






Combined Fuel Tax Distribution Report






Combined Fuel Tax Distribution Report






Combined Fuel Tax Distribution Report



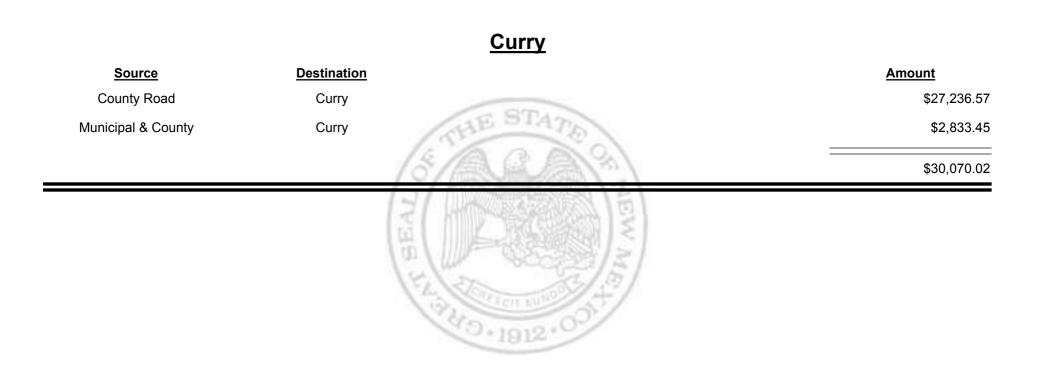


Combined Fuel Tax Distribution Report






Combined Fuel Tax Distribution Report






Combined Fuel Tax Distribution Report



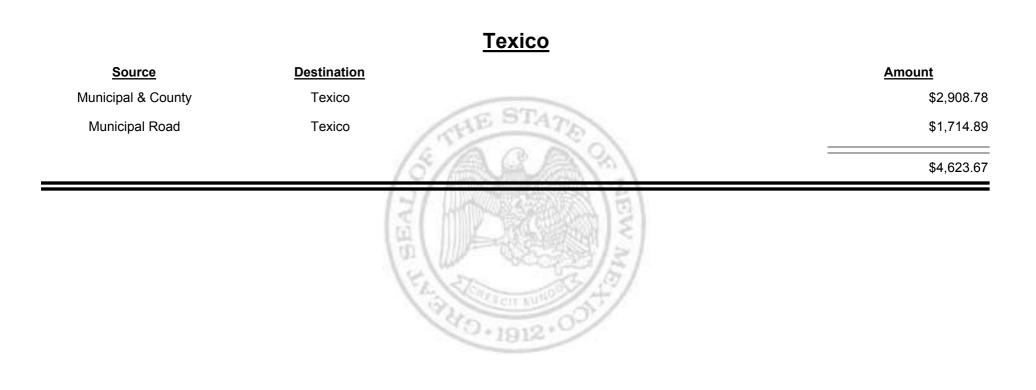


Combined Fuel Tax Distribution Report






Combined Fuel Tax Distribution Report






Combined Fuel Tax Distribution Report






Combined Fuel Tax Distribution Report






Combined Fuel Tax Distribution Report






Combined Fuel Tax Distribution Report






Combined Fuel Tax Distribution Report






Combined Fuel Tax Distribution Report






Combined Fuel Tax Distribution Report






Combined Fuel Tax Distribution Report






Combined Fuel Tax Distribution Report






Combined Fuel Tax Distribution Report



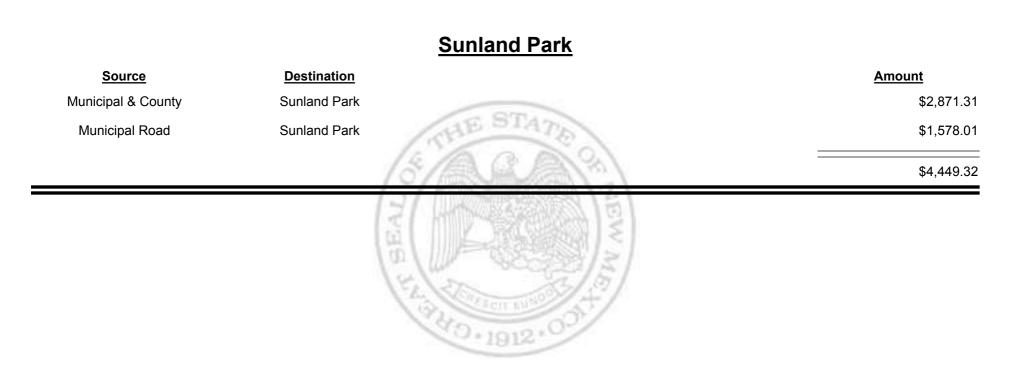


Combined Fuel Tax Distribution Report






Combined Fuel Tax Distribution Report






Combined Fuel Tax Distribution Report






Combined Fuel Tax Distribution Report






Combined Fuel Tax Distribution Report






Combined Fuel Tax Distribution Report






Combined Fuel Tax Distribution Report






Combined Fuel Tax Distribution Report






Combined Fuel Tax Distribution Report






Combined Fuel Tax Distribution Report






Combined Fuel Tax Distribution Report






Combined Fuel Tax Distribution Report






Combined Fuel Tax Distribution Report






Combined Fuel Tax Distribution Report






Combined Fuel Tax Distribution Report






Combined Fuel Tax Distribution Report






Combined Fuel Tax Distribution Report






Combined Fuel Tax Distribution Report






Combined Fuel Tax Distribution Report






Combined Fuel Tax Distribution Report






Combined Fuel Tax Distribution Report






Combined Fuel Tax Distribution Report






Combined Fuel Tax Distribution Report






Combined Fuel Tax Distribution Report






Combined Fuel Tax Distribution Report






Combined Fuel Tax Distribution Report






Combined Fuel Tax Distribution Report






Combined Fuel Tax Distribution Report






Combined Fuel Tax Distribution Report






Combined Fuel Tax Distribution Report






Combined Fuel Tax Distribution Report






Combined Fuel Tax Distribution Report






Combined Fuel Tax Distribution Report






Combined Fuel Tax Distribution Report






Combined Fuel Tax Distribution Report






Combined Fuel Tax Distribution Report






Combined Fuel Tax Distribution Report






Combined Fuel Tax Distribution Report






Combined Fuel Tax Distribution Report






Combined Fuel Tax Distribution Report






Combined Fuel Tax Distribution Report






Combined Fuel Tax Distribution Report






Combined Fuel Tax Distribution Report



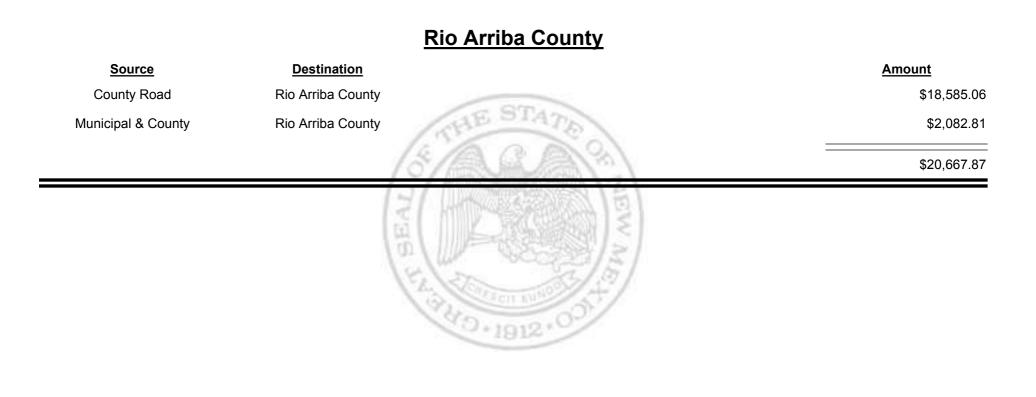


Combined Fuel Tax Distribution Report






Combined Fuel Tax Distribution Report





Combined Fuel Tax Distribution Report






Combined Fuel Tax Distribution Report



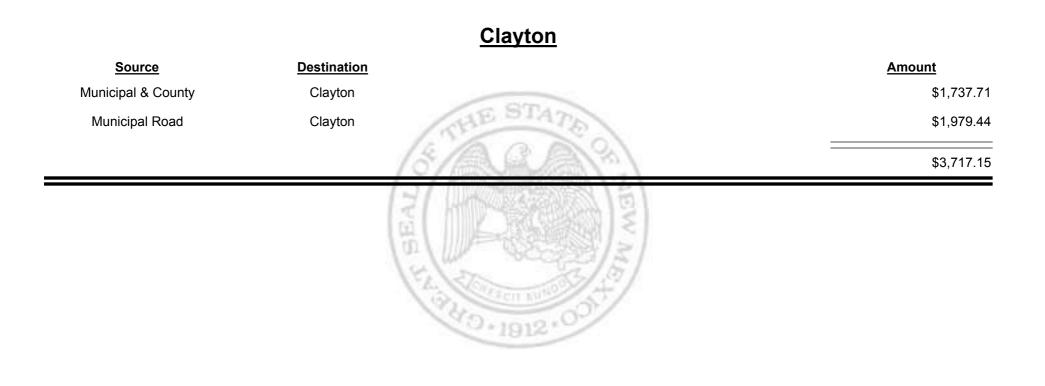


Combined Fuel Tax Distribution Report






Combined Fuel Tax Distribution Report






Combined Fuel Tax Distribution Report






Combined Fuel Tax Distribution Report






Combined Fuel Tax Distribution Report






Combined Fuel Tax Distribution Report






Combined Fuel Tax Distribution Report






Combined Fuel Tax Distribution Report






Combined Fuel Tax Distribution Report






Combined Fuel Tax Distribution Report



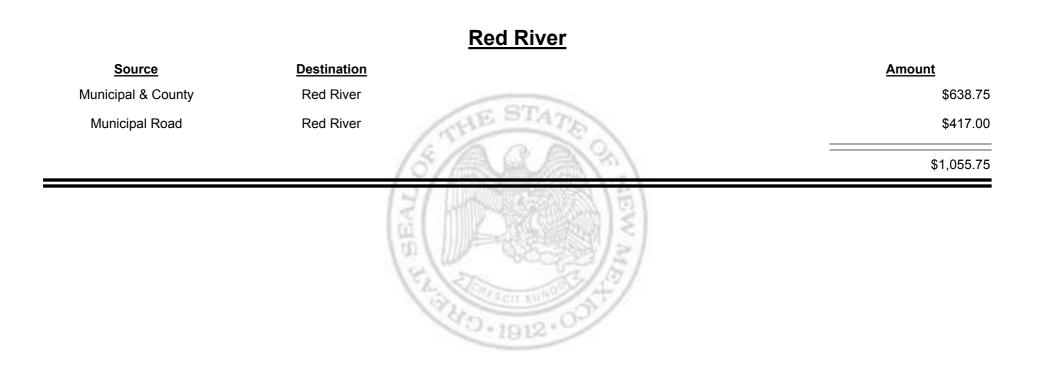


Combined Fuel Tax Distribution Report






Combined Fuel Tax Distribution Report






Combined Fuel Tax Distribution Report






Combined Fuel Tax Distribution Report






Combined Fuel Tax Distribution Report



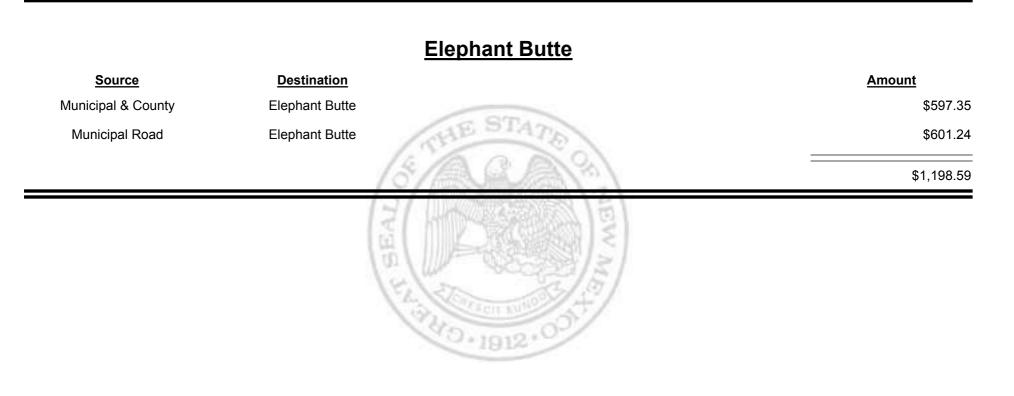


Combined Fuel Tax Distribution Report






Combined Fuel Tax Distribution Report






Combined Fuel Tax Distribution Report






Combined Fuel Tax Distribution Report






Combined Fuel Tax Distribution Report






Combined Fuel Tax Distribution Report






Combined Fuel Tax Distribution Report






Combined Fuel Tax Distribution Report






Combined Fuel Tax Distribution Report






Combined Fuel Tax Distribution Report






Combined Fuel Tax Distribution Report






Combined Fuel Tax Distribution Report






Combined Fuel Tax Distribution Report






Combined Fuel Tax Distribution Report






Combined Fuel Tax Distribution Report






Combined Fuel Tax Distribution Report






Combined Fuel Tax Distribution Report






Combined Fuel Tax Distribution Report






Combined Fuel Tax Distribution Report






Combined Fuel Tax Distribution Report






Combined Fuel Tax Distribution Report



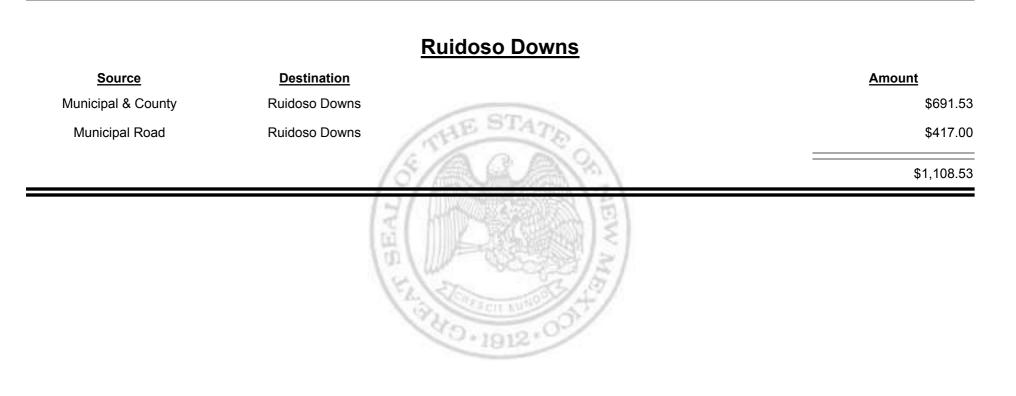


Combined Fuel Tax Distribution Report






Combined Fuel Tax Distribution Report






Combined Fuel Tax Distribution Report






Combined Fuel Tax Distribution Report






Combined Fuel Tax Distribution Report






Combined Fuel Tax Distribution Report






Combined Fuel Tax Distribution Report






Combined Fuel Tax Distribution Report






Combined Fuel Tax Distribution Report






Combined Fuel Tax Distribution Report



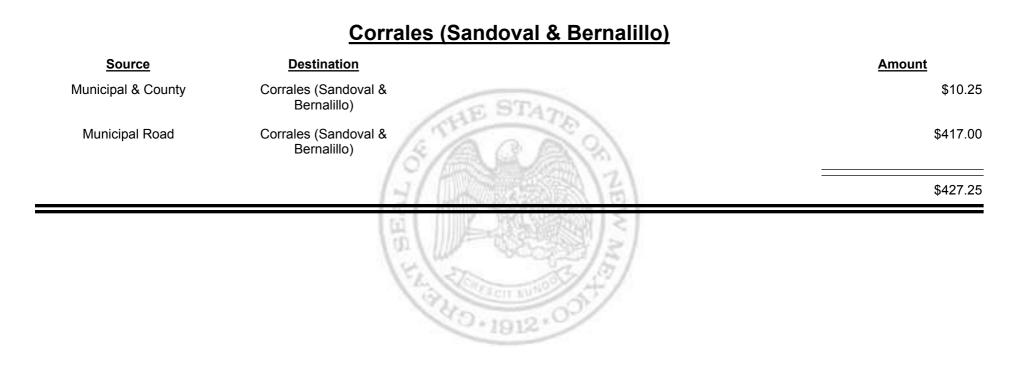


Combined Fuel Tax Distribution Report





Combined Fuel Tax Distribution Report





Combined Fuel Tax Distribution Report

Revenue Period: Feb-2014


<u> Rio Rancho (Sandoval & Bernalillo)</u>

<u>Source</u>	Destination	Amount
Municipal & County	Rio Rancho (Sandoval & Bernalillo)	\$33,779.65
Municipal Road	Rio Rancho (Sandoval & Bernalillo)	\$23,508.98
Rio Rancho (Sandoval & Bernalillo)	Finance Authority	-\$19,007.71
	(日 (日)	\$38,280.92
	18	

1912




Combined Fuel Tax Distribution Report






Combined Fuel Tax Distribution Report






Combined Fuel Tax Distribution Report






Combined Fuel Tax Distribution Report





Combined Fuel Tax Distribution Report






Combined Fuel Tax Distribution Report

Revenue Period: Feb-2014

Los Alamos City/County Source Destination Amount County Road Los Alamos City/County \$4,952.11 HE ST **Municipal & County** Los Alamos City/County \$18,608.77 Los Alamos City/County Municipal Road \$6,283.98 \$29,844.86 40.1912·




Combined Fuel Tax Distribution Report






Combined Fuel Tax Distribution Report





Combined Fuel Tax Distribution Report





Combined Fuel Tax Distribution Report

		<u>D</u>
<u>Source</u>	Destination	Amount
Payments - FID	Cash	-\$5,335.15
Cash	Payments - FID	\$60,837.29
General Fund - FID	Payments - FID	\$92,992.35
Refunds - FID	Payments - FID	\$28.00
Payments - FID	General Fund - FID	-\$497,041.63
Payments - FID	Refunds - FID	-\$109,214.26
	12	-\$457,733.40
		5/



Combined Fuel Tax Distribution Report

<u>General Fund - FID</u>			
Source	Destination	Amount	
General Fund - FID	Payments - FID	-\$92,992.35	
Payments - FID	General Fund - FID	\$497,041.63	
Refunds - FID	General Fund - FID	\$142.00	
General Fund - FID	Refunds - FID	-\$1,022.00	
		\$403,169.28	
	11 1 1 1 1 1 1 1 1 1 1 1 1 1 1 1 1 1 1		



Combined Fuel Tax Distribution Report

<u>Refunds - FID</u>				
Source	Destination	Amount		
Refunds - FID	Payments - FID	-\$28.00		
Refunds - FID	General Fund - FID	-\$142.00		
Payments - FID	Refunds - FID	\$109,214.26		
General Fund - FID	Refunds - FID	\$1,022.00		
		\$110,066.26		
		1 0 0 0 0 0 0 0 0 0 0 0 0 0 0 0 0 0 0 0		



Combined Fuel Tax Distribution Report


Revenue Period: Feb-2014

		Payments - FTA
<u>Source</u>	Destination	Amount
Payments - FTA	Cash	\$0.00
Cash	Payments - FTA	\$13,405.62
Foreign Jurisdictions - FTA	Payments - FTA	\$22.22
General Fund - FTA	Payments - FTA	\$620.76
Local Government Road (SF) - FTA	Payments - FTA	\$1,939.44
State Road (SF) - FTA	Payments - FTA	\$15,658.61
Payments - FTA	Foreign Jurisdictions - FTA	-\$27,481.23
Payments - FTA	General Fund - FTA	-\$2,486.51
Payments - FTA	Local Government Road (SF) - FTA	-\$240.37
Payments - FTA	State Road (SF) - FTA	-\$4,780.57
		-\$3,342.03

Devenente




Combined Fuel Tax Distribution Report






Combined Fuel Tax Distribution Report






Combined Fuel Tax Distribution Report





Combined Fuel Tax Distribution Report





Combined Fuel Tax Distribution Report

Revenue Period: Feb-2014

Payments - FTJ			
Source	Destination	Amount	
Cash	Payments - FTJ	\$187.64	
Local Government Road (SF) - FTJ	Payments - FTJ	\$33.50	
State Road (SF) - FTJ	Payments - FTJ	\$318.31	
Payments - FTJ	Local Government Road (SF) - FTJ	-\$13.35	
Payments - FTJ	State Road (SF) - FTJ	-\$126.88	
	15	\$399.22	

0.1912.0




Combined Fuel Tax Distribution Report





Combined Fuel Tax Distribution Report





Combined Fuel Tax Distribution Report

