
TAXATION REVENUE Combined Fuel Tax Distribution Report



Combined Fuel Tax Distribution Report


TAXATION

M

&


EXICO

UΕ






Combined Fuel Tax Distribution Report



TAXATION REVENUE **Combined Fuel Tax Distribution Report** 



Combined Fuel Tax Distribution Report


TAXATION

M

&

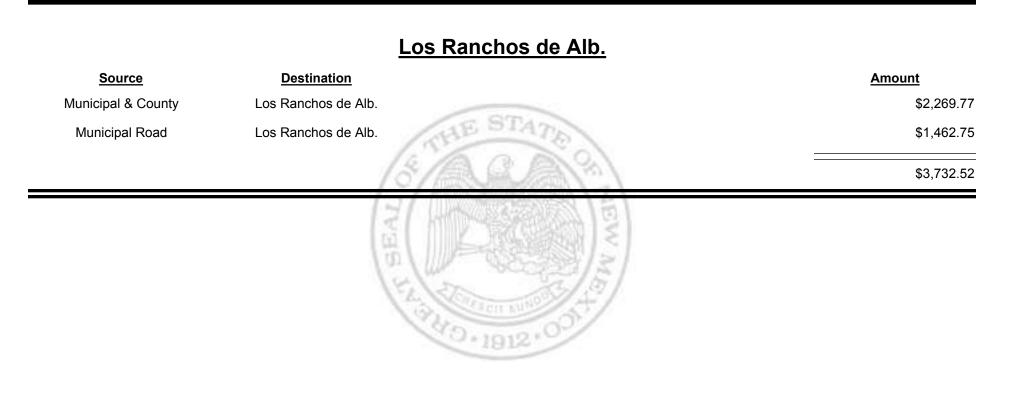
EXICO

UE





Combined Fuel Tax Distribution Report



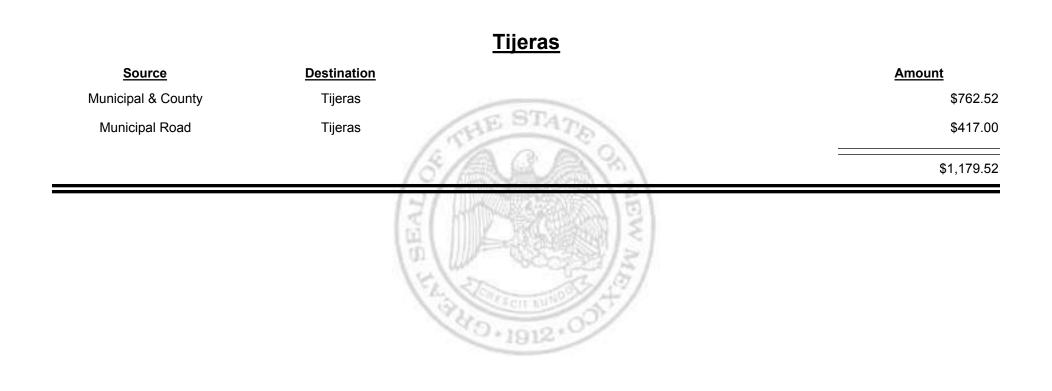
&

TAXATION

UE

MEXICO

Combined Fuel Tax Distribution Report






**Combined Fuel Tax Distribution Report** 

Revenue Period: Jan-2017

# Source Destination Amount Municipal Road Edgewood (Bernalillo) \$417.00 \$417.00 \$417.00

Combined Fuel Tax Distribution Report

Revenue Period: Jan-2017




NEW MEXICO

UE


TAXATION

&

TAXATION REVENUE Combined Fuel Tax Distribution Report




TAXATION REVENUE Combined Fuel Tax Distribution Report



Combined Fuel Tax Distribution Report

Revenue Period: Jan-2017



**TAXATION** 


VENUE

&


MEXICO

Combined Fuel Tax Distribution Report

TAXATION REVENUE N E W M E X I C O




TAXATION REVENUE **Combined Fuel Tax Distribution Report** 






Combined Fuel Tax Distribution Report






Combined Fuel Tax Distribution Report





Combined Fuel Tax Distribution Report



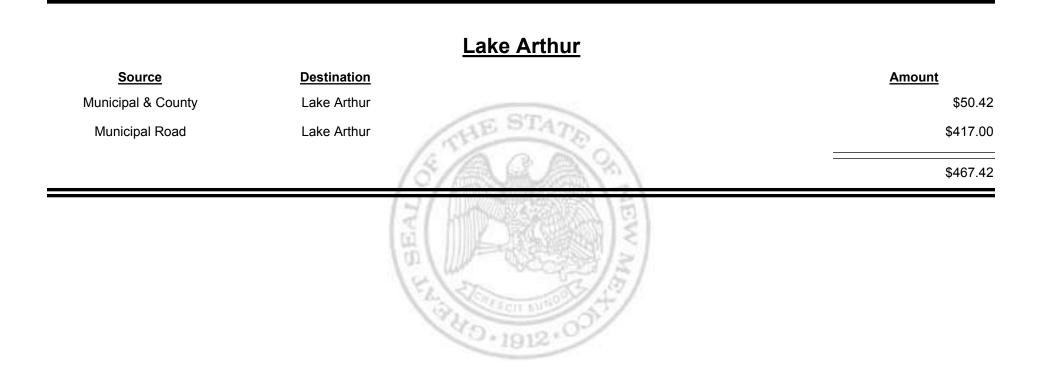
Combined Fuel Tax Distribution Report

TAXATION

&


UE

MEXICO






Combined Fuel Tax Distribution Report





Combined Fuel Tax Distribution Report




Combined Fuel Tax Distribution Report

**TAXATION** 

ENUE


&

MEXICO




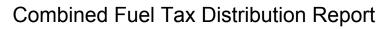


Combined Fuel Tax Distribution Report



TAXATION REVENUE Combined Fuel Tax Distribution Report






TAXATION

M

&


EXICO

UE






Combined Fuel Tax Distribution Report



TAXATION REVENUE Combined Fuel Tax Distribution Report




Combined Fuel Tax Distribution Report

TAXATION

UE


MEXICO

&






Combined Fuel Tax Distribution Report






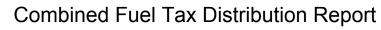
Combined Fuel Tax Distribution Report






Combined Fuel Tax Distribution Report






Revenue Period: Jan-2017




TAXATION REVENUE

Combined Fuel Tax Distribution Report






TAXATION REVENUE Combined Fuel Tax Distribution Report




TAXATION &

Combined Fuel Tax Distribution Report




TAXATION REVENUE Combined Fuel Tax Distribution Report





Combined Fuel Tax Distribution Report



Combined Fuel Tax Distribution Report


TAXATION

M

&

EXICO

UΕ




Combined Fuel Tax Distribution Report

**TAXATION** 

/ENUE


&

MEXICO



TAXATION &

Combined Fuel Tax Distribution Report




Combined Fuel Tax Distribution Report

**TAXATION** 

UE


MEXICO

&






**Combined Fuel Tax Distribution Report** 



Combined Fuel Tax Distribution Report






Combined Fuel Tax Distribution Report

TAXATION


&

UE

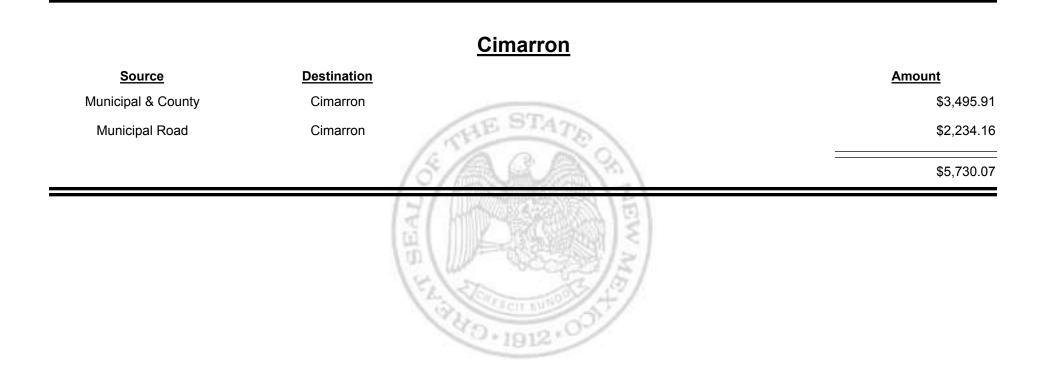
MEXICO



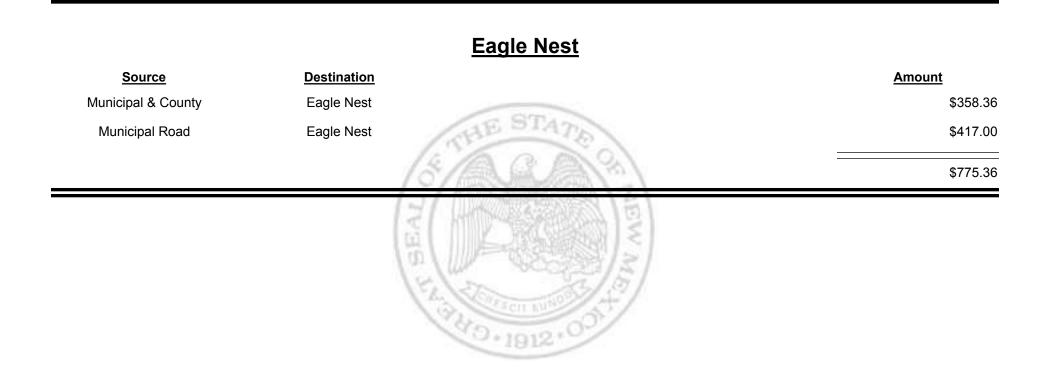
TAXATION REVENUE Combined Fuel Tax Distribution Report



TAXATION REVENUE Combined Fuel Tax Distribution Report




Combined Fuel Tax Distribution Report





Combined Fuel Tax Distribution Report

Jan-2017 Revenue Period:




& UE MEXICO

TAXATION



Combined Fuel Tax Distribution Report




Combined Fuel Tax Distribution Report

TAXATION

&

UE

MEXICO



Combined Fuel Tax Distribution Report


TAXATION

M

&

EXICO

UE




Combined Fuel Tax Distribution Report

TAXATION

UE

MEXICO

&




Combined Fuel Tax Distribution Report

TAXATION

UE


MEXICO

&






Combined Fuel Tax Distribution Report




TAXATION REVENUE Combined Fuel Tax Distribution Report



Combined Fuel Tax Distribution Report

Revenue Period: Jan-2017



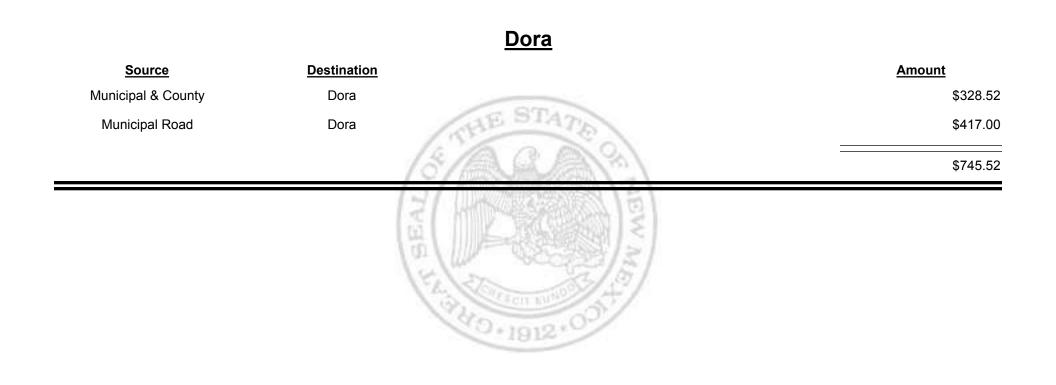
TAXATION

&

UE


MEXICO

Combined Fuel Tax Distribution Report



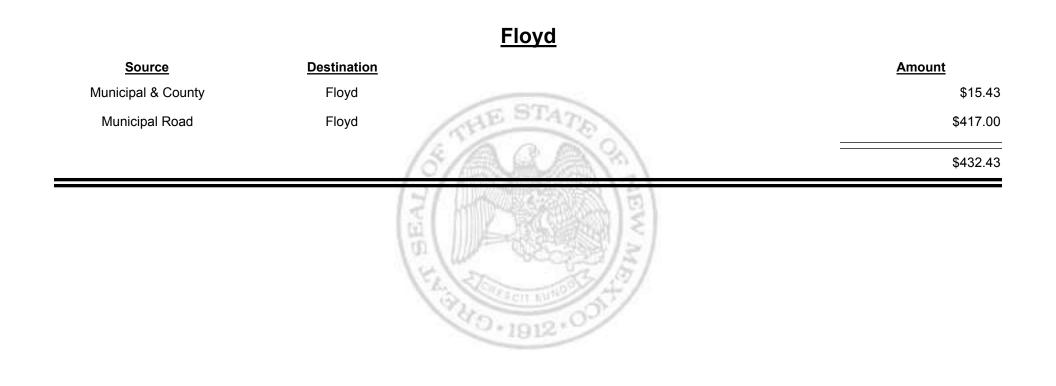


TAXATION REVENUE Combined Fuel Tax Distribution Report






Combined Fuel Tax Distribution Report





**Combined Fuel Tax Distribution Report** 






TAXATION

M

&


EXICO

UE






Combined Fuel Tax Distribution Report





Combined Fuel Tax Distribution Report




Combined Fuel Tax Distribution Report

TAXATION


&

UE


MEXICO




TAXATION REVENUE **Combined Fuel Tax Distribution Report** 



TAXATION REVENUE Combined Fuel Tax Distribution Report




TAXATION REVENUE Combined Fuel Tax Distribution Report






Combined Fuel Tax Distribution Report




TAXATION REVENUE Combined Fuel Tax Distribution Report






Combined Fuel Tax Distribution Report






Combined Fuel Tax Distribution Report




TAXATION & REVENUE Combined Fuel Tax Distribution Report




TAXATION &

Combined Fuel Tax Distribution Report




TAXATION REVENUE Combined Fuel Tax Distribution Report






**Combined Fuel Tax Distribution Report** 




TAXATION &

Combined Fuel Tax Distribution Report






Combined Fuel Tax Distribution Report




TAXATION & REVENUE Combined Fuel Tax Distribution Report




TAXATION &

Combined Fuel Tax Distribution Report






**Combined Fuel Tax Distribution Report** 



Combined Fuel Tax Distribution Report

Revenue Period: Jan-2017



TAXATION REVENUE




**Combined Fuel Tax Distribution Report** 

Revenue Period: Jan-2017

# SourceDestinationMunicipal & CountyEspanola (Rio Arriba & Santa Fe)\$18,775.07Municipal RoadEspanola (Rio Arriba & Santa Fe)\$12,478.92Santa Fe)\$31,253.99

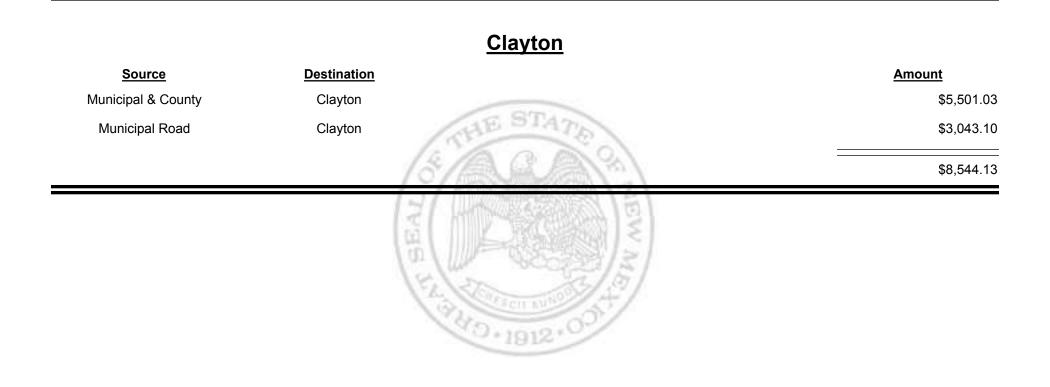


**Combined Fuel Tax Distribution Report** 




TAXATION &

Combined Fuel Tax Distribution Report







Combined Fuel Tax Distribution Report




TAXATION REVENUE Combined Fuel Tax Distribution Report



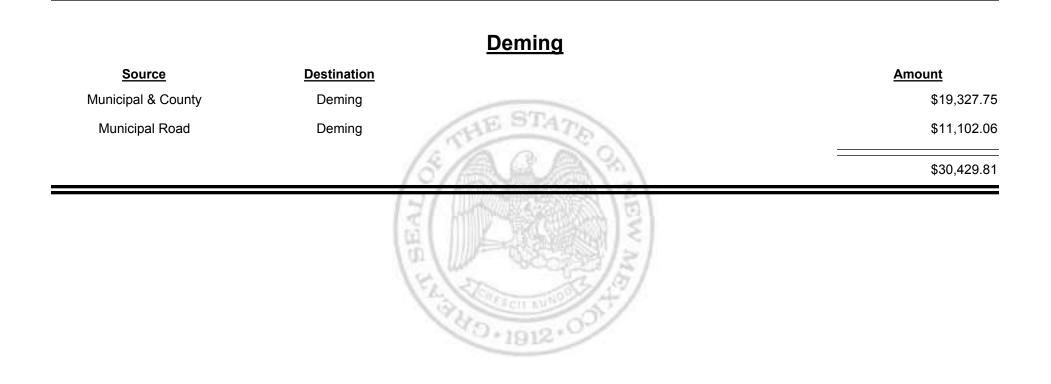
TAXATION REVENUE Combined Fuel Tax Distribution Report




TAXATION REVENUE Combined Fuel Tax Distribution Report



TAXATION REVENUE Combined Fuel Tax Distribution Report




TAXATION REVENUE Combined Fuel Tax Distribution Report





Combined Fuel Tax Distribution Report



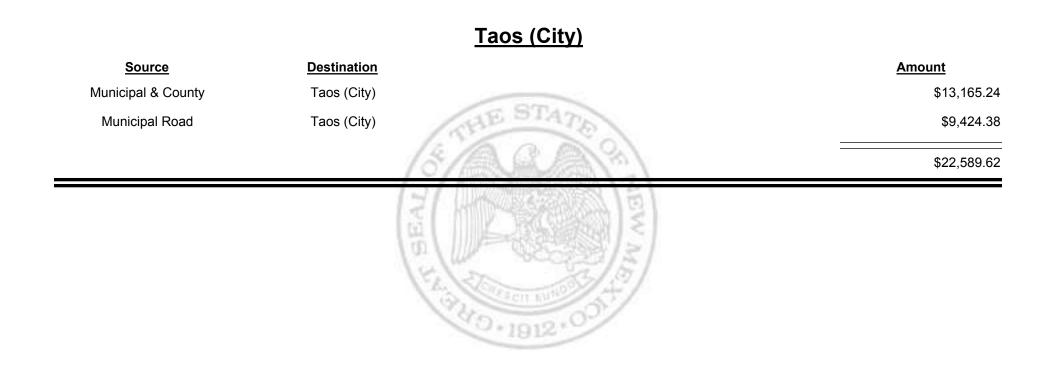


TAXATION


&

UE

MEXICO

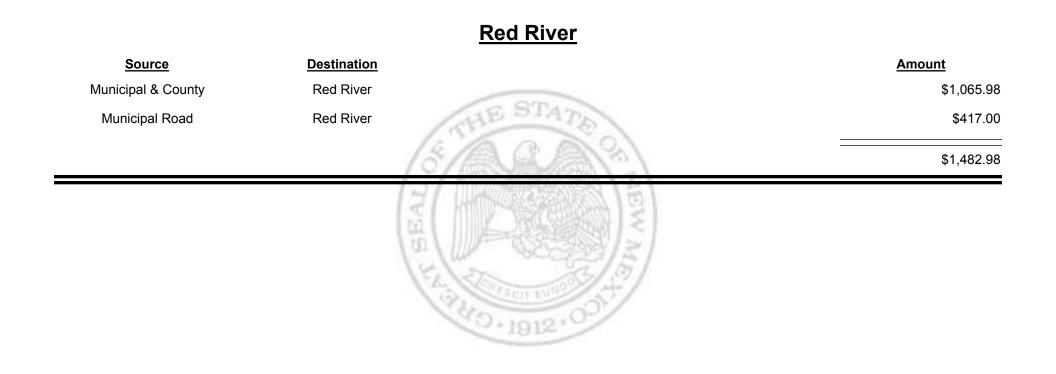


TAXATION REVENUE Combined Fuel Tax Distribution Report






Combined Fuel Tax Distribution Report

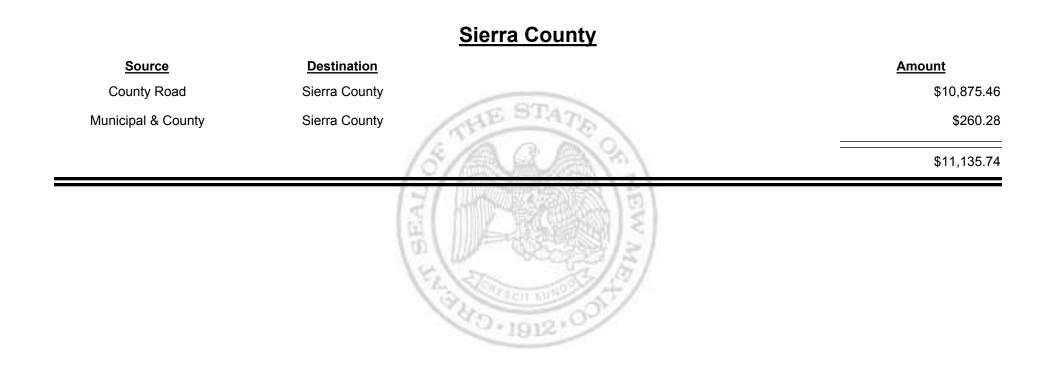


TAXATION REVENUE **Combined Fuel Tax Distribution Report** 





Combined Fuel Tax Distribution Report






Combined Fuel Tax Distribution Report

Revenue Period: Jan-2017

# Source Destination Municipal & County Truth or Consequences \$3,272.87 Municipal Road Truth or Consequences \$1,854.42 Source \$5,127.29



Combined Fuel Tax Distribution Report



Combined Fuel Tax Distribution Report

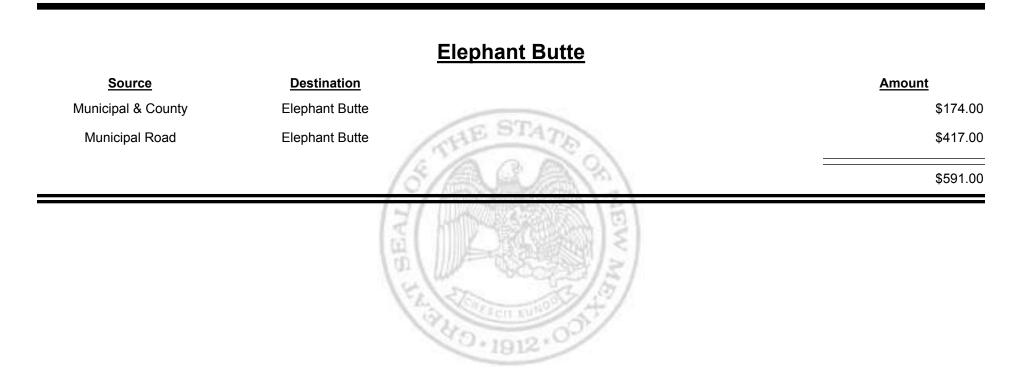
TAXATION

M

&


EXICO

UE





Combined Fuel Tax Distribution Report




Combined Fuel Tax Distribution Report

TAXATION

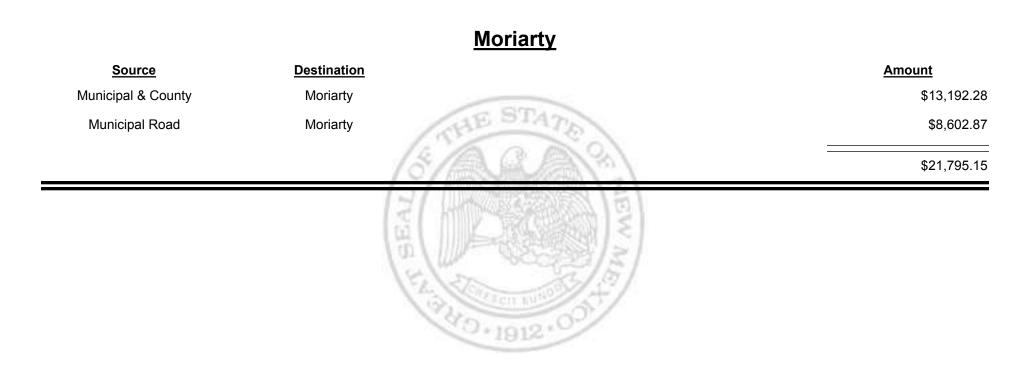
&

UE

MEXICO



Combined Fuel Tax Distribution Report






Combined Fuel Tax Distribution Report

TAXATION


&

UE

MEXICO



TAXATION REVENUE Combined Fuel Tax Distribution Report




TAXATION REVENUE Combined Fuel Tax Distribution Report



Combined Fuel Tax Distribution Report

Revenue Period: Jan-2017



NEW MEXICO

TAXATION

&

Combined Fuel Tax Distribution Report


TAXATION

M


&

EXICO

UE




Combined Fuel Tax Distribution Report







Combined Fuel Tax Distribution Report



Combined Fuel Tax Distribution Report


TAXATION

M

&

UΕ

EXICO




Combined Fuel Tax Distribution Report

TAXATION

UE


MEXICO

&





**Combined Fuel Tax Distribution Report** 



Combined Fuel Tax Distribution Report


TAXATION

M

&

EXICO

UΕ




Combined Fuel Tax Distribution Report

**TAXATION** 

VENUE

&

MEXICO



Cor

TAXATION


M

&

JE


EXICO

Combined Fuel Tax Distribution Report






Combined Fuel Tax Distribution Report




TAXATION &

Combined Fuel Tax Distribution Report






Combined Fuel Tax Distribution Report



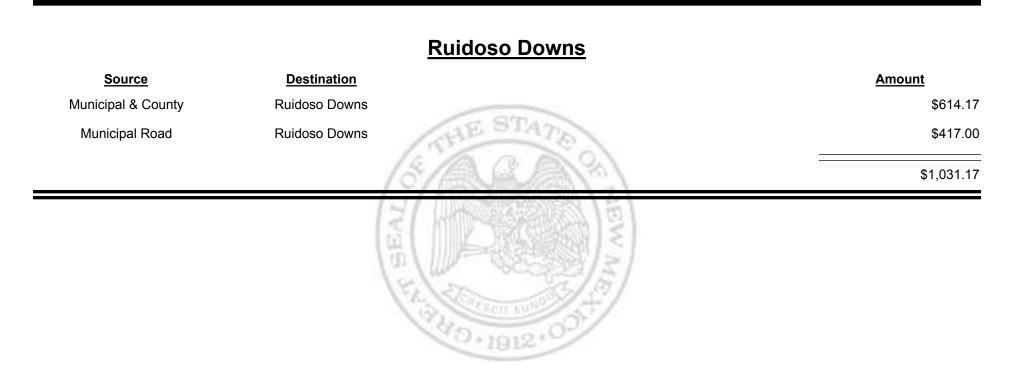
TAXATION &

Combined Fuel Tax Distribution Report





Combined Fuel Tax Distribution Report






Combined Fuel Tax Distribution Report

		<u>De Baca County</u>	
Source	Destination		Amount
County Road	De Baca County		\$12,438.53
Municipal & County	De Baca County	THE STATE	\$40.46
De Baca County	Finance Authority	8/A Q A 8	-\$6,170.85
	(-	ゴイに注意意識(3)	\$6,308.14
	ac	A A A A A A A A A A A A A A A A A A A	




Combined Fuel Tax Distribution Report







**Combined Fuel Tax Distribution Report** 



TAXATION REVENUE Combined Fuel Tax Distribution Report




TAXATION REVENUE **Combined Fuel Tax Distribution Report** 



Combined Fuel Tax Distribution Report

Revenue Period: Jan-2017




NEW MEXICO

TAXATION


&

TAXATION REVENUE Combined Fuel Tax Distribution Report




TAXATION &

Combined Fuel Tax Distribution Report





Combined Fuel Tax Distribution Report



Combined Fuel Tax Distribution Report


TAXATION

M

&

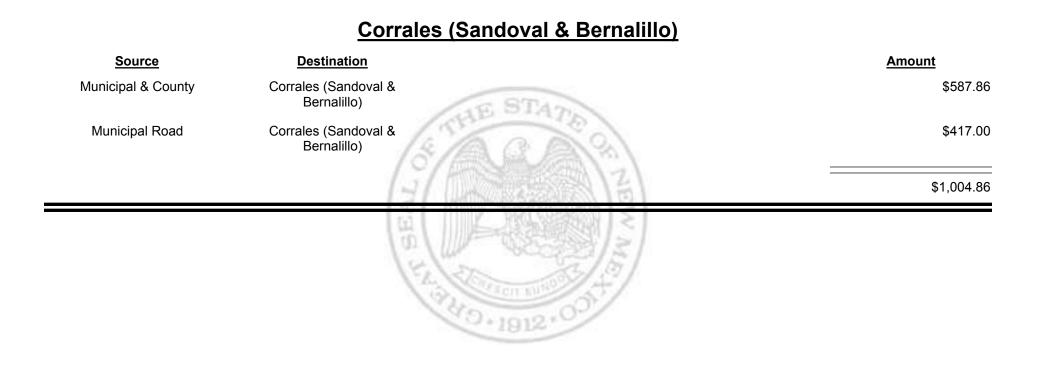
EXICO

UΕ





**Combined Fuel Tax Distribution Report** 





Combined Fuel Tax Distribution Report


Revenue Period: Jan-2017

## Rio Rancho (Sandoval & Bernalillo)


Source	Destination	Amount
Municipal & County	Rio Rancho (Sandoval & Bernalillo)	\$41,071.22
Municipal Road	Rio Rancho (Sandoval & Bernalillo)	\$30,145.19
Rio Rancho (Sandoval & Bernalillo)	Finance Authority	-\$13,554.53
	1 1 1 1 1 1 1 1 1 1 1 1 1 1 1 1 1 1 1	\$57,661.88
	15	




**Combined Fuel Tax Distribution Report** 



TAXATION REVENUE Combined Fuel Tax Distribution Report




Combined Fuel Tax Distribution Report





Combined Fuel Tax Distribution Report

Revenue Period: Jan-2017



TAXATION

&

UE

MEXICO



Combined Fuel Tax Distribution Report

Revenue Period: Jan-2017

## Source Destination Municipal & County Mosquero (Harding & San Miguel) \$8.35 Municipal Road Mosquero (Harding & San Miguel) \$417.00



Combined Fuel Tax Distribution Report


Revenue Period: Jan-2017

## Los Alamos City/County

Source	Destination		Amount
County Road	Los Alamos City/County		\$4,506.80
Municipal & County	Los Alamos City/County	THE STATE	\$19,176.75
Municipal Road	Los Alamos City/County	\$ A G A S	\$6,347.22
	4	/ HUS-REAR SAL	\$30,030.77
	BE	No. 1912.00	



**Combined Fuel Tax Distribution Report** 




Combined Fuel Tax Distribution Report

TAXATION

&


UE

MEXICO





Combined Fuel Tax Distribution Report






Combined Fuel Tax Distribution Report

FID FID	<u>Amount</u> -\$1,657.24 \$753,789.33 \$350,407.51
FID THE STATE	\$753,789.33
FID / S A O A A	\$350 407 51
	\$000,407.01
d - FID	-\$622,066.92
	-\$371,219.51
(5) (m)=	\$109,253.17



Combined Fuel Tax Distribution Report



Combined Fuel Tax Distribution Report


TAXATION

M

&

JE

EXICO





Combined Fuel Tax Distribution Report

Revenue Period: Jan-2017

Source	Destination	Amount
Payments - FTA	Cash	-\$17,164.84
Cash	Payments - FTA	\$117,145.08
Foreign Jurisdictions - FTA	Payments - FTA	\$2,552.07
General Fund - FTA	Payments - FTA	\$1,386.89
Local Government Road (SF) - FTA	Payments - FTA	\$20,386.67
State Road (SF) - FTA	Payments - FTA	\$188,975.73
Payments - FTA	Foreign Jurisdictions - FTA	-\$280,810.36
Payments - FTA	General Fund - FTA	-\$345.88
Payments - FTA	Local Government Road (SF) - FTA	-\$575.82
Payments - FTA	Refunds - FTA	-\$3,230.09
Payments - FTA	State Road (SF) - FTA	-\$8,232.84
		\$20,086.61

## Devenente




Combined Fuel Tax Distribution Report

Revenue Period: Jan-2017

# Source Destination Amount Foreign Jurisdictions - FTA Payments - FTA \$2,55,2.07 Payments - FTA Foreign Jurisdictions - FTA \$280,810.36 278,258.29 \$278,258.29



Combined Fuel Tax Distribution Report






Combined Fuel Tax Distribution Report

Revenue Period: Jan-2017


## Source Destination Local Government Road (SF) - FTA -\$20,386.67 FTA FTA Payments - FTA Local Government Road (SF) - FTA - FTA -S75.82

TAXATION REVENUE Combined Fuel Tax Distribution Report





Combined Fuel Tax Distribution Report






Combined Fuel Tax Distribution Report

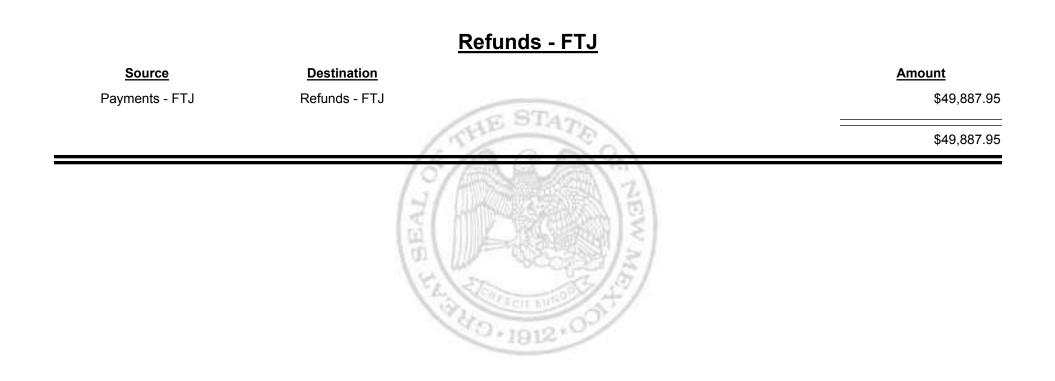
Amount		<b>Destination</b>	<u>Source</u>
-\$30,101.63		Cash	Payments - FTJ
\$2,852.43	THE STATE	Payments - FTJ	Cash
\$0.00	SAC AS	Payments - FTJ	ate Road (SF) - FTJ
-\$271.5		Local Government Road (S - FTJ	Payments - FTJ
-\$49,887.9		Refunds - FTJ	Payments - FTJ
-\$2,580.8	\W_98399/2/	State Road (SF) - FTJ	Payments - FTJ
-\$79,989.58	A DECEMBER AND		



Combined Fuel Tax Distribution Report




TAXATION REVENUE Combined Fuel Tax Distribution Report





Combined Fuel Tax Distribution Report





Combined Fuel Tax Distribution Report

