



Combined Fuel Tax Distribution Report






Combined Fuel Tax Distribution Report






Combined Fuel Tax Distribution Report






Combined Fuel Tax Distribution Report



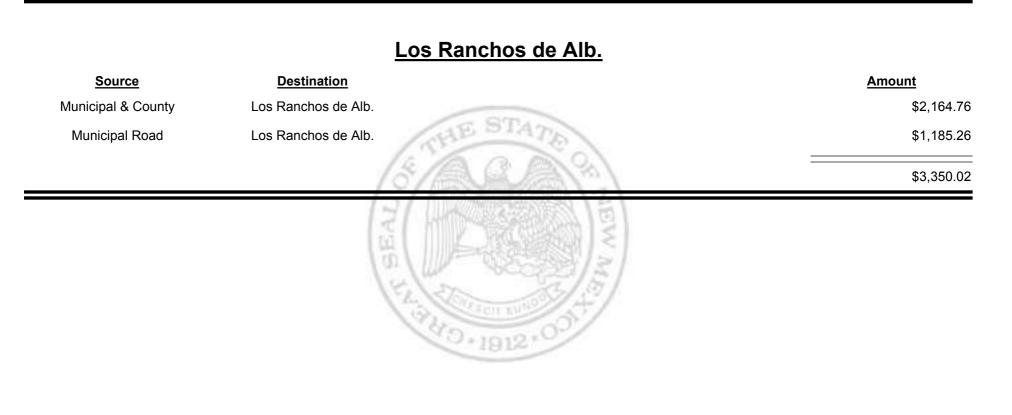


Combined Fuel Tax Distribution Report






Combined Fuel Tax Distribution Report






Combined Fuel Tax Distribution Report






Combined Fuel Tax Distribution Report






Combined Fuel Tax Distribution Report






Combined Fuel Tax Distribution Report






Combined Fuel Tax Distribution Report






Combined Fuel Tax Distribution Report






Combined Fuel Tax Distribution Report






Combined Fuel Tax Distribution Report






Combined Fuel Tax Distribution Report






Combined Fuel Tax Distribution Report






Combined Fuel Tax Distribution Report






Combined Fuel Tax Distribution Report






Combined Fuel Tax Distribution Report






Combined Fuel Tax Distribution Report






Combined Fuel Tax Distribution Report






Combined Fuel Tax Distribution Report






Combined Fuel Tax Distribution Report






Combined Fuel Tax Distribution Report






Combined Fuel Tax Distribution Report






Combined Fuel Tax Distribution Report






Combined Fuel Tax Distribution Report






Combined Fuel Tax Distribution Report






Combined Fuel Tax Distribution Report






Combined Fuel Tax Distribution Report






Combined Fuel Tax Distribution Report






Combined Fuel Tax Distribution Report






Combined Fuel Tax Distribution Report






Combined Fuel Tax Distribution Report






Combined Fuel Tax Distribution Report






Combined Fuel Tax Distribution Report






Combined Fuel Tax Distribution Report






Combined Fuel Tax Distribution Report






Combined Fuel Tax Distribution Report






Combined Fuel Tax Distribution Report






Combined Fuel Tax Distribution Report






Combined Fuel Tax Distribution Report






Combined Fuel Tax Distribution Report






Combined Fuel Tax Distribution Report






Combined Fuel Tax Distribution Report






Combined Fuel Tax Distribution Report






Combined Fuel Tax Distribution Report






Combined Fuel Tax Distribution Report






Combined Fuel Tax Distribution Report






Combined Fuel Tax Distribution Report






Combined Fuel Tax Distribution Report






Combined Fuel Tax Distribution Report






Combined Fuel Tax Distribution Report






Combined Fuel Tax Distribution Report






Combined Fuel Tax Distribution Report






Combined Fuel Tax Distribution Report






Combined Fuel Tax Distribution Report






Combined Fuel Tax Distribution Report






Combined Fuel Tax Distribution Report






Combined Fuel Tax Distribution Report






Combined Fuel Tax Distribution Report



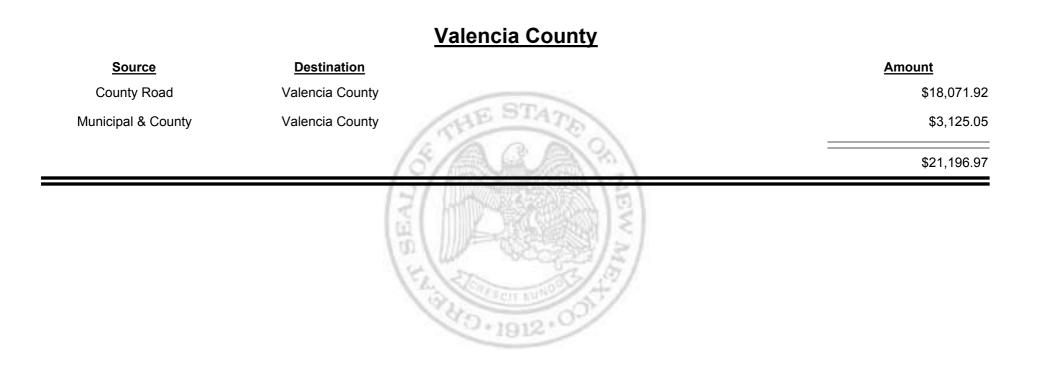


Combined Fuel Tax Distribution Report






Combined Fuel Tax Distribution Report






Combined Fuel Tax Distribution Report






Combined Fuel Tax Distribution Report






Combined Fuel Tax Distribution Report






Combined Fuel Tax Distribution Report






Combined Fuel Tax Distribution Report






Combined Fuel Tax Distribution Report






Combined Fuel Tax Distribution Report






Combined Fuel Tax Distribution Report






Combined Fuel Tax Distribution Report






Combined Fuel Tax Distribution Report






Combined Fuel Tax Distribution Report






Combined Fuel Tax Distribution Report






Combined Fuel Tax Distribution Report



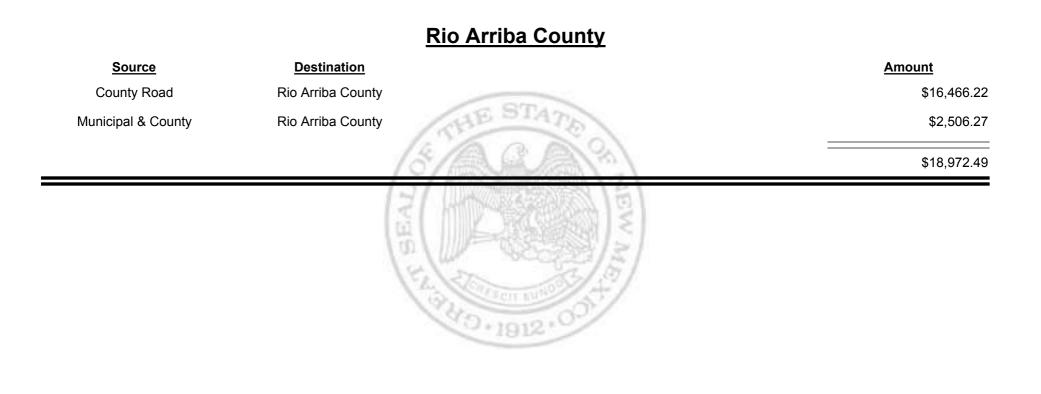


Combined Fuel Tax Distribution Report






Combined Fuel Tax Distribution Report





Combined Fuel Tax Distribution Report






Combined Fuel Tax Distribution Report

Revenue Period: Jan-2016

Source Destination Amount Municipal & County Espanola (Rio Arriba & Santa Fe) \$16,974.01 Municipal Road Espanola (Rio Arriba & Santa Fe) \$11,316.62 Severe \$28,290.63

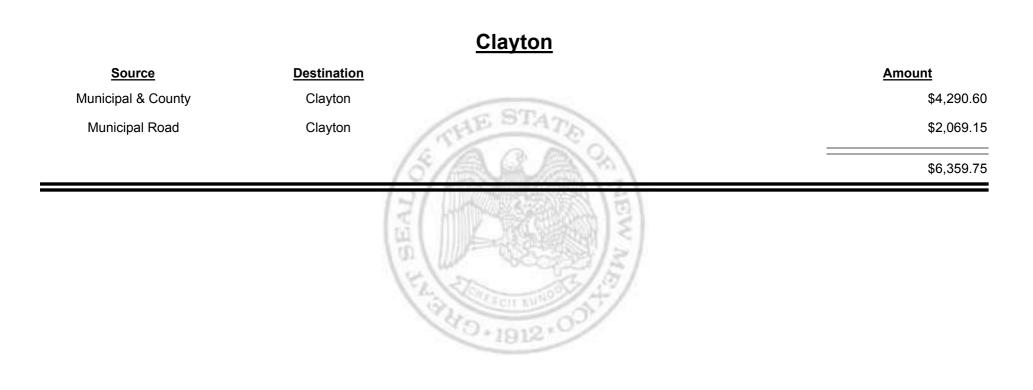


Combined Fuel Tax Distribution Report






Combined Fuel Tax Distribution Report






Combined Fuel Tax Distribution Report






Combined Fuel Tax Distribution Report






Combined Fuel Tax Distribution Report






Combined Fuel Tax Distribution Report






Combined Fuel Tax Distribution Report






Combined Fuel Tax Distribution Report






Combined Fuel Tax Distribution Report






Combined Fuel Tax Distribution Report



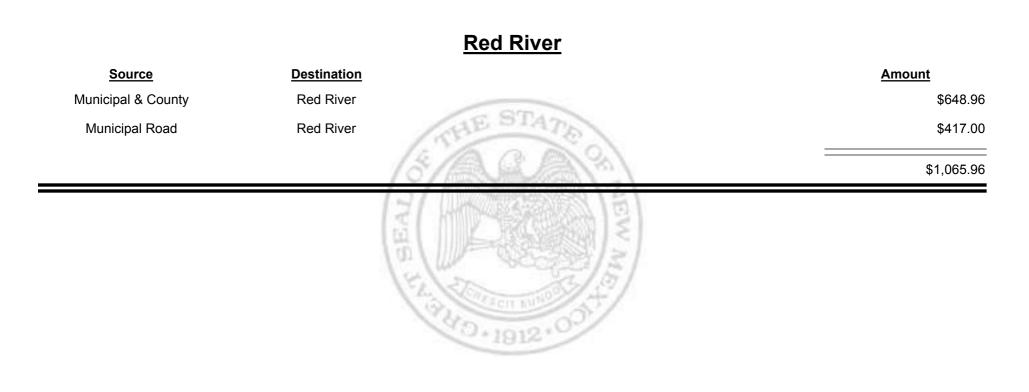


Combined Fuel Tax Distribution Report






Combined Fuel Tax Distribution Report






Combined Fuel Tax Distribution Report






Combined Fuel Tax Distribution Report






Combined Fuel Tax Distribution Report



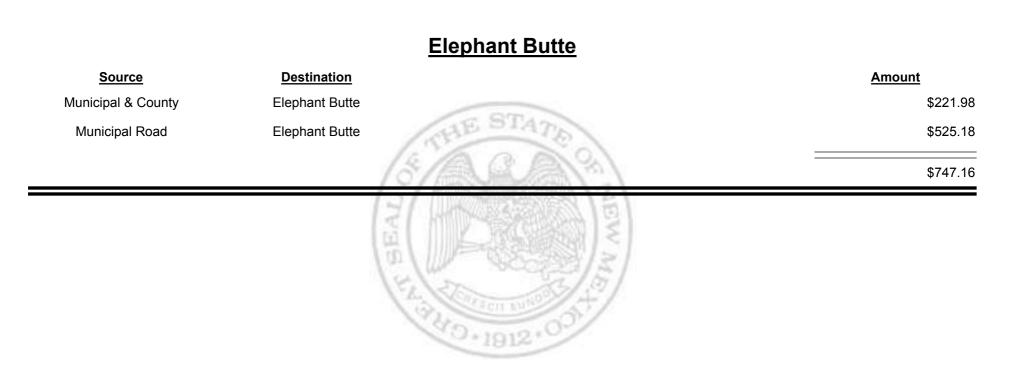


Combined Fuel Tax Distribution Report






Combined Fuel Tax Distribution Report






Combined Fuel Tax Distribution Report






Combined Fuel Tax Distribution Report






Combined Fuel Tax Distribution Report






Combined Fuel Tax Distribution Report






Combined Fuel Tax Distribution Report






Combined Fuel Tax Distribution Report






Combined Fuel Tax Distribution Report






Combined Fuel Tax Distribution Report






Combined Fuel Tax Distribution Report






Combined Fuel Tax Distribution Report






Combined Fuel Tax Distribution Report



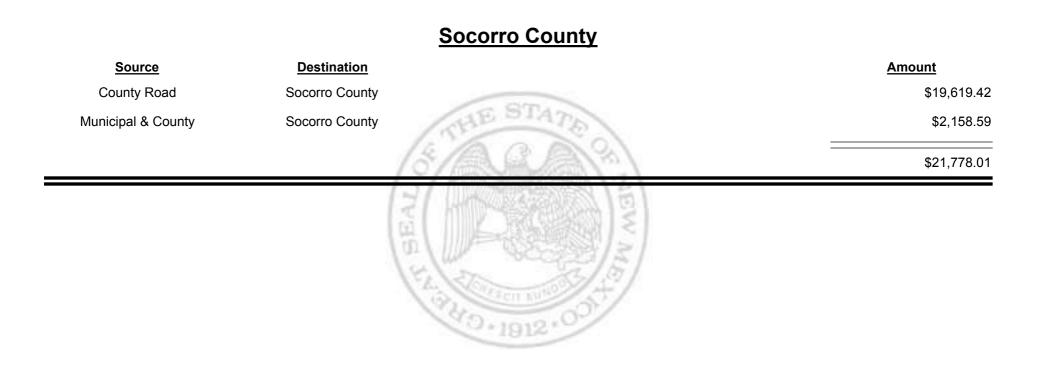


Combined Fuel Tax Distribution Report






Combined Fuel Tax Distribution Report






Combined Fuel Tax Distribution Report






Combined Fuel Tax Distribution Report






Combined Fuel Tax Distribution Report






Combined Fuel Tax Distribution Report






Combined Fuel Tax Distribution Report






Combined Fuel Tax Distribution Report






Combined Fuel Tax Distribution Report






Combined Fuel Tax Distribution Report






Combined Fuel Tax Distribution Report






Combined Fuel Tax Distribution Report






Combined Fuel Tax Distribution Report






Combined Fuel Tax Distribution Report






Combined Fuel Tax Distribution Report






Combined Fuel Tax Distribution Report






Combined Fuel Tax Distribution Report






Combined Fuel Tax Distribution Report



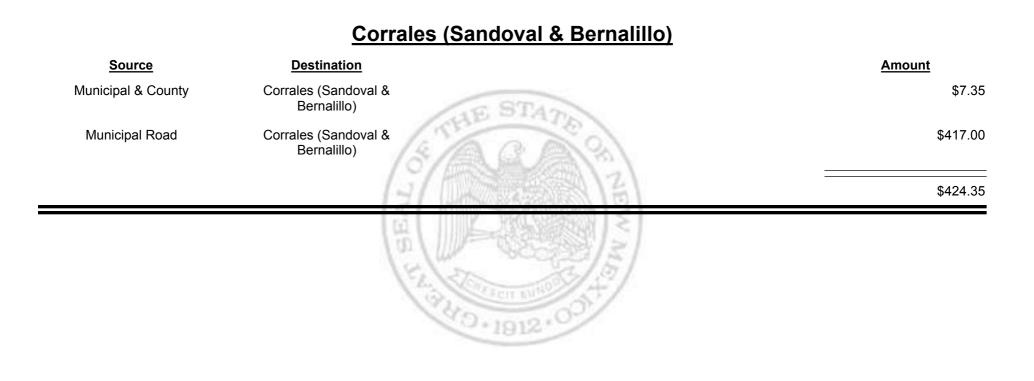


Combined Fuel Tax Distribution Report





Combined Fuel Tax Distribution Report





Combined Fuel Tax Distribution Report

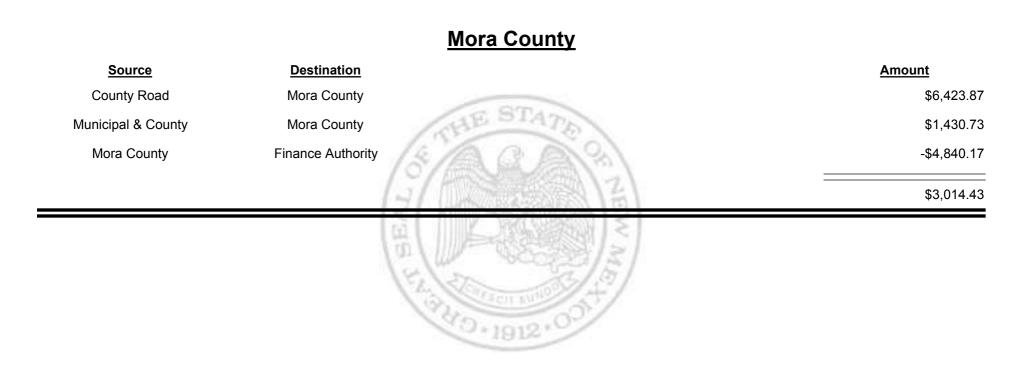
Revenue Period: Jan-2016

Rio Rancho (Sandoval & Bernalillo)

Source	Destination	Amount
Municipal & County	Rio Rancho (Sandoval & Bernalillo)	\$34,724.96
Municipal Road	Rio Rancho (Sandoval & Bernalillo)	\$19,094.16
Rio Rancho (Sandoval & Bernalillo)	Finance Authority	-\$13,307.74
	1 1 1 1 1 1 1	\$40,511.38
	12	




Combined Fuel Tax Distribution Report






Combined Fuel Tax Distribution Report






Combined Fuel Tax Distribution Report





Combined Fuel Tax Distribution Report





Combined Fuel Tax Distribution Report

Revenue Period: Jan-2016

Source Destination Amount Municipal & County Mosquero (Harding & San Miguel) \$32.66 Municipal Road Mosquero (Harding & San Miguel) \$417.00 Source Saturation \$449.66




Combined Fuel Tax Distribution Report

<u>Source</u>	Destination	Amount
County Road	Los Alamos City/County	\$4,934.73
Iunicipal & County	Los Alamos City/County	\$15,368.31
Municipal Road	Los Alamos City/County	\$6,047.15
	(二)(1)(1)(1)(1)(1)(1)(1)(1)(1)(1)(1)(1)(1)	\$26,350.19
	HANNEL PROVIDENCE	




Combined Fuel Tax Distribution Report






Combined Fuel Tax Distribution Report





Combined Fuel Tax Distribution Report






Combined Fuel Tax Distribution Report

Jan-2016 Revenue Period:

<u>Source</u>	Destination	Amount
Payments - FID	Cash	-\$1,664.5
Cash	Payments - FID	\$1,010,514.1
General Fund - FID	Payments - FID	\$85,715.3
Payments - FID	General Fund - FID	-\$726,656.4
Payments - FID	Refunds - FID	-\$162,221.24
	10	\$205,687.24




Combined Fuel Tax Distribution Report





Combined Fuel Tax Distribution Report






Combined Fuel Tax Distribution Report

Source	Destination	Amount
Cash	Payments - FTA	\$85,754.81
Foreign Jurisdictions - FTA	Payments - FTA	\$1,330.36
General Fund - FTA	Payments - FTA	\$3,452.23
Local Government Road (SF) - FTA	Payments - FTA	\$21,679.70
State Road (SF) - FTA	Payments - FTA	\$200,892.74
Payments - FTA	Foreign Jurisdictions - FTA	-\$276,231.22
Payments - FTA	General Fund - FTA	-\$1,536.38
Payments - FTA	Local Government Road (SF) - FTA	-\$491.03
Payments - FTA	Refunds - FTA	-\$1,705.10
Payments - FTA	State Road (SF) - FTA	-\$6,684.96
		\$26,461.15




Combined Fuel Tax Distribution Report






Combined Fuel Tax Distribution Report






Combined Fuel Tax Distribution Report






Combined Fuel Tax Distribution Report





Combined Fuel Tax Distribution Report





Combined Fuel Tax Distribution Report

Source	Destination	Amount
Cash	Payments - FTJ	\$814.31
Local Government Road (SF) - FTJ	Payments - FTJ	\$52.55
State Road (SF) - FTJ	Payments - FTJ	\$499.48
Payments - FTJ	Local Government Road (SF) - FTJ	-\$52.59
Payments - FTJ	Refunds - FTJ	-\$952.42
Payments - FTJ	State Road (SF) - FTJ	-\$499.80
	CALCON ENTRY OF	-\$138.47




Combined Fuel Tax Distribution Report






Combined Fuel Tax Distribution Report





Combined Fuel Tax Distribution Report





Combined Fuel Tax Distribution Report

